

Manuscript version: Author's Accepted Manuscript

The version presented in WRAP is the author's accepted manuscript and may differ from the published version or Version of Record.

Persistent WRAP URL:

http://wrap.warwick.ac.uk/142976

How to cite:

Please refer to published version for the most recent bibliographic citation information. If a published version is known of, the repository item page linked to above, will contain details on accessing it.

Copyright and reuse:

The Warwick Research Archive Portal (WRAP) makes this work by researchers of the University of Warwick available open access under the following conditions.

Copyright © and all moral rights to the version of the paper presented here belong to the individual author(s) and/or other copyright owners. To the extent reasonable and practicable the material made available in WRAP has been checked for eligibility before being made available.

Copies of full items can be used for personal research or study, educational, or not-for-profit purposes without prior permission or charge. Provided that the authors, title and full bibliographic details are credited, a hyperlink and/or URL is given for the original metadata page and the content is not changed in any way.

Publisher's statement:

Please refer to the repository item page, publisher's statement section, for further information.

For more information, please contact the WRAP Team at: wrap@warwick.ac.uk.

Seismological constraints on the solar coronal heating function

D. Y. Kolotkov^{1,2*}, T. J. Duckenfield¹, and V. M. Nakariakov^{1,3}

Centre for Fusion, Space and Astrophysics, Department of Physics, University of Warwick, CV4 7AL, UK

² Institute of Solar-Terrestrial Physics SB RAS, Irkutsk 664033, Russia

³ St. Petersburg Branch, Special Astrophysical Observatory, Russian Academy of Sciences, 196140, St. Petersburg, Russia

Received October 7, 2020/Accepted dd mm yyyy

ABSTRACT

Aims. The hot solar corona exists because of the balance between radiative and conductive cooling and some counteracting heating mechanism which remains one of the major puzzles in solar physics.

Methods. The coronal thermal equilibrium is perturbed by magnetoacoustic waves which are abundantly present in the corona, causing a misbalance between the heating and cooling rates. Due to this misbalance, the wave experiences a back-reaction, either losing or gaining energy from the energy supply that heats the plasma, at the time scales comparable to the wave period.

Results. In particular, the plasma can be subject to wave-induced instability or over-stability, depending on the specific choice of the coronal heating function. In the unstable case, the coronal thermal equilibrium would be violently destroyed, which does not allow for the existence of long-lived plasma structures typical for the corona. Based on this, we constrained the coronal heating function using observations of slow magnetoacoustic waves in various coronal plasma structures.

Key words. Sun: oscillations - Waves - Instabilities - Radiation mechanisms: thermal

1. Introduction

The existence of the one million Kelvin solar corona requires a continuous supply of energy to compensate energy losses by optically thin radiation and field-aligned thermal conduction down to the chromosphere (De Moortel & Browning 2015). Otherwise, i.e. without re-supply of energy by some heating mechanism, due to radiative losses acting alone the corona would cool down on the time scale

$$\tau_{\rm rad} = \frac{\gamma C_{\rm V} T_0}{\mathcal{L}_0(\rho_0, T_0)}.\tag{1}$$

Here, γ is the adiabatic index, C_V is the specific heat capacity see Table 1, and \mathcal{L}_0 is the radiative loss function depending on temperature, T_0 and density, ρ_0 and measured in W kg⁻¹ in this work. Estimations show that for typical coronal conditions the radiative cooling time scale τ_{rad} (1) ranges approximately as 10^3-10^4 s (De Moortel & Hood 2004; Aschwanden & Terradas 2008; Provornikova et al. 2018), that is substantially shorter than the observed lifetime of typical coronal structures. Revealing the nature of such a mechanism for retaining the hot coronal temperature constitutes the long-standing *coronal heating problem*. In this work, we determine empirical constraints on the coronal heating function by the observed behaviour of slow magnetoacoustic waves.

There is abundant evidence of the existence of slow magnetoacoustic waves in the corona (De Moortel 2009; Banerjee et al. 2011; Wang 2011; De Moortel & Nakariakov 2012), which almost always show rapid damping. In particular, rapidly damped slow waves are observed in hot and warm coronal loops (Wang 2011, 2016; Nakariakov et al. 2019), and coronal holes (Banerjee et al. 2011; Banerjee & Krishna Prasad 2016). Thus, thermodynamical properties of those plasma structures, including heating, must lead to the wave behaviour consistent with the observations. Coronal slow waves are sensitive to effects of thermal conduction, optically thin radiation, and compressive viscosity (De Moortel & Hood 2003, 2004; Selwa et al. 2005; Krishna Prasad et al. 2014; Mandal et al. 2016a; Bahari & Shahhosaini 2018). Historically, thermal conduction is invoked as the dominant mechanism for the rapid damping of coronal slow waves (Ofman & Wang 2002; De Moortel & Hood 2003). Yet observations measuring a change in the effective polytropic index with temperature show that in some cases thermal conduction alone is insufficient to describe the damping (Owen et al. 2009; Wang et al. 2015; Krishna Prasad et al. 2018). The measured phase shifts between density and temperature perturbations in a slow wave are different to the phase shift predicted to arise from thermal conduction in Owen et al. (2009). This discrepancy is supported by the apparent lack of the decrease in damping length with temperature, as would be expected for thermal conduction (Krishna Prasad et al. 2019). Combined with different dependencies of the damping time upon wave period, observed in warm coronal loops and cooler plumes (Krishna Prasad et al. 2014) and at different heights (Gupta 2014), this demonstrates the need for accounting for an additional damping mechanism.

For compressive waves, the coronal plasma that appears to be in thermal equilibrium formed by the balance of energy losses and gains, acts as an *active medium*. That is to say, the wave can gain energy from the medium. In other words, the wave is subject to a back-reaction of the modification of the cooling and heating rates by the density and temperature perturbations in the wave, i.e., a wave-induced *heating/cooling misbalance*. This effect can cause enhanced damping or amplification of slow waves (Nakariakov et al. 2000; Carbonell et al. 2006; Kumar et al. 2016; Nakariakov et al. 2017; Perelomova 2018; Claes & Keppens 2019; Kolotkov et al. 2019). Characteristic time scales of the thermal misbalance lead to the wave dispersion (Ibanez

^{*} Corresponding author: D.Kolotkov.1@warwick.ac.uk

S. & Escalona T. 1993; Zavershinskii et al. 2019). The specific behaviour depends on the equilibrium parameters and derivatives of the combined heating/cooling function with respect to density and temperature (in the linear regime). In addition to a slow wave, there exists also a non-propagating entropy mode. This mode causes thermal misbalance and is affected by the backreaction too, leading, in particular, to radiative instability (Field 1965). When physical conditions for such a thermal instability are fulfilled, rapid condensations of the coronal plasma and the phenomenon of coronal rain may occur (Dahlburg & Mariska 1988; Antolin et al. 2010).

The importance of the plasma activity depends on the ratio of the characteristic times of thermal misbalance and wave oscillation periods. This question has so far received only limited attention (cf. the previous works by Kumar et al. 2016; Nakariakov et al. 2017; Kolotkov et al. 2019; Zavershinskii et al. 2019, on thermal misbalance). Here we demonstrate that the characteristic time scales of the thermal misbalance are about typical periods of slow magnetoacoustic waves observed in various coronal plasma structures, such as polar plumes and quiescent and flaring loops. As such, the dynamics of slow waves is proved to be highly sensitive to the discussed thermodynamic activity of the corona, including thermodynamic properties of the enigmatic heating mechanisms. We perform quantitative assessment of the acoustic and thermal instability criteria in a broad range of coronal conditions and for various heating models. We identify heating models in which the plasma is either stable to thermal instability and slow magnetoacoustic over-stability, or the growth rate is relatively low, allowing for the existence of long-lived plasma structures in the corona and causing the rapid damping of slow magnetoacoustic waves, observed in the corona.

2. Governing equations and dispersion relation

In the infinite magnetic field approximation with plasma $\beta \rightarrow 0$, slow magnetoacoustic waves propagate strictly along the field and their dynamics in a heated plasma is governed by the set of one-dimensional equations,

$$\rho \frac{dV_z}{dt} = -\frac{\partial P}{\partial z},\tag{2}$$

$$\frac{\partial \rho}{\partial t} + \frac{\partial}{\partial z} \left(\rho V_z \right) = 0, \tag{3}$$

$$P = \frac{k_{\rm B} T \rho}{m},\tag{4}$$

$$C_{\rm V}\frac{dT}{dt} - \frac{k_{\rm B}T}{m\rho}\frac{d\rho}{dt} = -Q(\rho,T) + \frac{\kappa}{\rho}\frac{\partial^2 T}{\partial z^2},\tag{5}$$

where ρ , T, and P are the density, temperature, and pressure, respectively; V_z is the velocity along the z-axis directed along the magnetic field. Equilibrium parameters and constant quantities are given in Table 1, and d/dt stands for the total derivative. Below, we apply this model to both standing and propagating slow waves in coronal loops. For standing SUMER-type oscillations in hot flaring loops, the stratification scale height is large enough allowing us to neglect gravitational stratification (e.g. Wang et al. 2018; Wang & Ofman 2019). In the quiescent one million Kelvin loops though, the loop height is comparable to the gravitational scale height, but the propagating slow waves damp near the very bottom of the loop (e.g. McEwan & de Moortel 2006) where the effects of stratification are not yet fully developed. We also neglect the effect of viscosity as in terms of regulating the coronal thermal equilibrium, thermal conduction is of greater importance than viscosity (see e.g. De Moortel & Hood 2003), and so

Table 1. Typical parameters of the coronal plasma and slow waves, used for the analysis. The wave periods τ are shown for propagating waves observed in loops (De Moortel 2009) with $\tau \simeq 5 \text{ min}$ and plumes (Banerjee et al. 2011) with $\tau \simeq 15 \text{ min}$, and standing SUMER oscillations (Wang 2011; Nakariakov et al. 2019) with $\tau \simeq 15 \text{ min}$. The constant $k_{\rm B}$ is the Boltzmann constant.

Parameter	Value
Temperature, T_0	0.5–20 MK
Number density, n_0	$10^{8} - 10^{11} \mathrm{cm}^{-3}$
Wave periods, τ	5 min and 15 min
Spitzer conductivity, <i>k</i>	$10^{-11}T_0^{5/2}\mathrm{Wm^{-1}K^{-1}}$
Adiabatic index, γ	5/3
Mean particle mass, m	$0.6 \times 1.67 \times 10^{-27} \mathrm{kg}$
Specific heat capacity, C_V	$(\gamma - 1)^{-1} k_{\rm B} / m { m J} { m K}^{-1} { m kg}^{-1}$

we choose to include thermal conduction with the expectation that viscosity plays less influential role. Also, to keep the application of this seismological approach as simple and generic as possible, the effects of anomalous plasma transport coefficients (e.g. Wang et al. 2015) and plasma flows are not considered in this work.

Terms on the right-hand side of energy equation (5) represent non-adiabatic processes which are some unspecified heating $\mathcal{H}(\rho, T)$ and optically thin radiative cooling $\mathcal{L}(\rho, T)$, combined in the net heat/loss function $Q(\rho, T) = \mathcal{L} - \mathcal{H}$; and the field-aligned thermal conduction with the coefficient κ . In the equilibrium, $Q_0 = 0$ and the plasma temperature is uniform. The assumption of the isothermal equilibrium along the coronal part of the loop is, on one hand, motivated by observations (e.g. Gupta et al. 2015; Mandal et al. 2016b; Nisticò et al. 2017; Gupta et al. 2019), and, on the other hand, consistent with a common approach in theoretical modelling of coronal loop oscillations (e.g. Selwa et al. 2005; Owen et al. 2009; Mandal et al. 2016a; Wang et al. 2018; Wang & Ofman 2019). Hence, in the equilibrium, the second term on the right-hand side of Eq. (5) is zero. Thus, in addition to the perturbation of the mechanical equilibrium provided by the force balance, we consider a perturbation of the thermal equilibrium, i.e., allow both heating and cooling processes to be perturbed by the wave. The latter causes an additional mechanism for the energy exchange between the plasma and the wave, that is the heating/cooling misbalance.

In the linear regime and assuming the harmonic dependence of the wave-perturbed plasma parameters upon time and spatial coordinate in Eqs. (2)–(5), the relation between the cyclic frequency ω and wavenumber k, written in terms of the characteristic time scales of the considered non-adiabatic processes, is

$$\omega^3 + iA(k)\omega^2 - B(k)\omega - iC(k) = 0, \tag{6}$$

with $A = \tau_{\text{cond}}^{-1} + \tau_2^{-1}$, $B = C_s^2 k^2$, $C = (\tau_{\text{cond}}^{-1} + \gamma \tau_1^{-1}) C_s^2 k^2 / \gamma$, where $C_s = \sqrt{\gamma k_B T_0 / m}$ is the sound speed and $\tau_{\text{cond}} = \rho_0 C_V k^{-2} / \kappa$ is the characteristic time of the wavelength-dependent thermal conduction. Likewise, $\tau_1 = \gamma C_V / [Q_T - (\rho_0 / T_0) Q_\rho]$ and $\tau_2 = C_V / Q_T$ in Eq. (6) are the time scales describing rates of change of the perturbed heat/loss function Q with plasma density $Q_\rho \equiv (\partial Q / \partial \rho)_T$ and temperature $Q_T \equiv (\partial Q / \partial T)_\rho$, respectively. This dispersion relation was derived in Kolotkov et al. (2019) and Zavershinskii et al. (2019). Being the third-order polynomial in ω , dispersion relation (6) describes two slow waves coupled with a thermal (entropy-related) mode.

3. Stability of acoustic and thermal modes for varying heating models

In the infinite magnetic field approximation, slow and thermal modes become unstable and gain energy from the plasma if (Field 1965; Zavershinskii et al. 2019; Kolotkov et al. 2019)

$$\frac{1}{\tau_2} - \frac{1}{\tau_1} + \frac{\gamma - 1}{\gamma} \frac{1}{\tau_{\text{cond}}} < 0, \qquad \text{for acoustic mode} \qquad (7)$$

$$\frac{\gamma}{\tau_1} + \frac{1}{\tau_{\text{cond}}} < 0, \qquad \text{for thermal mode} \qquad (8)$$

where τ_{cond} , τ_1 , and τ_2 are the characteristic wavelengthdependent time of the field-aligned thermal conduction, and wavelength-independent time scales of the heating/cooling misbalance, determined in Eq. (6). The thermal conduction time $\tau_{\rm cond}$ is essentially positive and therefore contributes always to damping. In contrast, the values of $\tau_{1,2}$, as well as their difference, can be either positive or negative depending on the equilibrium plasma parameters and properties of the heating and cooling functions. In general, negative characteristic times correspond to the perturbation growing in time. We discriminate between the overstable regime, which refers to an oscillation with a growing amplitude, and the unstable regime, in which the perturbation grows aperiodically. Table 2 summarises qualitative behaviours of the thermal and acoustic modes for all six possible combinations of positive and negative $\tau_{1,2}$ and $\tau_1 - \tau_2$.

We synthesise the coronal optically thin radiation function $\mathcal{L}(\rho, T)$ from CHIANTI atomic database v. 9.0.1 (Dere et al. 1997, 2019) for the ranges of densities and temperatures shown in Table 1. The coronal heating function is parametrised as $\mathcal{H}(\rho, T) = h\rho^a T^b$ where the coefficient *h* is determined from the initial thermal equilibrium condition, $Q_0 = 0$, as $h = \mathcal{L}_0 / \rho_0^a T_0^b$; and the power indices a and b are treated as free parameters. In this parametrisation, the dependence of the heating function on the magnetic field strength is omitted, as it was shown to have no effect on the slow wave dynamics in the zero- β limit considered in our work (see Eqs. (27) and (28) in Nakariakov et al. 2017). Similar forms of the heating model were considered in, e.g., Dahlburg & Mariska (1988); Ibanez S. & Escalona T. (1993); Mandrini et al. (2000); Carbonell et al. (2006). This allows us to re-write conditions (7)–(8) in terms of the heating power indices a and b as

$$b > -\frac{a}{\gamma - 1} + \frac{T_0}{\mathcal{L}_0} \left(\frac{\partial \mathcal{L}}{\partial T}\right)_{T_0,\rho_0} + \frac{C_{\rm V}}{\tau_{\rm cond}} \frac{T_0}{\mathcal{L}_0} + \frac{1}{\gamma - 1},$$
(for thermal instability) (10)

(for thermal instability)

$$b > a + \frac{T_0}{\mathcal{L}_0} \left(\frac{\partial \mathcal{L}}{\partial T} \right)_{T_0, \rho_0} + \frac{C_{\rm V}}{\tau_{\rm cond}} \frac{T_0}{\mathcal{L}_0} - 1.$$

These conditions allow us to delineate different coronal heating models, i.e., values of a and b, for which slow magnetoacoustic and thermal modes either damp or grow, that could be directly verified in observations.

First, we analyse Eqs. (9)–(10) in the regime of suppressed thermal conduction, taking $\tau_{cond} \rightarrow \infty$ (see e.g. Wang et al. 2015, 2018). We obtain instability thresholds for a broad range of coronal plasma densities and temperatures (Table 1) typical for hot jets, plumes, and interplume regions in coronal holes (Cranmer 2009; Wilhelm et al. 2011); warm quiescent coronal loops and hot and dense flaring loops (Reale 2014). The thresholds are manifested as two intersecting families of parallel straight lines

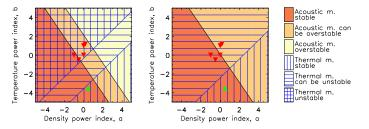


Fig. 1. Power indices *a* and *b* in the parametrisation of the coronal heating function as $\mathcal{H}(\rho, T) \propto \rho^a T^b$, determining stability of acoustic and thermal modes with (right panel) and without (left) thermal conduction. The red triangles show the values of a and b for the heating models from Ibanez S. & Escalona T. (1993). Note the difference in the units of the heating function used in this work $[W kg^{-1}]$ (see also Field 1965) and in Ibanez S. & Escalona T. (1993) $[W m^{-3}]$, leading to the difference in the density index a by 1. The green triangle shows the heating model used as an example in Fig. 2.

with the slopes of $-(\gamma - 1)^{-1}$ and 1 in the parametric plane (a, b). From both sets, we pick the outermost boundaries that allow us to identify intervals of a and b for which thermal and acoustic modes appear in different regimes (Fig. 1, left panel).

In the case with a finite Spitzer thermal conductivity, for a characteristic wavelength of the perturbation $\lambda \simeq 360 \,\mathrm{Mm}$ (typical of standing slow waves, Wang 2011), those critical intervals get softened (Fig. 1, right panel), and the regions of omnipresent thermal and acoustic instabilities disappear. The increase in λ weakens the effect of thermal conductivity. However, for all plausible values of λ extending up to 2000 Mm, no change to the behaviour of the acoustic and thermal modes shown in the right-hand panel in Fig. 1 was detected. Likewise, the effect of the thermal conductivity strengthens for shorter λ (typical of propagating slow waves in quiescent loops, for example), pushing the regions of omnipresent instabilities further away from the considered intervals of a and b. Thus, both modes are found to damp through the whole considered intervals of plasma densities and temperatures for the values of a and b in the region outlined by a triangle with approximate vertices (-2.5, -5), (1, -1.5), and (3.5, -5). In other words, for all heating models with a and b in this region the slow mode will be seen in observations as a damped wave in a thermally stable plasma. For example, for the heating models suggested by Rosner et al. (1978); Ibanez S. & Escalona T. (1993), including Ohmic heating (a = 0, b = 1), constant heating per unit volume (a = -1, b = 0) and mass (a = 0, b = 0), and heating by Alfvén waves via mode conversion (a = 1/6, b = 7/6) and anomalous conduction damping (a = -0.5, b = -0.5), the thermal mode is always unstable in the case of suppressed conduction, and there are combinations of the coronal densities and temperatures for which the thermal mode can be either stable or unstable in the case of finite conduction (see Fig. 1). Likewise, the models a = -1, b = 0; a = -0.5, b = -0.5; and a = 0, b = 0 always cause damping of the acoustic mode in the regime of finite conductivity, while the other two models lead to the acoustic overstability for certain densities and temperatures.

Table 2. Possible regimes of the thermal and acoustic modes in the corona, determined by Eqs. (7)–(8). The weaker/stronger damping is defined in comparison with that caused by thermal conduction alone.

$ au_1$	$ au_2$	$\tau_1 - \tau_2$	Thermal mode	Acoustic mode
> 0	> 0	> 0 < 0	damps stronger damps stronger	damps stronger damps weaker/overstable
< 0	< 0	> 0 < 0	damps weaker/unstable damps weaker/unstable	damps stronger damps weaker/overstable
> 0	< 0	> 0	damps stronger	damps weaker/overstable
< 0	> 0	< 0	damps weaker/unstable	damps stronger

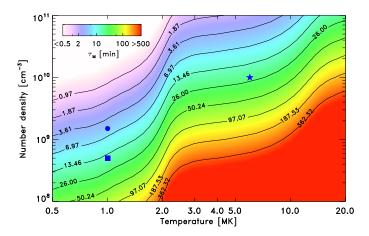


Fig. 2. Characteristic thermal misbalance time $\tau_{\rm M}$ (11) for typical coronal densities and temperatures and a fixed heating model a = 0.5 and b = -3.5, for which both acoustic and thermal modes are stable over the entire intervals of plasma densities and temperatures considered (see Fig. 1). The colour scheme is adjusted so that the values of $\tau_{\rm M}$ from about 10 min to 100 min are shown in green. The blue symbols illustrate typical combinations of coronal plasma density and temperature in hot and dense loops in active regions (star), warm and less dense quiescent loops (circle), and polar plumes (box).

Comparison of the thermal misbalance time scales to observed wave periods

We can combine the time scales τ_1 and τ_2 in Eq. (7) into a single misbalance time

$$\tau_{\rm M} = \frac{\tau_1 \tau_2}{\tau_1 - \tau_2},\tag{11}$$

and estimate it for different combinations of plasma density and temperature (Fig. 2) and for varying parameters of the heating function (Fig. 3).

Figure 2 shows variation of the misbalance time $\tau_{\rm M}$ (11) with plasma density and temperature for a fixed heating model a = 0.5 and b = -3.5. In this illustrative example both the acoustic and thermal modes are found to damp for all considered plasma densities and temperatures (see Fig. 1). As shown by Fig. 2, the time $\tau_{\rm M}$ varies from a few minutes to several tens of minutes for typical combinations of the plasma density and temperature. In particular, the value of $\tau_{\rm M}$ is similar, about several minutes, both in hot and dense plasmas, e.g., with $T_0 \simeq 10$ MK and $n_0 \simeq 10^{10}$ cm⁻³, and in a cooler and less dense plasma, e.g., with $T_0 \simeq 1$ MK and $n_0 \simeq 10^9$ cm⁻³. These values of $\tau_{\rm M}$ are similar to the slow wave periods detected in typical coronal plasma structures (see Table 1). In contrast, in very dense and cool or very hot and rarified plasmas, $\tau_{\rm M}$ is either very short (< 0.5 min) or long (> 500 min). For the analysis of the dependence of $\tau_{\rm M}$ on the heating function power indices *a* and *b*, we choose three typical combinations of the plasma density and temperature, corresponding to typical long-lived, i.e. apparently stable to instabilities, plasma structures supporting slow waves: hot and dense loops in active regions ($T_0 = 6 \text{ MK}$, $n_0 = 10^{10} \text{ cm}^{-3}$), warm and less dense quiescent loops ($T_0 = 1 \text{ MK}$, $n_0 = 1.5 \times 10^9 \text{ cm}^{-3}$), and plumes ($T_0 = 1 \text{ MK}$, $n_0 = 0.5 \times 10^9 \text{ cm}^{-3}$). Slow waves observed in those structures have typical periods of several minutes and damping times comparable to the oscillation periods (see also Table 1).

Values of the misbalance time $\tau_{\rm M}$ and its ratio to the typical wave periods τ detected in corresponding plasma structures are shown in Fig. 3. According to Eqs. (7) and (9), the acoustic mode damps for $\tau_{\rm M} > 0$ and grows for $\tau_{\rm M} < 0$, that correspond to two distinct regions in the parametric plane (a, b). We also use Eq. (10) for obtaining the values of a and b for which the heating/cooling misbalance leads to thermal mode instability. Moreover, we solve the full dispersion relation (6) numerically for obtaining the intervals of a and b for which the growth time of the thermal-mode instability is long enough, e.g., 5 times longer than the acoustic period τ , to have just a mild effect on the dynamics of the acoustic mode. The latter could be referred to as a soft stability of thermal mode. Accounting for all these conditions in Fig. 3, we obtain that for a reasonable choice of the heating model, i.e. for $-1 \leq a \leq 0.5$ and $-1.5 \leq b \leq -0.5$ for propagating slow waves in loops and plumes and for $-2 \le a \le 0$ and $-1.5 \leq b \leq -0.5$ for standing SUMER-type oscillations, the thermal mode is in the stable or soft-stable regime, and the values of the misbalance time $\tau_{\rm M}$ are either equal to or up to a factor of two longer than the acoustic wave period τ , indicating a strong effect of the heating/cooling misbalance on the wave dynamics in these regimes. For example as shown by Fig. 3, the heating model by Alfvén waves via anomalous conduction damping (a = -0.5 and b = -0.5) from Ibanez S. & Escalona T. (1993) appears to cause strong damping (with the damping time $\approx \tau_{\rm M}$ being about the wave oscillation period) of standing SUMER-type oscillations in flaring loops, while the oscillating loop itself remains soft-stable to the thermal instability. We also note that these estimations of a and b are fully based on the effect of the heating/cooling misbalance, and can be softened by finite thermal conductivity and other dissipative processes.

5. Discussion and conclusions

The coronal heating function can be constrained seismologically using observations of damped slow magnetoacoustic waves in long-lived coronal plasma structures. The developed approach is based on the effect of the heating/cooling misbalance, that occurs due to the violation of the coronal thermal equilibrium between heating and cooling processes by compressive (e.g., slow) magnetoacoustic waves, causing a back reaction on the

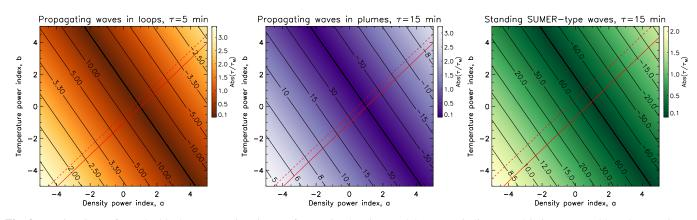


Fig. 3. Estimations of $\tau_{\rm M}$ (the black contours, in minutes) for varying heating models (power indices a and b) in warm and less dense quiescent loops (left), polar plumes (middle), and hot and dense loops (right). For specific combinations of the plasma density and temperature for these cases see Sec. 4. The colour schemes in all panels show the ratio of $\tau_{\rm M}$ to typical periods τ of slow waves observed in those structures. The red solid lines show the values of a and b, above which the thermal mode becomes unstable. The red dashed lines indicate the intervals where the thermal mode instability growth time is up to 5 times longer than the corresponding acoustic period τ .

waves, which can either attenuate or amplify the wave. The latter leads to acoustic overstability or thermal instability, which are incompatible with the observed lifetimes of typical thermodynamically stable coronal structures (cf. the phenomenon of catastrophic cooling due to thermal instability, e.g. Dahlburg & Mariska 1988; Antolin et al. 2010).

Parametrising the coronal heating function as $\mathcal{H}(\rho, T) \propto$ $\rho^{a}T^{b}$, we derived and evaluated conditions for the slow magnetoacoustic (acoustic) overstability and thermal instability in the infinite magnetic field approximation, in terms of the powerindices a and b (Eqs. (9)–(10)). The heating models outlined by a triangle with approximate vertices (-2.5, -5), (1, -1.5), and (3.5, -5) in the parametric plane (a, b) allow for a stable corona (see Fig. 1). In particular, the five heating models from Ibanez S. & Escalona T. (1993) are all shown to be potentially unstable to the thermal mode in the regime of suppressed thermal conduction, and there are certain combinations of coronal plasma densities and temperatures for which some of those heating models can lead to acoustic and thermal stability of coronal structures with finite thermal conduction.

We showed that characteristic times of the thermal misbalance, $\tau_{1,2}$ (6), and their specific combination $\tau_{\rm M}$ (11), determined by the dependences of the cooling and heating rates on the plasma parameters perturbed by the wave, are comparable to the slow wave oscillation periods and damping times (about several minutes) typical for the corona, in a broad range of typical coronal plasma temperatures and densities (see Fig. 2). This demonstrates a broad importance and applicability of this effect for probing heating functions in various specific coronal structures. We also note that those misbalance time scales are independent of the amplitudes of the heating \mathcal{H}_0 and cooling \mathcal{L}_0 processes in the linear regime and describe how quickly the plasma perturbed by a compressive wave returns to the thermal equilibrium or becomes thermodynamically unstable (cf. the radiative cooling time τ_{rad} (1), which depends on \mathcal{L}_0 and shows how quickly the hot plasma cools down by radiation if for some reason the heating process switches off).

We compared the thermal misbalance time scale τ_{M} (11) with observed oscillation periods and damping times of slow waves in quiescent and flaring loops, and plumes in coronal holes. Requesting the thermal mode to be either stable or at least to grow at a relatively low rate (soft-stable), we obtained that the heating models with $-1 \leq a \leq 0.5$ and $-1.5 \leq b \leq -0.5$ (for propagating slow waves in quiescent loops and polar plumes) and $-2 \leq a \leq 0$ and $-1.5 \leq b \leq -0.5$ (for standing SUMER-type oscillations in flaring loops) can cause a strong damping consistent with observations, with the thermal misbalance time scale $\tau_{\rm M}$ being about observed slow wave periods (see Fig. 3). The empirically revealed negative values of the parameter b imply that coronal plasma with colder temperatures (at constant density) would require a greater heating rate to be thermally and acoustically stable. The observation of slow magnetoacoustic oscillations in coronal plasma structures with different combinations of the density and temperature would help to improve the estimation of the heating function.

Thus, we demonstrated that the effect of the thermodynamic activity of the corona is strong and crucial for modelling and interpreting observed slow magnetoacoustic waves and has promising seismological implications. It opens up a new perspective for the use of observations of slow waves for inferring thermodynamic parameters of unknown coronal heating mechanisms. Our study is based on the linear analysis in a plasma uniform along the magnetic field. In this regime, the effect of the density non-uniformities generated by the wave itself is neglected as a higher-order effect. Also, the effects of the nonlinear stabilisation of linearly unstable structures, and non-linear instabilities of linearly stable structures, as well as the plasma non-uniformity could be considered as the next step.

Acknowledgements. The work was supported by the STFC consolidated grants ST/P000320/1 and ST/T000252/1. V.M.N. was supported by the Russian Foundation for Basic Research Grant No. 18-29-21016. D.Y.K. was supported by the budgetary funding of Basic Research program No. II.12. CHIANTI is a collaborative project involving George Mason University, the University of Michigan (USA) and the University of Cambridge (UK).

References

- Antolin, P., Shibata, K., & Vissers, G. 2010, ApJ, 716, 154
- Aschwanden, M. J. & Terradas, J. 2008, ApJ, 686, L127
- Bahari, K. & Shahhosaini, N. 2018, MNRAS, 478, 342
- Banerjee, D., Gupta, G. R., & Teriaca, L. 2011, Space Sci. Rev., 158, 267
- Banerjee, D. & Krishna Prasad, S. 2016, Washington DC American Geophysical Union Geophysical Monograph Series, 216, 419
- Carbonell, M., Terradas, J., Oliver, R., & Ballester, J. L. 2006, A&A, 460, 573 Claes, N. & Keppens, R. 2019, A&A, 624, A96
- Cranmer, S. R. 2009, Living Reviews in Solar Physics, 6, 3
- Dahlburg, R. B. & Mariska, J. T. 1988, Sol. Phys., 117, 51
- De Moortel, I. 2009, Space Sci. Rev., 149, 65
- De Moortel, I. & Browning, P. 2015, Philosophical Transactions of the Royal Society of London Series A, 373, 20140269

- De Moortel, I. & Hood, A. W. 2003, A&A, 408, 755
- De Moortel, I. & Hood, A. W. 2004, A&A, 415, 705
- De Moortel, I. & Nakariakov, V. M. 2012, Philosophical Transactions of the Royal Society of London Series A, 370, 3193
- Dere, K. P., Del Zanna, G., Young, P. R., Landi, E., & Sutherland, R. S. 2019, ApJS, 241, 22
- Dere, K. P., Landi, E., Mason, H. E., Monsignori Fossi, B. C., & Young, P. R. 1997, A&AS, 125, 149
- Field, G. B. 1965, ApJ, 142, 531
- Gupta, G. R. 2014, A&A, 568, A96
- Gupta, G. R., Del Zanna, G., & Mason, H. E. 2019, A&A, 627, A62
- Gupta, G. R., Tripathi, D., & Mason, H. E. 2015, ApJ, 800, 140
- Ibanez S., M. H. & Escalona T., O. B. 1993, ApJ, 415, 335
- Kolotkov, D. Y., Nakariakov, V. M., & Zavershinskii, D. I. 2019, A&A, 628, A133
- Krishna Prasad, S., Banerjee, D., & Van Doorsselaere, T. 2014, ApJ, 789, 118
- Krishna Prasad, S., Jess, D. B., & Van Doorsselaere, T. 2019, Frontiers in As-
- tronomy and Space Sciences, 6, 57 Krishna Prasad, S., Raes, J. O., Van Doorsselaere, T., Magyar, N., & Jess, D. B. 2018, ApJ, 868, 149
- Kumar, S., Nakariakov, V. M., & Moon, Y. J. 2016, ApJ, 824, 8
- Mandal, S., Magyar, N., Yuan, D., Van Doorsselaere, T., & Banerjee, D. 2016a, ApJ, 820, 13
- Mandal, S., Yuan, D., Fang, X., et al. 2016b, ApJ, 828, 72
- Mandrini, C. H., Démoulin, P., & Klimchuk, J. A. 2000, ApJ, 530, 999
- McEwan, M. P. & de Moortel, I. 2006, A&A, 448, 763
- Nakariakov, V. M., Afanasyev, A. N., Kumar, S., & Moon, Y. J. 2017, ApJ, 849, 62
- Nakariakov, V. M., Kosak, M. K., Kolotkov, D. Y., et al. 2019, ApJ, 874, L1
- Nakariakov, V. M., Mendoza-Briceño, C. A., & Ibáñez S., M. H. 2000, ApJ, 528, 767
- Nisticò, G., Polito, V., Nakariakov, V. M., & Del Zanna, G. 2017, A&A, 600, A37
- Ofman, L. & Wang, T. 2002, ApJ, 580, L85
- Owen, N. R., De Moortel, I., & Hood, A. W. 2009, A&A, 494, 339
- Perelomova, A. 2018, Physics of Plasmas, 25, 042116
- Provornikova, E., Ofman, L., & Wang, T. 2018, Advances in Space Research, 61, 645
- Reale, F. 2014, Living Reviews in Solar Physics, 11, 4
- Rosner, R., Tucker, W. H., & Vaiana, G. S. 1978, ApJ, 220, 643
- Selwa, M., Murawski, K., & Solanki, S. K. 2005, A&A, 436, 701
- Wang, T. 2011, Space Sci. Rev., 158, 397
- Wang, T. & Ofman, L. 2019, ApJ, 886, 2
- Wang, T., Ofman, L., Sun, X., Provornikova, E., & Davila, J. M. 2015, ApJ, 811, L13
- Wang, T., Ofman, L., Sun, X., Solanki, S. K., & Davila, J. M. 2018, ApJ, 860, 107
- Wang, T. J. 2016, Washington DC American Geophysical Union Geophysical Monograph Series, 216, 395
- Wilhelm, K., Abbo, L., Auchère, F., et al. 2011, A&A Rev., 19, 35
- Zavershinskii, D. I., Kolotkov, D. Y., Nakariakov, V. M., Molevich, N. E., & Ryashchikov, D. S. 2019, Physics of Plasmas, 26, 082113