# The effectiveness and cost-effectiveness of computed tomography screening for coronary artery disease: systematic review

N Waugh, C Black, S Walker, L McIntyre, E Cummins and G Hillis



October 2006

Health Technology Assessment NHS R&D HTA Programme







### How to obtain copies of this and other HTA Programme reports.

An electronic version of this publication, in Adobe Acrobat format, is available for downloading free of charge for personal use from the HTA website (http://www.hta.ac.uk). A fully searchable CD-ROM is also available (see below).

Printed copies of HTA monographs cost £20 each (post and packing free in the UK) to both public **and** private sector purchasers from our Despatch Agents, York Publishing Services.

Non-UK purchasers will have to pay a small fee for post and packing. For European countries the cost is £2 per monograph and for the rest of the world £3 per monograph.

You can order HTA monographs from our Despatch Agents, York Publishing Services by:

- fax (with credit card or official purchase order)
- post (with credit card or official purchase order or cheque)
- phone during office hours (**credit card** only).

Additionally the HTA website allows you **either** to pay securely by credit card **or** to print out your order and then post or fax it.

### Contact details are as follows:

York Publishing Services Email: ncchta@yps-publishing.co.uk

PO Box 642 Tel: 0870 1616662 YORK YO31 7WX Fax: 0870 1616663

UK Fax from outside the UK: +44 1904 430868

NHS libraries can subscribe free of charge. Public libraries can subscribe at a very reduced cost of £100 for each volume (normally comprising 30–40 titles). The commercial subscription rate is £300 per volume. Please contact York Publishing Services at the address above. Subscriptions can only be purchased for the current or forthcoming volume.

### Payment methods

Paying by cheque

If you pay by cheque, the cheque must be in **pounds sterling**, made payable to *York Publishing Distribution* and drawn on a bank with a UK address.

Paying by credit card

The following cards are accepted by phone, fax, post or via the website ordering pages: Delta, Eurocard, Mastercard, Solo, Switch and Visa. We advise against sending credit card details in a plain email.

Paying by official purchase order

You can post or fax these, but they must be from public bodies (i.e. NHS or universities) within the UK. We cannot at present accept purchase orders from commercial companies or from outside the UK.

### How do I get a copy of HTA on CD?

Please use the form on the HTA website (www.hta.ac.uk/htacd.htm). Or contact York Publishing Services (see contact details above) by email, post, fax or phone. HTA on CD is currently free of charge worldwide.

The website also provides information about the HTA Programme and lists the membership of the various committees.

# The effectiveness and cost-effectiveness of computed tomography screening for coronary artery disease: systematic review

N Waugh, <sup>1\*</sup> C Black, <sup>1</sup> S Walker, <sup>2</sup> L McIntyre, <sup>3</sup> E Cummins <sup>4</sup> and G Hillis <sup>5</sup>

Declared competing interests of authors: none

### Published October 2006

This report should be referenced as follows:

Waugh N, Black C, Walker S, McIntyre L, Cummins E, Hillis G. The effectiveness and cost-effectiveness of computed tomography screening for coronary artery disease: systematic review. *Health Technol Assess* 2006; **10**(39).

Health Technology Assessment is indexed and abstracted in Index Medicus/MEDLINE, Excerpta Medica/EMBASE and Science Citation Index Expanded (SciSearch®) and Current Contents®/Clinical Medicine.

<sup>&</sup>lt;sup>1</sup> Department of Public Health, University of Aberdeen, UK

<sup>&</sup>lt;sup>2</sup> Radiology Department, Aberdeen Royal Infirmary, UK

<sup>&</sup>lt;sup>3</sup> Stromness, Orkney, UK

<sup>&</sup>lt;sup>4</sup> McMaster Development Consultants, Glasgow, UK

<sup>&</sup>lt;sup>5</sup> Cardiology Department, Aberdeen Royal Infirmary, UK

<sup>\*</sup> Corresponding author

### **NHS R&D HTA Programme**

The research findings from the NHS R&D Health Technology Assessment (HTA) Programme directly lacksquare influence key decision-making bodies such as the National Institute for Health and Clinical Excellence (NICE) and the National Screening Committee (NSC) who rely on HTA outputs to help raise standards of care. HTA findings also help to improve the quality of the service in the NHS indirectly in that they form a key component of the 'National Knowledge Service' that is being developed to improve the evidence of clinical practice throughout the NHS.

The HTA Programme was set up in 1993. Its role is to ensure that high-quality research information on the costs, effectiveness and broader impact of health technologies is produced in the most efficient way for those who use, manage and provide care in the NHS. 'Health technologies' are broadly defined to include all interventions used to promote health, prevent and treat disease, and improve rehabilitation and long-term care, rather than settings of care.

The HTA Programme commissions research only on topics where it has identified key gaps in the evidence needed by the NHS. Suggestions for topics are actively sought from people working in the NHS, the public, service-users groups and professional bodies such as Royal Colleges and NHS Trusts.

Research suggestions are carefully considered by panels of independent experts (including service users) whose advice results in a ranked list of recommended research priorities. The HTA Programme then commissions the research team best suited to undertake the work, in the manner most appropriate to find the relevant answers. Some projects may take only months, others need several years to answer the research questions adequately. They may involve synthesising existing evidence or conducting a trial to produce new evidence where none currently exists.

Additionally, through its Technology Assessment Report (TAR) call-off contract, the HTA Programme is able to commission bespoke reports, principally for NICE, but also for other policy customers, such as a National Clinical Director. TARs bring together evidence on key aspects of the use of specific technologies and usually have to be completed within a short time period.

### Criteria for inclusion in the HTA monograph series

Reports are published in the HTA monograph series if (1) they have resulted from work commissioned for the HTA Programme, and (2) they are of a sufficiently high scientific quality as assessed by the referees and editors.

Reviews in *Health Technology Assessment* are termed 'systematic' when the account of the search, appraisal and synthesis methods (to minimise biases and random errors) would, in theory, permit the replication of the review by others.

The research reported in this monograph was commissioned by the HTA Programme as project number 04/45/01. The contractual start date was in August 2004. The draft report began editorial review in March 2006 and was accepted for publication in June 2006. As the funder, by devising a commissioning brief, the HTA Programme specified the research question and study design. The authors have been wholly responsible for all data collection, analysis and interpretation, and for writing up their work. The HTA editors and publisher have tried to ensure the accuracy of the authors' report and would like to thank the referees for their constructive comments on the draft document. However, they do not accept liability for damages or losses arising from material published in this report.

The views expressed in this publication are those of the authors and not necessarily those of the HTA Programme or the Department of Health.

Editor-in-Chief: **Professor Tom Walley** 

**Series Editors:** Dr Aileen Clarke, Dr Peter Davidson, Dr Chris Hyde,

Dr John Powell, Dr Rob Riemsma and Dr Ken Stein

**Managing Editors:** Sally Bailey and Sarah Llewellyn Lloyd

ISSN 1366-5278

#### © Queen's Printer and Controller of HMSO 2006

This monograph may be freely reproduced for the purposes of private research and study and may be included in professional journals provided that suitable acknowledgement is made and the reproduction is not associated with any form of advertising.

Applications for commercial reproduction should be addressed to NCCHTA, Mailpoint 728, Boldrewood, University of Southampton, Southampton, SO16 7PX, UK.



### **Abstract**

# The effectiveness and cost-effectiveness of computed tomography screening for coronary artery disease: systematic review

N Waugh, <sup>1\*</sup> C Black, <sup>1</sup> S Walker, <sup>2</sup> L McIntyre, <sup>3</sup> E Cummins <sup>4</sup> and G Hillis <sup>5</sup>

- <sup>1</sup> Department of Public Health, University of Aberdeen, UK
- <sup>2</sup> Radiology Department, Aberdeen Royal Infirmary, UK
- <sup>3</sup> Stromness, Orkney, UK
- <sup>4</sup> McMaster Development Consultants, Glasgow, UK
- <sup>5</sup> Cardiology Department, Aberdeen Royal Infirmary, UK
- \* Corresponding author

**Objectives:** To assess the clinical and cost-effectiveness of computed tomography (CT) screening for asymptomatic coronary artery disease; also to establish whether coronary artery calcification (CAC) predicts coronary events and adds anything to risk factor scores, and whether measuring CAC changes treatment. **Data sources:** Main electronic databases were searched up to 2005, with a MEDLINE update in February 2006.

Methods: A systematic review of screening studies and economic evaluations was carried out. Studies were included in the review if screening for coronary heart disease was the principal theme of the study, and if data were provided that allowed comparison of CT screening with current practice, which was taken to be risk factor scoring. Mismatches between CAC scores and risk factor scoring were of particular interest. A review of the case for screening against the criteria used by the National Screening Committee (NSC) for assessing screening programmes was also undertaken. Results: No randomised control trials (RCTs) were found that assessed the value of CT screening in reducing cardiac events. Seven studies were identified that assessed the association between CAC scores on CT and cardiac outcomes in asymptomatic people and included 30,599 people. Six used electron-beam CT. The relative risk of a cardiac event was 4.4 if CAC was present, compared to there being no CAC. As CAC score increased, so did the risk of cardiac events. The correlation between CAC and cardiac risk was consistent across studies. There was evidence that CAC scores varied among people with the same Framingham risk factor scores, and that within the same Framingham bands, people with higher CAC scores had significantly higher cardiac event rates. This

applied mainly when the CAC scores exceeded 300. There was little difference in event rates among the groups with no CAC, and scores of I-100 and 101-300. In one study, CAC score was a better predictor of cardiac events than the Framingham risk scores. No studies were found that showed whether the addition of CAC scores to standard risk factor assessment would improve outcomes. There were reports from two observational studies that lowering of low-density lipoprotein cholesterol to about 3 mmol l<sup>-1</sup> or below with statin treatment modestly reduced CAC scores, but this was not confirmed in two RCTs. In three studies examining whether knowledge of CAC scores would affect compliance with lifestyle measures, perception of risk was affected, but it did not improve smoking cessation rates, although it did increase anxiety. There were a few economic studies of CT screening for heart disease, which provided useful data on costs of scans, other investigations and treatment, but relied on a number of assumptions, and were unable to provide definitive answers. One modelling study estimated that adding CT screening to risk factor scoring, and only giving statins to those with CAC score over 100, would save money, based on a cost per CT screen of US\$400 and statin costs of US\$1000 per annum per patient. However, the arrival of generic statins has reduced the price dramatically, and these savings no longer apply.

Conclusions: CT examination of the coronary arteries can detect calcification indicative of arterial disease in asymptomatic people, many of whom would be at low risk when assessed by traditional risk factors. The higher the CAC score, the higher the risk. Treatment with statins can reduce that risk. However, CT screening would miss many of the most dangerous

patches of arterial disease, because they are not yet calcified, and so there would be false-negative results: normal CT followed by a heart attack. There would also be false-positive results in that many calcified arteries will have normal blood flow and will not be affected by clinically apparent thrombosis: abnormal CT not followed by a heart attack. For CT screening to be cost-effective, it has to add value over risk factor scoring, by producing sufficient additional information to change treatment and hence cardiac outcomes, at an affordable cost per quality-adjusted life-year. There was

insufficient evidence to support this. Most of the NSC criteria were either not met or only partially met. It would be useful to have more data on the distributions of risk scores and CAC scores in asymptomatic people, and the level of concordance between risk factor and CAC scores, the risk of cardiac events per annum according to CAC score and risk factor scores, information on the acceptability of CT screening, after information about the radiation dose, and an RCT of adding CT screening to current risk factor-based practice.



# Contents

	Glossary and list of abbreviations	vii
	Executive summary	ix
ı	Aim of the review	1
2	Background Introduction Current service provision Imaging technology for CHD screening Screening programme requirements Conclusion	3 3 4 5 7 9
3	Evidence of clinical effectiveness  Methods of the literature review  Summary of included studies  Results of additional searching  Service implications of screening  Summary of systematic reviews and planned trials  Summary	11 11 11 12 17 17
4	Economic review of CT screening for	10

;	Cost-effectiveness considerations and the ideal data set
•	Discussion
	Summary of findings
	Discussion
	Does screening for heart disease using CT
	meet the NSC criteria?
	Summary
	Research needs
	Acknowledgements
	Appendix I Search strategy
	<b>Appendix 2</b> Summary of studies
	reviewed
	Health Technology Assessment reports published to date
	Health Technology Assessment
	Programme



## Glossary and list of abbreviations

Technical terms and abbreviations are used throughout this report. The meaning is usually clear from the context, but a glossary is provided for the non-specialist reader. In some cases, usage differs in the literature, but the term has a constant meaning throughout this review.

### **Glossary**

**Coronary artery calcification (CAC)** CAC positive means that calcium is present in the arteries; CAC negative means that it is not. (But beware of different definitions of positive.)

**Cardiovascular disease** Heart disease, stroke and peripheral vascular disease.

**Echocardiography** A form of ultrasound used to examine the heart.

**Exercise testing on a treadmill** A test for coronary heart disease, using ECG to show ischaemic changes on exercise.

**General medical services** Services provided by general practitioners in the UK; a term referring to the contract that the independent practitioners have.

**Screening** In epidemiological or public health usage, refers to applying a simple test to populations to distinguish those who probably have the disease or condition from those who probably do not. Those who screen positive are referred for a definite diagnosis by the gold-standard test. In imaging usage, screening is sometimes used to refer to radiological examinations.

**Spiral computed tomography (CT)** In spiral (sometimes called helical) CT, rather than taking one slice at a time as in standard CT, the X-ray tube rotates around the patient at the same time as the patient is moved through the scanner. This reduces the time taken to scan.

### List of abbreviations

BFHS	British Family Heart Survey	EBCT	electron-beam computed
CABG	coronary artery bypass grafting		tomography
CAC	coronary artery calcification	ECG	electrocardiogram
CAD	coronary artery disease	ETT	exercise tolerance testing
CHD	coronary heart disease	FRI	Framingham Risk Index
CI	confidence interval	FRS	Framingham risk score
CRD	Centre for Reviews and Dissemination	GMS	general medical services
CT	computed tomography	LDL	low-density lipoprotein
CVD	cardiovascular disease	MI	myocardial infarction
DARE	Database of Abstracts of Reviews of Effectiveness	MSCT	multislice computed tomography

continued

### List of abbreviations continued

NCEP	National Cholesterol Education	QALY	quality-adjusted life-year
	Program	RCT	randomised controlled trial
NHS EED	National Health Service Economic Evaluations Database	ROC	receiver operating characteristic
NICE	National Institute for Health and	RR	relative risk
	Clinical Excellence	SD	standard deviation
NSC	National Screening Committee	SPECT	single-photon emission computed
PTCA	percutaneous transluminal		tomography
	coronary angioplasty	UFCT	ultrafast computed tomography

All abbreviations that have been used in this report are listed here unless the abbreviation is well known (e.g. NHS), or it has been used only once, or it is a non-standard abbreviation used only in figures/tables/appendices in which case the abbreviation is defined in the figure legend or at the end of the table.



### **Executive summary**

### **Background**

Coronary heart disease (CHD) is one of the main causes of mortality and morbidity in the UK and other Western countries. The disease can be asymptomatic until the first event, which may be a fatal myocardial infarction (heart attack). Half of all heart attacks occur in people who have had no prior warning of coronary disease, and almost half will die from the first attack.

Risk scores based on well-known factors such as age, blood pressure, smoking, cholesterol and diabetes have been used to assess risk, but are imperfect: not all high-risk people develop heart disease, and many low-risk people do. Indeed, depending on which cut-off is used to define high risk, most heart attacks occur in low-risk people, because the number of people at low risk is much greater than the number at high risk. There is therefore a need for a better way of identifying those at risk so that they can treat themselves with lifestyle measures, or receive drug therapy such as statins and antihypertensive drugs as appropriate.

Computed tomography (CT) is a form of radiological imaging that can detect calcium deposits in the coronary arteries. This calcification is a marker for CHD, and so CT imaging could be a way of detecting asymptomatic but serious CHD. CT is quick and non-invasive, but does involve a relatively large radiation dose.

### **Objectives**

The aim of the review was to assess the clinical and cost-effectiveness of CT screening for asymptomatic coronary artery disease (CAD). The first question was whether such screening would be worthwhile. If so, subsidiary questions included how to target screening, and which CT method should be used. Other questions included:

- Does coronary artery calcification (CAC) predict coronary events?
- Does CAC add anything to risk factor scores?
- Does measuring CAC change treatment?

### **Methods**

A systematic review of screening studies and economic evaluations was carried out, along with a review of the case for screening against the criteria used by the National Screening Committee (NSC) for assessing screening programmes.

### Search strategy and inclusion criteria

Searches were carried out for a broad range of evidence using a sensitive search strategy, using the bibliographic databases MEDLINE, EMBASE, Cochrane Database of Systematic Reviews, Cochrane CENTRAL Register of Clinical Trials, NHS EED, the HTA database, Science Citation Index, BIOSIS, Web of Science Proceedings and the National Research Register. There was no language restriction.

Preliminary searches showed that there had been no randomised controlled trials (RCTs) to evaluate screening for CAD using CT, and so no limitation on type of study was applied. Systematic reviews were sought for the period 1994-2005, and assessed for quality. Primary studies were sought only for the years subsequent to the dates of searches in the recent reviews. It was decided that information from observational studies such as case series or cohort studies may provide evidence of effectiveness and costs. Ideally, studies would include an intervention to reduce risk. The bibliographies of included studies were searched, but authors were not contacted for further information. Studies were included if screening for CHD was the principal theme of the study, and if data were provided that allowed comparison of CT screening with current practice, which was taken to be risk factor scoring. The study was particularly interested in whether there were mismatches between CAC scores and risk factor scoring, for example if some people with low risk factor scores had high CAC scores, and vice versa, since this might imply that CT detection of CAC provided added value to risk scoring alone.

### Results

No RCTs were found that assessed the value of CT screening in reducing cardiac events. Seven studies

were identified that assessed the association between CAC scores on CT and cardiac outcomes in asymptomatic people and included 30,599 people. Six used electron-beam CT. The relative risk of a cardiac event was 4.4 if CAC was present, compared to there being no CAC. As CAC score increased, so did the risk of cardiac events. The correlation between CAC and cardiac risk was consistent across studies.

There was evidence that CAC scores varied among people with the same Framingham risk factor scores, and that within the same Framingham bands, people with higher CAC scores had significantly higher cardiac event rates. This applied mainly when the CAC scores exceeded 300. There was little difference in event rates among the groups with no CAC, and scores of 1–100 and 101–300. In one study, CAC score was a better predictor of cardiac events than the Framingham risk scores.

No studies were found that showed whether the addition of CAC scores to standard risk factor assessment would improve outcomes. There were reports from two observational studies that lowering of low-density lipoprotein cholesterol to about 3 mmol l<sup>-1</sup> or below with statin treatment modestly reduced CAC scores, but this was not confirmed in two RCTs. Three studies examined whether knowledge of CAC scores would affect compliance with lifestyle measures. The knowledge affected perception of risk, but did not improve smoking cessation rates. It did increase anxiety.

### **Summary of cost-effectiveness**

There were few economic studies of CT screening for heart disease. These provided useful data on costs of scans, other investigations and treatment, but had to rely on a number of assumptions, and were unable to provide definitive answers. One modelling study estimated that adding CT screening to risk factor scoring, and only giving statins to those with a CAC score over 100, would save money, based on a cost per CT screen of US\$400 and statin costs of US\$1000 per annum per patient. However, the arrival of generic statins has reduced the price dramatically, and these savings no longer apply.

### **Conclusions**

CT examination of the coronary arteries can detect calcification indicative of arterial disease in asymptomatic people, many of whom would be at low risk when assessed by traditional risk factors. The higher the CAC score, the higher the risk. Treatment with statins can reduce that risk. However, CT screening would miss many of the most dangerous patches of arterial disease, because they are not yet calcified, and so there would be false-negative results: normal CT followed by a heart attack. There would also be false-positive results in that many calcified arteries will have normal blood flow and will not be affected by clinically apparent thrombosis: abnormal CT not followed by a heart attack.

For CT screening to be cost-effective, it has to add value over risk factor scoring, by producing sufficient extra information to change treatment and hence cardiac outcomes, at an affordable cost per quality-adjusted life-year. There was insufficient evidence to support this. Most of the NSC criteria were either not met or only partially met.

# Recommendations for future research

It remains unclear whether CT screening would provide sufficient extra information over risk factor scoring for it to be worthwhile.

- More data are needed, including from the UK, on the distributions of risk scores and CAC scores in asymptomatic people, and the level of concordance between risk factor and CAC
- The risk of cardiac events per annum according to CAC score and risk factor scores should be assessed
- Information on the acceptability of CT screening, after information about the radiation dose, would be useful.
- An RCT could be conducted on adding CT screening to current risk factor-based practice.

# Chapter I

### Aim of the review

This review was commissioned by the UK HTA ■ Programme on behalf of the National Screening Committee (NSC). The aim of the review was to examine the clinical effectiveness and cost-effectiveness of screening for heart disease using computed tomography (CT), taking into account the effect on mortality, detection of early disease and the impact on quality of life. One stimulus for the review was publicity about the use of whole-body CT screening, which is not currently provided by the NHS, but may be on offer in the private sector. This review did not consider the effectiveness of screening for conditions other than coronary heart disease (CHD). A separate review has considered the case for screening for lung cancer.

A previous review for the HTA Programme, covering evidence on spiral CT and electron-beam computed tomography (EBCT) published up to October 1997, included only two studies of its use in asymptomatic coronary artery disease (CAD) (compared with 15 in symptomatic disease).<sup>1</sup>

The review is concerned with screening in people with no symptoms of heart disease at all, and not with those who have known coronary disease. The term 'screening' is used in the epidemiological sense, of a simple test used to distinguish those who probably have the disease (on definitive testing) from those who probably do not, rather than in any imaging sense.

# Chapter 2

# Background

### Introduction

### Coronary heart disease

CHD is one of three common manifestations of cardiovascular disease (CVD), along with cerebrovascular disease (transient ischaemic attacks and stroke) and peripheral vascular disease. CHD is the leading cause of death in the UK, accounting for more than one in five deaths in men and one in six deaths in women. It caused 117,000 deaths in the UK in 2002.

CHD is responsible for a substantial proportion of premature deaths (under 75 years); 22% of premature deaths in men and 13% of premature deaths in women, in 2002. It is also estimated to be the leading cause of disability in Europe. The cost of CHD to the UK economy was estimated to be approximately £5300 million in 1999.<sup>2</sup>

Several studies have considered the impact of CHD on quality of life. All demonstrate consistently that CHD has a negative impact on a wide variety of aspects of a person's life, including physical activity, sleep, fatigue, anxiety and work. (For a fuller review see the HTA monograph on the use of statins for the prevention of coronary events by Ward and colleagues.<sup>3</sup>)

Despite age-adjusted death rates from CHD falling over the past 30 years, CHD deaths in the UK remain high compared with European neighbours and the rate of decline is slower in the UK. There is geographical variation in the UK, with a general north-south trend, the highest rates being seen in the north.<sup>2</sup> Variations in CHD death rates are also found in association with socioeconomic status and race. Age is one of the most important predictors of CHD. The prevalence of treated CHD has been estimated to be around 4.7% of men and 3.2% of women, but this ranges from 0.01% in those aged less than 35 years to more than 16% in those over 65 years.<sup>2</sup> With an ageing population, the number of deaths from CHD may increase.

CHD has been recognised as a leading public health priority across the UK.

# CHD: the importance of asymptomatic disease

For people with symptoms of CHD, further investigation to assess cause, severity and risk factors is part of routine clinical practice in the UK. The most common presenting symptom for CHD is angina but, for many, the first manifestation is myocardial infarction (MI) or sudden death. From the Monitoring Trends and Determinants in Cardiovascular Disease (MONICA) project, data from Glasgow report that among approximately 4000 people with an MI, 51% had no history of CHD before presenting with their MI, and about half died from their first event. Similar data have been presented from the Framingham study.

Because such a high proportion experience their first symptoms in the form of an MI or death, there is a strong case for primary prevention or early detection strategies to be considered.

In the absence of warning symptoms, ways to identify people at risk of CHD before an event have been sought for many years. Risk factors for CHD include older age, male gender, smoking, hypertension, abnormal lipid profiles, diabetes, obesity and sedentary lifestyle, and these have been used to develop risk scoring systems such as the Sheffield system.<sup>6</sup>

# Natural history of coronary artery calcification

All of the risk factors above, with the exception of age, are considered to be causal in, or contributory to, the development of atheromatous plaques, the pathological abnormality underlying CHD. Individual variability in plaque development is thought to be a combination of genetic susceptibility and combination/duration effects of the risk factors.<sup>7</sup>

A variety of presymptomatic markers for early disease has been considered. Although coronary angiography can detect atheromatous disease in asymptomatic individuals, the risks and costs associated with such invasive investigations makes them unsuitable as potential screening tools.<sup>8</sup>

Electrocardiography, exercise tolerance testing (ETT), exercise echocardiography (ECHO), exercise single-photon emission computed tomography (SPECT), EBCT and multidetector helical CT have all been used to detect abnormalities that might correlate with early CHD. All have been shown to correlate with the presence of CHD, but with variable sensitivity and specificity. A systematic review by the US Preventive Services Task Force of the most studied methods of screening [electrocardiogram (ECG), ETT and EBCT] was published in December 2003. Their findings in relation to ECG and ETT are discussed briefly here. Findings in relation to EBCT are discussed later.

The US task force review found that many observational studies had examined the role of resting ECG and of ETT in predicting the risk of future CHD events. For resting ECG, abnormal test results (a variety of ECG changes have been studied) were associated with an increased risk of future CHD event. The increase in risk depended on type of abnormality and race. However, the high false-positive rate causes substantial problems in terms of follow-up investigation and ECG was a relatively insensitive test for CHD, so there were many false negatives as well. Patients with a normal ECG may suffer a heart attack shortly afterwards.

Cohort studies evaluating the predictive value of ETT in asymptomatic populations found that 5-25% of people had abnormal test results with depression of the ST segment on the ECG, and that abnormal results were associated with cardiac events in the future. Again, sensitivity was relatively low (10–62% depending on the length of study) and the positive predictive value ranged from 6 to 48%. In addition, in a UK study, approximately 0.5% of the male population went on to receive urgent triple vessel bypass surgery after screening with ETT. However, to achieve this detection rate, all people with positive ETT had to undergo cardiac catheterisation. Given that most asymptomatic people with abnormal ETT will not go on to have cardiac events within the follow-up time of most of the cohort studies (3–8 years), the risks of cardiac catheterisation were not insubstantial for this low-risk group.9

At the time of the review, the US task force authors identified no literature about the effect of screening on health outcomes. They noted one subgroup analysis of the Multiple Risk Factor Intervention Trial that reported that asymptomatic people with abnormal treadmill tests who received

risk factor modification advice had a lower risk of CHD mortality than those who received usual care. 9

### **Calcification of plaques**

In the natural history of CHD, atherosclerotic plaques develop within the coronary arteries. It has therefore seemed attractive to detect asymptomatic people at risk of future cardiac events by imaging these plaques in the coronary arteries. Coronary artery angiography has been the gold standard for detecting narrowing of arteries, and for a long time, the only method that enabled assessment of coronary artery plaques. However, atherosclerotic plaques in coronary arteries continually accumulate calcium in an agerelated manner in pre-existing lesions. 10 With advances in non-invasive imaging techniques, it is possible to measure coronary artery calcification (CAC) using CT. Pathological studies at autopsy have shown a strong correlation between the amount of calcium deposited and the severity and extent of the CHD.<sup>11</sup> Similarly, correlations have been demonstrated between the amount of CAC visualised by CT and the extent of atherosclerosis on coronary angiography. However, not all plaques are calcified and the most vulnerable plaques, in terms of risk of rupture leading to thrombosis and occlusion, are lipid laden and non-calcified. It also appears that vulnerable plaques can occur in isolation and in the absence of CAC elsewhere in the vascular tree. <sup>7,10,11</sup> Coronary angiography encounters the same limitations as vulnerable plaques may not result in any significant luminal narrowing, and hence is not a perfect gold standard. CAC is therefore seen as much as a marker of a person's burden of atheroma, as a marker of specific lesions. There is some evidence that coronary atherosclerosis is reversible and studies of statins in CHD have shown that, in some individuals, atheroma (as visualised by angiography) can regress with treatment. 12-16 How this regression relates to survival is not well reported.<sup>7,10,11</sup>

### **Current service provision**

There is no screening service for CHD using CT in the UK, but some private healthcare providers may offer it.

In an attempt to identify people at the highest risk of developing CHD, the various risk factors noted above have been combined in a variety of scoring systems. These are in wide clinical use in the UK as risk calculators used to predict the likelihood of

a future cardiac event in people who are currently symptom free, and are usually used for making decisions about whether to start statin therapy.<sup>3,9</sup>

In the past it has been the consensus that only those with an absolute risk per annum of 3% or more for heart attacks should be treated, but the evidence from intervention trials, along with the marked drop in the cost of statins following the arrival of generic forms, has supported a trend towards lowering the threshold.<sup>3,9,17</sup>

The risk factor assessment of greater than 30% absolute risk of CHD in the next 10 years triggers interventions to modify risk factors: blood pressure, lipids, smoking and lifestyle, if current UK guidelines are followed. It is estimated that 3% of men (aged 30–74 years) and 0.3% of women fall into this risk band (*Table 1*).

In 2006, National Institute for Health and Clinical Excellence (NICE) guidance lowered the recommended threshold to a risk of 2% per annum for CVD (10-year risk of CVD event of 20%). <sup>18</sup> Once over 50 years of age, other risk, factors play a lesser role in predicting risk, and identification of low-risk individuals is particularly difficult using current risk calculators.

As mentioned, NICE, the British Hypertension Society and the Joint British Societies have recently recommended a shift from CHD to all CVD risk estimation as this better reflects clinical practice and the pathology of the conditions.

So, there are two groups in whom screening may be beneficial: people in whom disease is already present but is asymptomatic, and people who are at a higher risk of developing CHD in the future. CT screening for CAC is detecting those in the

**TABLE 1** Percentages of men and women in England and Scotland at different levels of risk of CHD events in next 10 years

	En	England		otland
Absolute risk of CHD (%)	Men	Women	Men	Women
≥30	3	_	2	0.3
25-29	5	2	3	1
20-24	8	2	6	I
15–19	12	5	10	4

prevention of CHD in clinical practice. 17

first group, who already have evidence of pathological change. Risk factor scores identify those at high risk of developing disease. The two groups will overlap, and management may be similar, except that marked CAC may trigger referral to cardiological assessment (angiography with a view to revascularisation), in addition to other treatments such as statins.

# Imaging technology for CHD screening

Continuous cardiac movement has always made imaging the heart technically challenging. Currently, there are two non-invasive methods for the visualisation and quantification of coronary artery calcification: EBCT and multislice computed tomography (MSCT). Successful imaging of the coronary arteries requires sufficient acquisition speeds to suppress cardiac motion artefact and high spatial resolution. The early work in non-invasive cardiac imaging used EBCT, as images from conventional CT at that time were limited by motion artefact.

In EBCT, an electron beam is directed towards four tungsten targets to generate X-rays that pass through the patient to detectors. Unlike conventional CT, mechanical motion in the gantry is eliminated and short exposure times of 50–100 ms are possible. Image acquisition can be synchronised with the patient's ECG and triggered during diastole, a period of relative cardiac standstill. In the UK, the availability of EBCT is limited and the greater cost of these scanners would be a significant factor in considering their use in a screening programme.

In 1998 MSCT systems were introduced and the combination of fast rotation time and multidetector row acquisition became of particular importance for cardiac applications. Coronary arteries are complex, small structures. The average diameter of the left main coronary artery is 4 mm and to image these structures properly, in-plane and through-plane spatial resolutions of 1 mm are necessary. Through-plane (z) resolution of 0.6 mm is now possible with 16-slice CT systems, and this has improved the visualisation of calcification along the course of the coronary artery tree. These systems have also improved acquisition speeds by nearly 40-fold compared with those of single-slice CT. Newer systems using 64-slice CT coupled with intravenous contrast media may be able to detect non-calcified plaques, but are not relevant to any population screening programme.

As with EBCT, motion artefact is reduced by prospective ECG triggering or retrospective ECG gating. However, the prospectively ECG-triggered technique depends on a regular heart rate, and misregistration can occur in the presence of a cardiac arrhythmia. The ability to perform retrospective ECG overcomes the limitations of prospective ECG triggering in patients with cardiac arrhythmia.

In retrospective ECG gating, raw data are acquired in the conventional spiral acquisition mode, using a constant table-feed speed while simultaneously recording the ECG. The table-feed speed is slower than in routine spiral CT to allow for an oversampling of image data. On the basis of the recorded ECG, only the data acquired during diastole are used for image reconstruction. To improve temporal resolution further, special postprocessing reconstruction algorithms are used, and the fan beam angle is reduced to a minimum to reduce the exposure time to about 250 ms. In the presence of arrhythmia, the reconstruction interval for each individual image stack can be shifted arbitrarily within the cardiac cycle, so that reconstruction always coincides with the same interval during diastole at each level of the cardiac volume.

An unenhanced MSCT technique has been described by many groups for the sensitive detection and quantification of CAC, which has been shown to correlate accurately with the presence of coronary atherosclerosis. <sup>19</sup> A tube voltage of 120 kV is routinely applied and for most MSCT, a 100-mA tube current is used to achieve sufficient signal-to-noise levels to detect even small calcified lesions. CAC has been defined as a high-attenuation lesion above the threshold of 130 Hounsfield units (the linear attenuation coefficient) in an area of at least 1 mm<sup>2</sup>.

Quantification of the amount of calcified tissue in the coronary arterial tree has traditionally been based on a semi-quantitative score described by Agatston and colleagues.<sup>20</sup> However, more recent quantitative measures (Ca<sup>2+</sup> volume, Ca<sup>2+</sup> mass) have resulted in better results for repeatability and inter- and intra-observer variability. The greatest potential to increase accuracy, consistency and reproducibility lies in advanced software platforms that allow assessment of equivalent volume and total calcified plaque burden in terms of absolute calcium mass, based on actual scanner-specific calibration.

Until definitive results on the usefulness of coronary calcium scoring from cohort trials are available, the current role of CT coronary artery calcium measurements was summarised as follows, in the American College of Cardiology and American Heart Association expert consensus:<sup>7</sup>

- "(a) A negative CT test makes the presence of atherosclerotic plaque, including unstable plaque, very unlikely.
- (b) A negative test is highly unlikely in the presence of significant luminal obstructive disease.
- (c) Negative tests occur in the majority of patients who have angiographically normal coronary arteries.
- (d) A negative test may be consistent with a low risk of a cardiovascular event in the next 2–5 years.
- (e) A positive CT confirms the presence of a coronary atherosclerotic plaque.
- (f) The greater the amount of calcium, the greater the likelihood of occlusive CAD, but there is not a 1-to-1 relationship, and findings may not be site specific.
- (g) The total amount of calcium correlates best with the total amount of atherosclerotic plaque, although the true 'plaque burden' is underestimated.
- (h) A high calcium score may be consistent with moderate to high risk of a cardiovascular event within the next 2–5 years."

The first statement could be challenged on the grounds that a negative CT result does not exclude the presence of vulnerable plaques; it depends on how one defines 'very unlikely'."

A screening programme using MSCT technique would be relatively simple and convenient for the patient, who needs only to lie in the CT scanner for approximately 10 minutes. No special preparation is required before the test, and there is no restriction on the types of medication taken before or during the test. The patient is asked to hold his or her breath for 10–30 seconds, depending on heart rate and the CT scanner type. The total door-to-door time is approximately 15 minutes.

#### **Radiation dose**

The quoted radiation dose during cardiac CT varies considerably in the literature, as a result of variations in imaging parameters and the lack of standardised protocols. It has been estimated that the lifetime risk of developing cancer attributable to all diagnostic X-rays is 0.6-1.8%. In the UK this equates to up to 700 cancers per year. It is imperative to obtain a radiological diagnosis with the lowest radiation dose that is reasonably achievable [the 'as low as reasonably achievable' (ALARA) principle]. Compared with chest X-ray, CT results in exposure to higher radiation doses.

In a screening programme the balance between image quality and radiation dose is particularly important. An effective radiation dose of approximately 1 mSv has been suggested for a prospectively ECG-triggered four-slice CT using a tube voltage of 120 kV, which compares favourably with a catheter-based coronary angiogram at 4–5 mSv (chest X-ray is approximately 0.1 mSv; mammogram 0.4 mSv).

However, retrospective ECG-gated imaging is associated with a higher radiation exposure owing to continuous X-ray exposure and overlapping of data acquisition. New techniques are being developed to reduce the amount of redundant radiation that does not contribute to image generation.

# Screening programme requirements

# Further investigation of those who screen positive

If CT screening for heart disease was added to the assessment of risk of CHD by standard risk factor scoring, then there could be two approaches.

- The presence of CAC would be taken simply as a marker of significant arterial disease and treatment started without further investigation.
- The presence of CAC, or perhaps of more severe levels of it, might be taken as an indication for further investigations, which might be angiography with a view to revascularisation, or possibly less invasive tests such as exercise ECG. However, it is likely that screening for CAC would lead to an increase in the numbers referred for invasive angiography.

# Interventions for those screened positive

Primary preventive interventions for CHD focus on modifying risk factors by lifestyle modification (diet, exercise, smoking cessation). However, there is good evidence for the use of medications to modify some of the risk factors, in particular statins for lowering lipids.

### Hyperlipidaemia Lifestyle change

Lifestyle change has been demonstrated to be effective in reducing cholesterol under the strict conditions of an RCT. The difficulty has been to sustain change in the general population. A review by Tang and colleagues<sup>23</sup> showed that in free-living populations, dietary adherence was poor and total cholesterol was lowered by only a few

per cent. An HTA monograph<sup>24</sup> reviewing the role of statins noted that dietary change could sustain cholesterol reductions of 0.05–0.3 mmol l<sup>-1</sup>. The authors estimated that this reflects a reduction in mortality of 200–6000 deaths, but recognised that the gains may only be for those who are motivated and achieve significant cholesterol change.

### **Drug treatment**

Trials of primary prevention support the effectiveness of therapies to reduce lipids, with no evidence of a lower threshold below which no additional benefit is gained. The difference is that the absolute risk of a cardiac event is low in those with lower lipid levels. <sup>3,9,17</sup> Substantially more people fall into the lower risk categories and cost-effectiveness and safety then become issues.

Current UK guidance from NICE on the use of statins<sup>18</sup> is to target those with greater than 20% absolute 10-year CVD risk with treatment and lifestyle advice to modify risk factors, a recent change that has been reflected in the guidelines for treatment issued by a variety of UK organisations.

### Hypertension

Blood pressure reduction in hypertension reduces cardiovascular and all-cause mortality in the primary preventive setting. The important role of hypertension in cardiovascular disease mortality has recently been summarised in "Easing the pressure: tackling hypertension", produced jointly by the Faculty of Public Health and the National Heart Forum.<sup>25</sup>

### Lifestyle change

A review by NICE for its hypertension guideline (2004) supported the role for lifestyle interventions in the reduction of blood pressure, recommending lifestyle advice as an initial step in the care of people with hypertension<sup>26</sup> (*Table 2*).

### **Drug treatment**

In the UK, guidelines from both NICE and the UK Hypertension Society support two categories of hypertensive patient who should be treated with drug therapy:

- those with blood pressure 160/100 mmHg or higher
- those with blood pressure 140/90 mmHg or higher and who have a raised cardiovascular risk (10-year risk of CVD event of 20% or more).

The target of therapy is to reduce blood pressure to below 140/90 mmHg, increasing or adding treatments as necessary.

**TABLE 2** Effects of lifestyle interventions in hypertension (aggregated trial results)<sup>26</sup>

Lifestyle intervention	Average reduction in systolic and diastolic blood pressure (mmHg)	Percentage who achieve a reduction in systolic blood pressure of 10 mmHg or more
Healthy, weight-reducing diet	5–6	40
Regular aerobic exercise	2–3	30
Combined diet and exercise	4–5	25
Relaxation techniques	3–4	33
Alcohol within recommended limits	3–4	30
Salt reduction	2–3	25

#### Other drug interventions

Even among hypertensive patients, the benefits of aspirin did not outweigh the harms from haemorrhage, and showed no evidence of reduction in all-cause or cardiovascular mortality. Evidence for warfarin or clopidogrel is even less robust in the setting of primary prevention.<sup>27</sup>

### General lifestyle modification

The Cochrane Collaboration has published a series of reviews examining the evidence for primary preventive actions in CHD.<sup>28–32</sup> Interventions to increase physical activity show some moderate success in sustaining activity and modifying risk factors, although no review has been conducted to assess the impact on cardiovascular outcomes. A review of the recently popular diet trend of 'low glycaemic index' diets showed only weak evidence of impact on risk factors for CHD including cholesterol. Most of the trials were short term and none considered long-term cardiovascular end-points. Dietary advice to reduce or modify fat and cholesterol intake, in studies of over 24 months, does support a small but potentially important reduction in cardiovascular events.<sup>30</sup> This supports the role of lifestyle advice in groups where pharmacological intervention is not recommended or economically viable. A review of the role of omega 3 fats in preventing CHD did not find any evidence to support a cardioprotective effect.31

### Multiple risk factor modification strategies

A Cochrane review in 2005<sup>28</sup> examined the role of multiple risk factor modification in primary prevention of CHD and found 18 trials of greater than 6 months' duration. Various educational and counselling interventions were included, and in some studies these were used in combination with pharmacological interventions. Changes in blood

pressure, cholesterol and smoking were observed in the groups receiving multiple risk factor modification interventions. However, total and cardiac mortality were not reduced. In hypertensive patients, there was some evidence of an impact on mortality.<sup>28</sup>

## Current uptake of interventions for primary prevention

The level of uptake of guidelines and the degree to which treatment of the appropriate clinical groups is achieved in current practice have been poorly studied. There is little evidence about uptake of risk factor modification in clinical practice. Even the uptake and use of drug treatments are not well documented in the literature. There is some evidence that even in the highest risk groups (with known CHD, hypertension, diabetes) UK clinicians are not treating all those in whom the guidance would support statin therapy.<sup>3,33–35</sup> Despite the evidence for active secondary prevention in people with known CHD, a study by the Cardiac Society in 1996 [Action on Secondary Prevention through Intervention to Reduce Events (ASPIRE)] found that GP recording of risk factors was poor even in this high-risk group.<sup>36</sup>

Treatment of hypertension is known to suffer from three challenges:

- recognition of those with the condition [now subject to incentives as part of the new general medical services (GMS) contract]
- adequate treatment of those who are recognised (around 10% of people with hypertension in the UK estimated to have attained a treated blood pressure of less than 140/90 mmHg)
- adherence to treatment among those who are treated (an estimated 50–80% of those prescribed treatment for hypertension do not take all of their medication).<sup>25</sup>

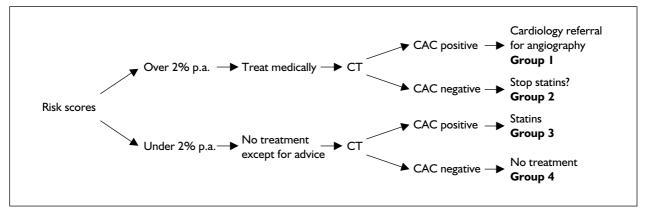


FIGURE 1 Flow diagram of the potential role of CT screening for heart disease

There do not appear to have been any studies in the published literature about the implementation of risk factor modifications in people who are at increased risk of CHD (i.e. over 20 or 30% 10-year risk).<sup>3</sup>

### **Conclusion**

In theory, CT screening for CAC could be used in different ways. It could be additional to risk factor scoring, with the aims being:

- to identify those with high scores who require further cardiological investigation
- to identify those with high risk scores who have no CAC and who might therefore not be treated. However, some patients with no CAC have high-risk, low-attenuation plaques and so a negative CAC score would probably not be grounds for not treating those with high risk scores. A normal CT scan can be followed by a heart attack
- to identify those with low risk scores but who might have CAC; but in that case, there would be no point in risk scoring.

A possible flowchart is illustrated in Figure 1.

• In group 1, who are at higher risk and are CAC positive, there may be a case for angiography to identify patients with prognostically significant disease, such as proximal (e.g. left main stem)

stenosis, whereby coronary artery bypass grafting (CABG) would be recommended even in asymptomatic patients as it improves life expectancy. There is no good evidence that percutaneous transluminal coronary angioplasty (PTCA) has prognostic benefits in stable CHD. Rather than going directly to angiography, there may be a role for exercise testing or similar non-invasive investigation; patients who do very well on ETT are unlikely to have significant proximal coronary narrowing. However, such approaches have little in the way of an evidence base.

- In group 2, there may be a reluctance to stop statins without evidence that it is safe to do so in a group that is CAC negative but currently regarded as high risk; especially as early vulnerable plaques can be especially dangerous.
- In group 3, it would seem reasonable to prescribe statins, on the grounds that CAC is an indicator of arterial disease, and that there seems to be no lower threshold below which statins are not of benefit; but other factors may be causing the atherosclerosis, and would need to be addressed.
- Group 4 would not be treated.

So, screening may affect group 1, perhaps adversely through invasive investigations, perhaps beneficially through correction of critical stenoses by angioplasty or CABG; would probably not affect group 2; may benefit group 3; and would have no effect on group 4.

# Chapter 3

### Evidence of clinical effectiveness

### Methods of the literature review

#### Literature search

Preliminary searches showed that no randomised controlled trials (RCTs) had been conducted to evaluate screening for CHD using CT. The search was therefore not restricted by study design. All primary studies evaluating CT screening for CHD were sought. To be included, the study had to include an intervention to modify risk in those who were found to have CHD.

Systematic reviews were also sought and assessed for quality. The conclusions of the systematic reviews are reported under a separate section in this chapter. A sensitive search strategy (described in full in Appendix 1), including the keywords for CHD, CT examination and mass screening, was constructed to search MEDLINE, EMBASE, Cochrane Database of Systematic Reviews, Cochrane CENTRAL Register of Controlled Clinical Trials, NHS EED, HTA database, DARE, Bandolier, Health Management Information Consortium, Research Findings Register, National Horizon Scanning Centre, Science Citation Index, Web of Science Proceedings and National Research Register. The register of projects held by the International Network of Agencies for Health Technology Assessment (INAHTA) was also checked. For completeness, the search strategy was not restricted by language; where non-Englishlanguage reports were identified, they were noted but translations were not sought. The searches were from 1994 to 2005 (unless otherwise stated in Appendix 1). A MEDLINE update was undertaken in February 2006. The bibliographies of included studies were also searched, but authors of included studies were not contacted for further information.

### **Selection of papers**

The sensitive search identified a large number of potential titles. Each title and abstract was reviewed by one of the authors (CB) to assess the relevance to this review. Two categories of titles were included for data extraction:

- for inclusion in the clinical effectiveness review
- for inclusion in the cost-effectiveness review.

The inclusion and exclusion criteria were as follows:

- screening for CHD was the principal theme of the paper
- primary research (RCT, cohort or case–control, economic analysis) or systematic review
- CT screening compared with current practice, which was taken to be risk factor scoring.

Studies evaluating the use of methods for screening for CHD other than CT were not included, nor were studies that evaluated the use of CT for other conditions, including other cardiac conditions (e.g. whole-body screening).

Relevant papers were retrieved and reviewed by two members of the review team, independently. Data extraction included details of the screening protocol, follow-up, diagnosis and participants. Information was sought about test characteristics including sensitivity and specificity. The checklists and methods described in Centre for Reviews and Dissemination (CRD) Report 4 were used for the quality assessment of studies.<sup>37</sup> Papers meeting the criteria for the review of cost-effectiveness studies are dealt with separately in Chapter 5.

### **Summary of included studies**

This review was looking for evidence that, when used as part of a screening programme, CT had an impact on CHD outcomes.

Therefore, a sensitive search strategy was used to look initially for systematic reviews from 1994 to 2005. The most recent good-quality reviews had search strategies that covered up until 2003, and therefore the search for primary research was restricted to the period from January 2004 to June 2005.

Two reviewers (CB, LB) examined the list of titles and abstracts to identify studies that would fit the criteria for inclusion. The reviewers were in agreement (kappa score 1.0) that there were no studies that met the inclusion criteria. This was consistent with the findings of the systematic

TABLE 3 Included studies

Study	Number of participants	Method of recruitment
Kondos, 2003 <sup>43</sup>	5,635 (8,855 had CT, but not all had full clinical details)	Self-referral
Shaw, 2003 <sup>44</sup>	10,377	Referral by primary care physician because of risk factors
Arad, 2000 <sup>39</sup>	1,177	Self-referral or referred by physician in response to adverts
Greenland, 2004 <sup>41</sup>	1,461	Recruited by advertising then selected because have more than one risk factor
Wong, 2000 <sup>46</sup>	926	Self-referral or referred by physician
Itani, 2004 <sup>42</sup>	6,120	Opportunistic use of CT imaging conducted for lung cancer screening
Arad, 2005 <sup>40</sup>	4,903	Population volunteers

reviews identified for inclusion, where no relevant studies were identified for the period before 2004.

There seem to be no trials examining reduction of CHD risk in people identified to be at high risk by CT screening. Therefore, the following questions were addressed to examine the current evidence base for CT screening for heart disease.

- Does CAC predict coronary outcomes?
- Does CAC add anything to risk factor scores?
- Does measuring CAC change the treatment?

### Results of additional searching

### **Predicting coronary outcomes**

EBCT has been shown to be a sensitive test for detecting coronary calcium, with reported sensitivity of around 80% compared with coronary angiography. In symptomatic patients, O'Rourke and colleagues found sensitivities of 68–100% and specificities of 21–100% with pooled data of 91% sensitivity and 49% specificity for EBCT (if one assumes that the gold standard is coronary angiography). This setting is more straightforward because coronary angiography can be legitimately performed as the standard investigation as there is a clinical indication.

The systematic literature review outlined above, and bibliographic searching of relevant published reviews, identified seven studies that assessed the association between CAC scores on CT and cardiac outcomes in asymptomatic people (Appendix 2). <sup>38–46</sup> One study was excluded <sup>45</sup> because it was limited to the diagnosis of cardiac disease in people with atypical chest pain. A further study was not available to the review team and has only been published in abstract form. <sup>38</sup>

Of the seven studies included in this review, two principal routes of recruitment were used (*Table 3*). Three<sup>39,43,46</sup> used adverts to obtain self-referrals of participants with no restriction as to risk factor profiles. Greenland and colleagues also sought self-referrals, but excluded those with a risk score lower than 10% over 8 years based on Framingham scores.<sup>41</sup> One study<sup>44</sup> restricted the study population to those referred by their physician and with a risk score lower than 10% over 8 years or "above average risk of CHD". One study used CT images obtained for lung cancer screening to assess CAC scores.<sup>42</sup> The last study recruited volunteers without symptoms from a general population.<sup>40</sup>

A total of 30,599 people participated in the included studies. *Table 4* summarises their characteristics and risk factors for CHD. All except for one study<sup>42</sup> used EBCT imagers. The study by Itani and colleagues used images from a mobile helical CT imager that had been obtained originally for the purpose of screening for lung cancer.<sup>42</sup>

### Reporting of CAC

Six studies reported sufficient information to be able to compare outcomes for those with any CAC versus those with no CAC. <sup>39–43,46</sup> In the other study, <sup>44</sup> the lowest CAC score group comprised those with a score below 10. Five studies reported CAC scores by ranges (interquartile and others); none used the same cut-offs. <sup>39–41,44,46</sup>

#### **Outcome measures**

To estimate the relative risk of coronary events for different levels of CAC, information was sought that would enable absolute numbers of people in the various risk categories to be calculated.

**TABLE 4** Characteristics of patients included in trials

Study	Age, mean ± SD (years)	Hypertension <sup>a</sup> (%)	Hypercholesterolaemia <sup>a</sup> (%)	Smokers (current/ past) <sup>a</sup> (%)	Diabetes mellitus <sup>a</sup> (%)	Family history of CHD (%)
Kondos, 2003 <sup>43</sup>	50 ± 9 (men), 54 ± 9 (women)	20	39	48	3.4	NR
Shaw, 2003 <sup>44</sup>	53 ± 10.4	44	62	40	6	69
Arad, 2000 <sup>39</sup>	53 ± 11	25	42	10	5	44
Greenland, 2004 <sup>41</sup>	$65.7 \pm 7.8$	29	18	12	NR	NR
Wong, 2000 <sup>46</sup>	54 ± 10	26	55	24	5	NR
Itani, 2004 <sup>42</sup>	61.4 ± 11.3	NR	NR	NR	NR	NR
Arad, 2005 <sup>40</sup>	59 ± 6	34	Cholesterol, mean $\pm$ SD: 224 $\pm$ 33 mg dl <sup>-1</sup>	10	6	21

<sup>&</sup>lt;sup>a</sup> Percentage of participants reporting the presence of the risk factor plus appropriate medication (Greenland directly checked blood pressure and cholesterol).
NR, not reported in published study.

Two studies reported sufficient information for allcause mortality. <sup>42,44</sup> Three reported cardiac death plus MI<sup>41,43,46</sup> and one<sup>39</sup> included revascularisation events only if they related to new-onset symptoms. *Table 5* summarises the CAC scores and outcomes.

The relative risk of cardiac events for each study was estimated first by comparing any CAC to no CAC (*Figure 2*). All five studies showed an increased risk of cardiac events among people in whom CT had identified CAC, and statistical testing for heterogeneity was not significant (p = 0.348). The overall relative risk of a cardiac event if CAC is present was estimated to be 3.5 [95% confidence internal (CI) 2.5 to 5.0]. However, there was substantial heterogeneity in the study populations, particularly in terms of risk factors assessed (*Table 4*). Sensitivity analysis, removing the one study not using EBCT, did not substantially alter the results. <sup>42</sup>

For all-cause mortality, using the largest study, by Shaw and colleagues<sup>44</sup> the relative risk was estimated to be 4.0 (95% CI 3.0 to 5.4), comparing CAC of 10 or below versus greater than 10.

Insufficient information was provided in the published studies to allow adjustment for age or other cardiac risk factors in the pooled analysis. However, adjusted data were presented in the published articles in a number of different formats.

Kondos and colleagues<sup>43</sup> reported a model incorporating the five risk factors measured (age,

smoking, hypercholesterolaemia, diabetes and hypertension) plus the presence of CAC, and found CAC to be an independent predictor of 'hard' cardiac outcomes (MI and cardiac death) with a relative risk (RR) of 10.46 (95% CI 3.85 to 28.4) after adjustment for the other five factors. The Kondos study is noteworthy for the much stronger relationship in men than in women.

Shaw and colleagues<sup>44</sup> incorporated age, gender, diabetes, family history, hyperlipidaemia, hypertension and smoking with four raised CAC levels. They demonstrated an independent association between CAC and all-cause mortality, and showed a trend towards increasing events with increasing CAC score (CAC score 11–100: RR 1.64, 95% CI 1.12 to 2.41; CAC score 101–400: RR 1.74, 95% CI 1.16 to 2.61; CAC score 401–1000: RR 2.54, 95% CI 1.62 to 3.99; CAC score >1000: RR 4.03, 95% CI 2.52 to 6.40).

Arad and colleagues' first study<sup>39</sup> looked at three different cut-offs for CAC (>80, >160, >600) in a model adjusting for hypercholesterolaemia, hypertension, diabetes and age. Again, an independent association with CAC was found and there was a trend towards an increased risk of MI or cardiac death with increasing CAC score (CAC score >80: RR 14.3, 95% CI 4.9 to 42.3; CAC score >160: RR 19.7, 95% CI 6.9 to 56.4; CAC score >600: RR 20.2, 95% CI 7.3 to 55.8).

Greenland and colleagues<sup>41</sup> found that within each stratum of the Framingham risk score (FRS) there was a gradient of association between risk of

**TABLE 5** CAC scores and outcomes

Study	Subgroups	Number screened	CAC score	Number with CAC	events	Event definition
Kondos, 2003 <sup>43</sup>	Men	4,151	None	1,086	3	MI, cardiac death (excluded
			Any	3,065	49	non-cardiac death)
	Women	1,484	None	730	2	
			Any	754	4	
Shaw, 2003 <sup>44</sup>		10,377	≤10	5,946	62	All-cause mortality
			11-100	2,044	53	
			101-400	1,432	54	
			401-1000	623	39	
			>1000	332	41	
Arad, 2000 <sup>39</sup>	All	1,172	0	293	2	MI, CABG/stent (only if for new
			I <b>_4</b>	293	1	pain), cardiac death
			5–97	293	4	
			>97	293	32	
Greenland, 2004 <sup>41</sup>	All	1,461	None	316	14	MI, cardiac death
			1–100	321	21	
			101–300	171	15	
			>300	221	34	
Wong, 2000 <sup>46</sup>		926	None	392	0	MI (no deaths occurred)
			1–15	131	0	
			16–80	131	2	
			81–270	127	3	
			>270	122	I	
Itani, 2004 <sup>42</sup>	Men	3,377	None	2,546	3	Cardiac death
			Any	831	9	
	Women	2,743	None	2,367	I	
			Any	376	3	
	All	6,120	None	4,913	33	All-cause mortality
			Any	1,207	31	
Arad, 2005 <sup>40</sup>	All	4,903	None	1,504	0.54%	Fatal and non-fatal MI (40 events),
			I-99	1,973	1.00%	CABG and percutaneous coronary
			100-399	686	5.50%	intervention (PCI) (59 events),
			>399	450	14.00%	stroke (7) and peripheral vascular disease surgery (13)

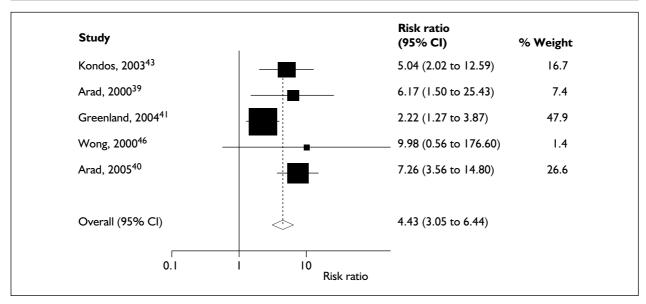
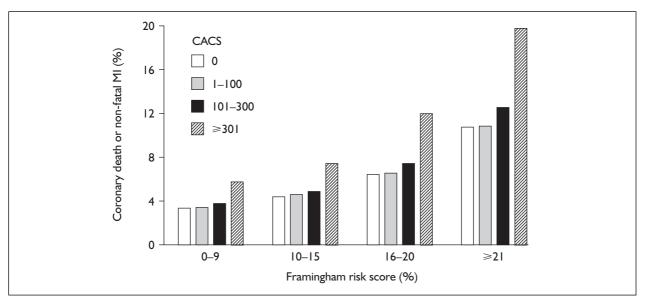


FIGURE 2 Relative risk of cardiac death or MI (both Arad studies include revascularisation) comparing any CAC with no CAC



**FIGURE 3** Predicted event rates for CHD death or non-fatal MI for Framingham risk scores.

"Predicted 7-year event rates from Cox regression model for CHD death or nonfatal myocardial infarction for categories of FRS or CACS

The rates are stratified by 4 levels of Framingham Risk Score (FRS) and 4 levels of the coronary artery calcium score (CACS). Pairwise analyses compared the highest CACS level (>300) with each of the lower levels of CACS within each FRS group. Analysis of variance with pairwise comparisons revealed a statistically significant difference between a CACS of >300 and each of the other 3 CACS groups for an FRS of >10% (p<0.001) and between a CACS of >300 and a CACS of zero for an FRS of <10% (p=0.01)."

Copyright  $\odot$  2004, American Medical Association. All rights reserved. Reproduced with permission from Greenland and colleagues (2004). 41

cardiac death and MI and CAC score (*Figure 3*). Although they report an association between FRS and all-cause mortality, no association was identified between CAC score and all-cause mortality.

Wong and colleagues<sup>46</sup> adjusted for age, gender, hypertension, hypercholesterolaemia, smoking and diabetes, and found a similar correlation as described above between CAC score and cardiovascular events (death, MI, revascularisation).

Itani and colleagues<sup>42</sup> did not present data regarding risk scores.

Arad and colleagues<sup>40</sup> reported that CAC predicted coronary events more accurately than the FRS; the area under the receiver operating characteristic (ROC) curve was 0.79 for CAC and 0.68 for FRS. They also report that CAC added value to FRS. In the lowest FRS risk group (low = expected event rate < 10% in 10 years), there were no coronary events in the first and second quintiles of CAC. In the intermediate FRS group (expected 10–20% event rate in 10 years), the event rates per year in ascending tertiles of CAC were (estimated from graph) 0.2%, 0.5% and 2.4%.

In the highest FRS group (expected event rate over 20% in 10 years) the rates in the CAC tertiles were (again from graph) 2%, 1% and 3.9%.

Two weaknesses of this study were that the composite indicator was made up about half by CABG and PTCA, and that the event rate was much lower than expected from the FRS, thereby reducing the power.

In an accompanying editorial, Grundy<sup>47</sup> comments that in the first FRS group, CAC carries more weight than FRS. He suggests that if CAC is over 100, patients could be classed as high risk; if under 50 as low risk.

Therefore, there appears to be consistent evidence that CAC correlates with risk of cardiac outcomes and that this association is independent of other recognised cardiac risk factors, in particular, age. It is less clear whether CAC score correlates with all-cause mortality.

### Adding to risk factor scores

*Figure 3* illustrates that CAC scores reveal different levels of risk of cardiac events within groups of people with the same Framingham or risk factor score, particularly where CAC is greater than 300.<sup>41</sup>

There was no significant difference with increasing CAC score among those in the lowest Framingham score categories of 0–9%, although the number of participants with CAC above 300 was small.

Current guidance supports the treatment of people whose risk of cardiac events is greater than 20% over 10 years or 2% per annum. Raggi,<sup>48</sup> using a prospective cohort, compared individuals' CAC scores with scores obtained from a large asymptomatic population used to generate ageand gender-specific CAC score percentiles based on those people with a CAC score above 0. The study found that CAC score percentile was a strong independent predictor of cardiac outcomes, and that used alone, or in combination with standard risk factors and age, it provided incremental prognostic information (ROC area under the curve values: age = 0.61; age + riskfactors = 0.71; CAC score percentile + risk factors + age = 0.84; CAC score alone = 0.82). The study also estimated that the annual risk of a cardiac event for someone over the 50th centile of CAC score for their age and gender was approximately 2%. Hence, using that score would identify a similar proportion to currently used risk score, but they would not be exactly the same people.

Becker and colleagues<sup>49</sup> also used a cohort to estimate age- and gender-specific percentiles of CAC based on calcium mass rather than Agatston score. However, at the time of publishing the authors had not reported outcome data that enabled them to assess the advantage of replacing age with CAC in the Framingham risk factor score. They identified two groups where CAC could potentially help in changing care, those where traditional risk scores result in an intermediate risk, and those over the age of 50 years. Age is a strong predictor of cardiac events, but among people over 50 years there is a wide variation in CAC scores or mass. Therefore, the authors argued that there was the potential to permit more accurate risk prediction by placing more emphasis on CAC than on age.

Hoff and colleagues<sup>50</sup> compared CAC scores with overall risk score based on traditional risk factors using a large cohort of over 30,000 asymptomatic people referred to a single medical centre for CT, to assess the correlation between risk factors and CAC score. When compared to risk scores, CAC was significantly different in each risk factor score category except between zero and one risk factor. Again, no information was available on the cardiac outcomes among the participants studied.

### Changing treatment

No studies were found that considered whether the addition of CT to measure CAC would change the management of people, compared with the use of standard risk factor assessment. Three studies have examined the impact of assessing CAC using CT on the motivation of participants to change behaviours such as smoking and modification of other cardiac risk factor.<sup>51–53</sup> First, O'Malley and colleagues<sup>51</sup> surveyed a consecutive sample of asymptomatic people who had undergone EBCT for CAC. Forty-two per cent of the sample had CAC and these people were more likely to consider themselves at increased cardiac risk. However, they found no difference in the motivation to stop smoking, or change in smoking behaviour, between those with CAC and those without.

Wong and colleagues<sup>53</sup> surveyed 560 people undergoing EBCT. They reported a change in physician-led interventions such as prescribing aspirin (RR 1.86 for being prescribed aspirin if CAC present versus no CAC) and hypercholesterolaemia medications (RR 3.45) among those with CAC. However, statistically significantly more of those people with CAC reported losing weight (RR 1.67) and decreasing fatty intake (RR 1.58). There was no significant difference in smoking cessation. Those who had CAC on CT reported increased anxiety (RR 2.73).

In an RCT by O'Malley and colleagues, 52 450 people were randomised to one of four trial arms:

- to receive CT results plus intensive case management of risk factors
- to receive CT results with normal care
- not to receive CT results plus intensive case management
- not to receive CT results and receive standard care.

Groups were similar at baseline for Framingham risk factor scores. Comparing intensive case management with usual care, O'Malley identified a statistically significant improvement in Framingham risk among those receiving intensive case management [10-year FRS mean change: -0.06% (SD 0.19) versus 0.74% (SD 0.18), p = 0.003]. When adjusting for knowledge of CAC score, along with a variety of other psychological factors, only the number of risk factors present and intensive case management had an effect on improving or stabilising projected risk. The knowledge of CAC results did not affect the ability of participants to achieve a reduction in or stabilisation of risk factors.

**TABLE 6** Summary of systematic reviews

Review	Methods	Conclusions
Pignone, 2003 <sup>9</sup>	Adequately described in report	No trials with intervention  Evidence of association between CAC and cardiac outcomes  EBCT not recommended for screening
O'Malley, 2000 <sup>54</sup>	Adequately described in report	No trials with intervention  Evidence of association between CAC and cardiac outcomes  EBCT not recommended for screening
O'Rourke, 2000 <sup>7</sup>	Adequately described elsewhere	No trials with intervention  Evidence of association between CAC and cardiac outcomes
Pletcher, 2004 <sup>55</sup>	Adequately described in report	CT vs prognosis  Meta-analysis supports independent predictive value of CAC scores but heterogeneity of studies
ICSI, 2004 <sup>56</sup>	Adequately described elsewhere	Narrative reporting of studies CT vs prognosis: supports association between CAC and cardiac events
CCOHTA, 2003 <sup>57</sup>	Adequately described elsewhere	Evidence for MSCT: one study supports similarity between EBCT and MSCT  No evidence to support role in screening asymptomatic people

### Service implications of screening

In some areas in the UK, there is insufficient CT capacity, and some patients already have to wait for non-urgent CT examinations. Were screening to be introduced, more CT machines would be needed.

# Summary of systematic reviews and planned trials

### Systematic reviews

Six systematic literature reviews were identified and are summarised in *Table 6*. All of the reviews were consistent with the findings that no trials could be found where CT (in combination with risk factor scores or alone) was used to target people to interventions with a view to assessing the impact on cardiac outcomes and all-cause mortality.

### **Additional trial information**

Three studies have explored whether CAC can be modified by statin or other drug therapies.

Raggi<sup>48</sup> describes the Beyond Endorsed Lipid Lowering with EBCT Scanning (BELLES) trial (an RCT), which assessed the effect of aggressive (atorvastatin 80 mg per day) versus moderate (pravastatin 40 mg) statin therapy on the progression of coronary atherosclerosis measured by EBCT in postmenopausal women. The results<sup>58</sup> showed that the more aggressive arm had lower cholesterol, but there was no difference in CAC progression. It was a trial but not one of screening.

Arad and colleagues<sup>59</sup> also report a trial in which one group was given atorvastatin plus vitamins C and E, and the other matching placebo. The results on total and low-density lipoprotein (LDL) cholesterol were as expected, but there was no effect on CAC progression at a mean follow-up of 4 years. Oddly, there was no significant difference in cardiac outcomes, perhaps because of relatively small numbers and a low MI (fatal and non-fatal) rate of 0.8% a year; it was the volunteer group mentioned earlier.

### **Ongoing trials**

Schmermund and colleagues<sup>60</sup> report another trial of different statin doses, this time 80 mg versus 10 mg of atorvastatin. As expected, lipid levels fell with the larger dose, but there was no difference in CAC scores at 12 months.

There appear to be ethnic differences in CAC prevalence that could affect its value as a screening tool in different populations. In a comparison of

two (relatively small; numbers 100 and 98) groups of American (Pittsburgh) and Japanese (Kusatsu) men by Sekikawa and colleagues, <sup>61</sup> the Japanese had less CAC despite having higher prevalences of the classical risk factors for ischaemic heart disease, including smoking, hypertension, total cholesterol and LDL levels.

The Multi-Ethnic Study of Atherosclerosis<sup>62</sup> trial, due to report in 2008, will provide additional information about the association between CAC, other cardiac risk factors and risk of cardiac events. The studies by Arad and colleagues were mainly in Caucasians.

### **Summary**

EBCT (and probably other forms of CT) can detect and quantify CAC. CAC predicts coronary artery events, and there is a dose-response relationship, with higher levels of CAC being associated with a higher event rate. CAC can add to the information from clinical risk scores such as the Framingham score, and could be used to shift people from intermediate to high or low risk. However, there is no evidence that knowledge of risk scores has affected outcomes. Statin treatment trials show reductions in cholesterol, but not in CAC.

# **Chapter 4**

## Economic review of CT screening for heart disease

As an introduction to the potential for cost-effective screening for and treatment of CHD, Liu<sup>63</sup> presents an analysis of the economic burden of CHD within the UK. CHD is the leading single cause of death and one of the most important causes of years of life lost before the age of 65. A societal perspective is adopted, using data from 1999. Unit-cost data were derived from the Personal Social Services Research Unit (PSSRU), NHS reference costs, the study by Gray and colleagues<sup>64</sup> of cardiac rehabilitation, and Department of Health estimates of drug costs. Health service costs included were:

•	NHS preventive activities	£12.6 million
•	GP preventive care costs	£48.2 million
•	community health care and	£74.8 million
	social services costs	
•	outpatient care	£33.3 million
•	A&E attendances	£16.5 million
•	inpatient and day-patient care	£933.3 million
•	cardiac rehabilitation services in	£28.4 million
	hospital and community facilities	;
•	drug treatment	£582.4 million

This gives a total direct NHS cost for CHD in 1999 of £1.73 billion.

Productivity losses were estimated through average annual earnings coupled with the economic activity rate, the unemployment rate, retirement ages, the number of coronary deaths and the certified incapacity days arising from CHD. The productivity losses were estimated as £2.91 billion for 1999. Informal care costs were estimated at £2.42 billion by the application of the average net hourly wage of £8.32 to informal carers below the age of 65, while the average net wage for caring services of £5.73 was applied to informal carers above the age of 65.

While the estimates of productivity losses and informal care costs would not typically be included in NHS estimates of cost-effectiveness, the estimate of the direct costs to the NHS is considerable.

Standford<sup>65</sup> presents a relatively simple analysis of the direct screening cost per individual identified with CHD, this being simulated for screening with exercise ECG, stress thallium, stress echocardiogram, positron emission tomography (PET), ultrafast computed tomography (UFCT) and cardiac catheterisation. However, he does not consider CT screening. Sensitivities and specificities for these tests are drawn from Patterson, 66 which given the lack of a gold standard for the detection of CHD in asymptomatic individuals suggests that Standford is probably in effect modelling the costeffectiveness of screening for CHD in symptomatic individuals, with sensitivity analyses for 100%, 70% and 20% prevalence of CHD. The greater the prevalence, the greater the willingness to pay for more expensive technologies with better sensitivities. However, the analysis is of limited relevance to this review. It serves as a reminder of the importance of the prevalence of CHD within the population being tested, or rather, as it would be unethical to apply a gold standard of angiography within the asymptomatic population, the importance of follow-up data as to the likelihood of a cardiac event. The costs reported in Standford<sup>65</sup> that are relevant to this review are: exercise ECG US\$292, stress echocardiography \$687, UFCT \$395 and catheterisation \$2694.

A similar approach is provided in the review article by Marwick.<sup>67</sup> This attempts to assess the cost-effectiveness of testing for CAD with stress echocardiography as opposed to exercise ECG. Tests accuracies are given in terms of sensitivities and specificities through a meta-analysis of other studies, while cost-effectiveness in terms of the cost per quality-adjusted life-year (QALY) is simulated for prevalences of CAD ranging between 20 and 100%. Similar criticisms to those made of the paper by Standford apply and the results are of limited relevance to this review. Medicare costs derived from the information provided by Marwick are exercise ECG US\$125, stress echocardiography \$286 and angiography \$2469. Note that the costs for exercise ECG and stress echocardiography are somewhat lower than those reported in Standford.

O'Malley and colleagues<sup>68</sup> present an estimate of the cost-effectiveness of screening for CHD with CT, by determining the marginal cost per additional at-risk patient identified through the addition of CT to assessment through the Framingham Risk Index (FRI). Data were obtained from 1000 participants in the Prospective Army Coronary Calcification Project, which screened army personnel between the ages of 39 and 45. Patients with known CHD or angina were excluded. 'At risk' was defined as having a greater than 1% annual risk of a cardiac event as determined by the FRI. However, the effectiveness of adding CT to the FRI was by assumption; a CAC score of 0 did not modify the patient FRI risk, while the presence of calcification was assumed to multiply the FRI risk four-fold, this applying to 17.6% of those screened. It appears that the cost per additional at-risk patient identified is based on the number of those with an FRI risk of up to 1% being identified as having calcification by CT.

The assumption of a four-fold increase in risk from calcification appears largely arbitrary, and renders the results of the modelling of hypothetical rather than of real-world interest. It also appears likely that the model will predict too many cardiac events, given that there is no offsetting reduction in the risk of an event in those identified as having no calcification. Clinical effectiveness estimates for treatment and quality of life estimates are also largely by assumption. The cost per additional at-risk individual identified is stated as \$9789, this being most sensitive to the cost of the CT and the cost of medication. The cost per QALY is stated as \$86,752. But as already noted, these values are largely hypothetical. More concrete results concern the cost of the CT examination (\$400), the cost of exercise ECG (\$400), the cost of catheterisation (\$1200) and the cost of medication (\$300 per annum). The CT cost is much higher than in the UK reference costs, where it ranges from £49 to £104.

Shaw and colleagues<sup>69</sup> synthesise much of the existing evidence, although noting that few published economic evaluations exist. To be costeffective, an imaging screening tool would be required to provide additional information over and above that of conventional risk scoring. There is also the possibility of low-cost laboratory markers emerging, such as highly sensitive C-reactive protein. Shaw and colleagues outline the elements that would contribute to the cost-effectiveness of screening in terms of the detection of true positives; that is, the patient benefits and induced costs of appropriate further testing and treatment, while also drawing attention to the potential harm from false positives. For CT, there may also be a safety issue around repeated testing. These adverse impacts will be of greater importance in populations with a lower prevalence of disease.

Shaw<sup>69</sup> anticipates that any screening test will, if positive, be followed up by at least one additional diagnostic test, this possibly reflecting likely American practice; that is, a screening test does not lead to a definite diagnosis itself. Shaw asserts that these downstream diagnostic tests are likely to account for a greater cost burden than the direct costs of screening. The cost per screen for EBCT, including labour, consumables and capital costs (details not supplied), is estimated to be similar to that for exercise ECG at around \$100 (all test costs were read from a graph; the year was not stated), each with relatively tight confidence intervals. Within this, it should be noted that the estimate for echocardiography is not greatly higher at perhaps \$140, although the upper confidence interval stretches up to perhaps \$400, which may reflect uncertainty as to the amount of specialist input required for its interpretation. Catheterisation is estimated to cost around \$2000, with upper and lower confidence limits of \$1000 and \$4750.

Intermediate outcome measures are likely to be required in any evaluation of screening for CHD, as survival and quality of life are not directly affected by the test. Extrapolating short-term proxy outcome data to changes in life expectancy presents something of a challenge. From this, Shaw and colleagues<sup>69</sup> suggest that intermediate outcome measures such as the cost to identify coronary disease or cardiac event may be appropriate. They define an intermediate outcome model using the change in death or MI rate at 3-5 years' follow-up as the outcome measure. The difference in test accuracy is projected at between 0.1 and 10%, which the authors state as appearing consistent with the range of possible outcomes noted for non-invasive imaging. Test costs were varied between \$20 and \$1000, while induced costs were varied between two and 100 times these amounts. These are combined with annual risks of MI or death for people with intermediate risk of between 0.6 and 2.0%. A cut-off for costeffectiveness of between \$250,000 and \$500,000 is stated as being reasonable, presumably because a number of life-years would be saved.

The main result of this hypothetical modelling is that tests that induce a more than 100-fold downstream cost compared with test cost appear unlikely to be cost-effective. Tests costing \$250–1000 are also stated as having to be decidedly more accurate to be cost-effective, detecting between six and ten more 'events'. Shaw and colleagues note that this is a largely hypothetical exercise that requires validation with real-world

NCEP group	I 0-year risk of cardiac event (%)					
	FRI	CAC = 0	CAC = I-100	CAC = 100-400	CAC >400	
1	13.1	2.8	12.1	22.2	27.4	
2	9.6	2.7	11.5	21.2	26.1	
3	17.8	3.7	16.0	29.3	36.2	
4-5	219	4.6	19.7	36 I	44 6	

**TABLE 7** Estimated 10-year risk of cardiac events in asymptomatic men

data. However, it appears that Shaw and colleagues confuse detecting 'events' with the detection of individuals with probable CHD that leads to the likelihood of events within the group deemed positive, even in the context of an intermediate outcomes model. Given the hypothetical nature of the modelling and the concern around the detection of 'events', the results of the modelling appear to be of questionable applicability.

Shaw and colleagues<sup>69</sup> also review the cost-effectiveness literature of screening for CHD, citing the Rumberger study reviewed below and another paper by Shaw and colleagues.<sup>70</sup> This undertook a costing study of CT screening in 676 low- and intermediate-risk asymptomatic individuals.

This is reported as incurring screening costs of \$37,620 and \$23,220 in low- and intermediate-risk patients, respectively. The cost-effectiveness of screening is reported as approaching \$500,000 per life-year in low-risk individuals, with an annual risk below 0.6%. However, cost-effectiveness ratios of \$42,339 per life-year and \$30,742 per life-year are reported for individuals with an annualised risk of 1.0% and 2.0%, respectively. The model structure and basis for these calculations is not clear.

Rumberger<sup>71</sup> evaluates the cost-effectiveness of using CT to guide statin therapy in intermediate-and high-risk groups. CT is seen as potentially adjudicating in issues of risk stratification. In this study, 214 asymptomatic American men with known lipid levels and no previous history of CHD were evaluated with the FRI and placed in one of four groups according to the National Cholesterol Education Program (NCEP) scoring system (1, 2, 3 and 4–5), this yielding the 10-year risk of a cardiac event for each group according to the FRI. The 214 men were subsequently examined by CT.

Associating the CT data from the 214 asymptomatic men with the 10-year risk of a cardiac event used a two-stage process. CAC scores were related to

maximum stenosis severity in a study of 214 patients undergoing clinically indicated arteriography. Maximum stenosis severity was related to the 10–15-year incidence of cardiac events in a study of 2400 patients undergoing clinically indicated arteriography. This linkage was used to estimate the 10-year risk of a cardiac event in the 214 asymptomatic men (*Table 7*).

The critical assumption with this is that the likelihood of a 10-year risk of a cardiac event in the asymptomatic men is the same as that in patients with clinically indicated arteriography, for a given CAC score. While this is an understandable assumption to make given the difficulties around a gold standard for tests in the asymptomatic men, it may not be warranted. Intuition suggests that the average likelihood of a cardiac event will be somewhat lower in asymptomatic than in symptomatic people for whom arteriography is indicated. Perhaps more problematic for the study, there is no obvious a*priori* reason to believe that this will affect the matrix of probabilities in *Table 7* for the different CAC scores in a predictable or symmetric manner.

Given the above risks, the only additional clinical data required are on the effectiveness of treatment. This is taken to be a 35% reduction in relative risk. The source for this is unclear, but it is similar to reductions seen in statin studies. A sensitivity analysis of 'aggressive' treatment with additional lifestyle improvements, oral aspirin and possibly antioxidant therapy is presented as yielding a 50% relative risk reduction.

The costs that are needed to populate the model are those of the CT (\$400), the costs of medication (\$1000 per annum) and the costs of cardiac events. A weighted average of the 5-year cost of stable angina (\$52,800 at 35%), MI (\$97,400 at 52%) and non-sudden cardiac death (\$27,400 at 13%) taken from the literature yields an average cost per event of \$72,600. Discounting does not appear to have been applied.

The presentation of cost-effectiveness results concentrates on NCEP groups 3 and 4–5. The total cost of testing and treatment for each of these groups is presented on the basis of:

- none being given statins:
   NCEP 3 \$1,292,280
   NCEP 4-5 \$1,589,940
- all being given statins:
   NCEP 3 \$1,839,982
   NCEP 4–5 \$2,033,461
- only CAC>100 being given statins: NCEP 3 \$1,385,105 NCEP 4–5 \$1,631,106.

Unfortunately, it is not entirely clear whether the above costs are for a cohort of 100 men across the NCEP groupings 1, 2, 3 and 4–5, or for a cohort of 100 men in each NCEP group. As Rumberger does not present the overall distribution of patients between groups and categories, again it is not possible to check this. It is also not entirely clear whether Rumberger has applied the cost of CT to all scenarios, or only the last where it is used to determine the subgroups receiving statins.

For NCEP group 3, the cost-effectiveness of all being given statins versus no treatment is stated as \$8640 per event avoided per year. The parallel figure for the cost-effectiveness of only those with a CAC score over 100 being given statins versus no treatment is stated as \$2249 per event avoided per year. It is not clear within these figures whether the FRI-derived 10-year risk of an event is used for the scenarios under which all are given statin treatment, with the CAC-derived risks being used for the scenario under which only the subgroup with a CAC score above 100 is given statins. It would be possible to apply only the CAC-derived 10-year risk of an event under all three scenarios, although the question remains as to how this relates to the FRI 10-year risk.

Rumberger<sup>71</sup> does not present the cost-effectiveness of all being given statins versus only those with a CAC score over 100 being given statins. Giving all patients statins will prevent more events, at a net cost of \$454,877 within the NCEP 3 group. Unfortunately, as Rumberger does not state the additional number of events that will avoided by giving all statins, the cost-effectiveness of this relative to only those with a CAC score over 100 being given statins cannot be calculated.

The parallel figures for all receiving statins and only those with CAC score over 100 in NCEP group 4–5 are \$7028 and \$1686. Again, the cost-

effectiveness of giving all NCEP 4–5 statins relative to only those with a CAC score over 100 being given statins cannot be calculated.

Rumberger<sup>71</sup> represents a brave attempt to assess the cost-effectiveness of CT screening for CHD. The principal difficulty with the results of Rumberger is that they rest on the relationship between the CAC score and the 10-year risk of an event in symptomatic patients in whom arteriography is indicated. The likelihood of this relationship applying in the asymptomatic population is unclear. The 10-year risk derived from these scores within NCEP subgroups is also not demonstrated to be the same as or close to that derived from the FRI, upon which the NCEP groups are defined.

Wonderling and colleagues<sup>72</sup> provide an analysis of the British Family Heart Study (BFHS). In an interesting study design, in each of 13 towns across the UK a matched pair of willing GP practices was selected for participation. One of each pair of GP practices was randomly selected for screening, and within this GP practice the male patients aged 40–59 years and their partners were randomly allocated to screening or to no screening. Those patients allocated for screening were invited to attend and their risk factor was calculated on the basis of previous medical history, smoking history, body mass index, blood pressure, cholesterol concentration and glucose concentration. Where indicated, appropriate lifestyle advice and medication were given. After 1 year the intervention group was rescreened and the comparison group invited for screening. The external comparison group, comprising all patients in GP practices not selected for the screening intervention, was viewed as the appropriate group for clinical comparisons. The internal comparison group, comprising those patients not selected for screening within the GP practices selected for the screening intervention, was viewed as the appropriate group for cost comparisons. The outcomes were the mean cost and the mean cost per 1% reduction in risk, based on the Dundee score.

Detailed resource use is provided within the paper. An average-sized four-partner practice of 7500 patients would have 11.8% eligible men which, with two-thirds having partners, would give 1500 eligible for screening per practice. For the screening, fixed costs per individual amounted to £25.84, with screening and follow-up amounting to £37.30 to give a total of £63.14. This is sensitive to assumptions as to throughput. Nursing time

amounted to 66% of this total, consumables 17%, equipment 10%, and secretarial and other support 7%.

Those in the intervention group were prescribed five more drugs per 100 individuals, but received fewer non-intervention health checks and consultations. Outpatient visits were slightly higher in the intervention group, but inpatient visits were slightly lower. These differences largely cancelled each other out, with the screened group on average costing £275 as against £216 for the unscreened group, a difference in cost of roughly the cost of the initial screen.

Cost-effectiveness was estimated as the cost per 1% reduction in coronary risk score as calculated by the Dundee score. For men, the average difference

in coronary risk between the intervention group and the comparison group was 13%. For women, the parallel difference was 10%. The direct programme costs were reasonably tightly estimated, being £66 and £57 for men and women, respectively. However, much greater heterogeneity was observed in the overall cost differences between groups, being £77 (95% CI £29 to 124) for men and £13 (-£48 to £73) for women. This yields a cost-effectiveness in terms of direct programme costs of £5-6 for a 1% reduction in coronary risk, with an average of £5.26 across men and women. Given the difference in downstream cost estimates between men and women, the overall cost per 1% reduction in risk for men is around £6 for men, but only a little over £1 for women, to give an average of £4.30.

# **Chapter 5**

# Cost-effectiveness considerations and the ideal data set

T screening is not the only means of ensuring Ithat more patients receive care for suspected but asymptomatic CHD. The simplest means of achieving this is to lower the risk score required for treatment, as NICE appears likely to recommend and as is incorporated in the above. This ensures that more people receive appropriate medical treatment, but also necessarily means that more people receive possibly inappropriate medical treatment as there will be a higher number of false positives. However, given the lack of a gold standard for the detection of CHD in asymptomatic individuals, this lowering of the index of suspicion is more with regard to the likelihood of patients deemed positive benefiting from treatment than with regard to the actual diagnosis of CHD.

This underlines that any trial aiming to assess the cost-effectiveness of screening for CHD in asymptomatic individuals with whatever technology will be a joint test of:

- the screening technology
- current protocols for treatment
- the effectiveness of treatment.

In the absence of a gold standard it is not possible to assess the cost-effectiveness of screening for CHD in asymptomatic individuals in isolation.

CT may detect CHD that is associated with calcification at an early stage, long before symptoms develop, or can be provoked by, for example, exercise ECG testing. However, the cost-effectiveness of medication in early asymptomatic CHD is unclear. The West of Scotland Coronary Prevention Study (WOSCOPS)<sup>73</sup> showed that statins are effective in primary prevention, but at a cost per life-year gained that was probably not affordable then. Even with statin prices dropping, it is unlikely that treating a risk of 1.5% per annum would be approved by NICE.

CT may miss CHD that is not associated with calcification. As noted in the clinical effectiveness section, lipid-laden, non-calcified plaques can occur in isolation and in the absence of CAC elsewhere in the vascular tree. These plaques are noted as the most vulnerable in terms of the risk of rupture leading to thrombosis. The progression of calcification in asymptomatic individuals to either an event or symptomatic CHD that would be picked up within the healthcare system and treated is not clear. Similarly, the cost-effectiveness of treating asymptomatic individuals with calcification is also not clear. A similar effect within CT screening may be possible through the raising of the CAC score required for treatment.

It could be envisaged that for a screening programme, CT examination could replace the conventional risk system. Instead of being called to primary care for risk assessment, people at a certain age could be invited to secondary care for CT. Those with high CAC levels would then be referred for cardiological investigation to determine whether angioplasty or CABG was indicated (although since there are no trials in asymptomatic people, such interventions would be based on reasonable extrapolation rather than evidence). The investigative pathway might involve exercise ECG or other non-invasive investigation to detect stenosis or otherwise prioritise people for angiography, but this would require further research. Exercise testing is only positive when arterial disease restricts blood flow, and hence is not suitable as a screening tool for early disease. Those with medium CAC could be given statins; those with low CAC would be given lifestyle advice. Figure 4 shows the possible pathways.

However, rather than abandon risk scoring, current thinking appears to be to retain this but possibly add CT to this risk scoring, to risk stratify patients more accurately for follow-up treatment. The risk scoring of the Joint British Societies Risk Prediction Chart splits patients into three groups: high, medium and low risk of an event. The costs and potential effects of adding CT or ECG testing in these groups will differ.

• In the high-risk group, CT could be used as part of a work-up, with or without other tests such as exercise ECG, as a prior test to

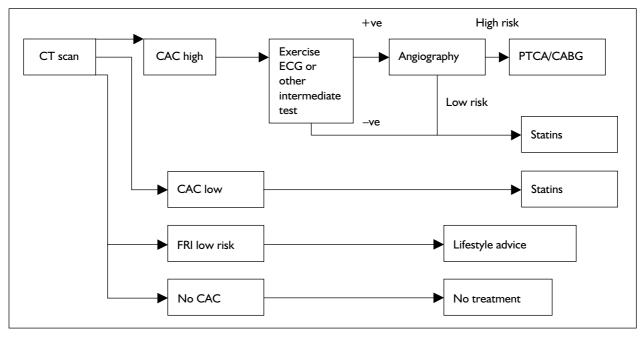


FIGURE 4 Possible pathways of care based on CAC

angiography and possible revascularisation by PTCA or CABG; that is, as an additional test to rule out the expense and possible risk associated with angiography. However, in some patients there may be restrictions in the vessels without calcification, in which case CT may wrongly rule out those in whom PTCA is appropriate, and who may be picked up by exercise ECG. Conversely, there would be a danger of this group having invasive procedures and revascularisation despite being asymptomatic.

- In the intermediate-risk group, current practice is likely to be to recommend medical treatment. CT could be used to confirm the need for this medical treatment; that is, to rule it out in those with low CAC scores. However, since CAC scoring may be negative in people with noncalcified but vulnerable plaques, absence of CAC may not change management in this group. It is also possible that the results of CT may indicate a worse prognosis than originally suspected from the simple risk scoring. In this case, the CT result could be used to rule in further testing with a view to possible angiography. Intuition suggests that this may be the main impact of additional testing within a screening programme: identifying those at medium risk who are really at higher risk, and would otherwise be missed and may go on to an unsuspected event.
- In the low-risk group, CT could be used to confirm that medical treatment is currently not

appropriate, but this would probably not be cost-effective. However, they will be low risk and large numbers would need to be studied for many years to be sure that it was safe to have no treatment.

Figure 5 outlines the pathways of care based on the FRL

The main point to note is if the current risk scoring system stratifies patients reasonably accurately, the likely costs and benefits from adding CT will differ between those deemed to be at high, medium and low risk. For instance, if the current thinking is to add CT assessment to risk scoring, this may be cost-effective in the intermediate-risk group but not in the low-risk group.

To assess the cost-effectiveness of screening with combined risk scoring and CT, the ideal data set would be similar to that of the Rumberger study:

- the association between the risk score and the CAC score (i.e. initial patient distribution)
- the likelihood of a patient within each cell being identified as symptomatic CHD before an unforeseen event, and treated for CHD
- the likelihood of an event within each cell of the patient distribution if left untreated (events would ideally be differentiated by severity, type of event and its effect on quality of life)
- the effectiveness of treatment within each cell of the patient distribution.

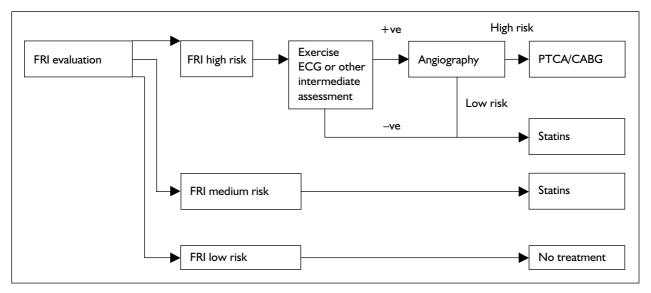


FIGURE 5 Pathways of care based on the FRI

An RCT could be envisaged with one arm being risk scored, while the other arm would be risk scored and have CT. This would yield the initial patient distribution. Follow-up of the arm that was only risk scored and treated accordingly could be used to yield the likelihood of a risk-scored patient deemed not to be at risk and not treated medically having an unforeseen event.

A difficulty may arise in estimating the likelihood of an event for patients left untreated within each cell of the CT-scanned arm of the trial. Ethical considerations are likely to mean that treatment cannot be withheld from certain higher risk cells of patients, or placebo given. Within these cells of the patient distribution in the CT arm of the trial, only the likelihood of an event with treatment would be available. The likelihood of an event without treatment would probably have to be inferred from this and estimates of treatment effectiveness from patients in clinical trials that were not differentiated by CAC score.

For the remaining cells of the patient distribution within the CT arm of the trial, it may be ethical to withhold treatment. But to evaluate the value of CAC scoring on treatment options, these would need to be split into treatment and no-treatment arms. Again, to the extent that long-term treatment of the asymptomatic individual has possible side-effects, ethical problems in treating these patients may also arise. If so, further assumptions as to the effectiveness of treatment in these treatments would have to be made from patients in clinical trials that were not differentiated by CAC score. However, if CAC

scoring cannot be used to differentiate treatment within a trial, there would be no value or point to such a trial. It seems less likely that ethical considerations would bar the treatment of these individuals.

As a consequence, a trial similar to that of the BFHS could be envisaged. The BFHS split GP practices into those not performing screening and those performing screening, and further split the patients within the practices performing screening into those invited and those not. A parallel trial could be envisaged, but with all practices involved performing screening based on risk scoring. CT scanning could be added to all practices, or it could be the additional element differentiating practices and patients within these practices. The critical point is that patients would have to be split between current practice based on the risk scoring and treatment options as permitted by CAC scores, with treatment according to CAC scores being similarly split.

This again underlines the difficulties that arise from the lack of a gold standard in the asymptomatic patient. There is no formal testing of the accuracy of testing. Any trial will be a joint test of the test accuracy, the patient pathway and the effectiveness of treatment. There are various possible permutations of tests. This also applies to the possible treatment routes, given that a new test is being applied. Not all permutations could be explored, and decisions would have to be made as to the patient testing, referral and treatment pathways that would be examined.

A further difficulty arises in terms of the outcome measure. Estimating the impact on the likelihood of adverse events would require a long-term trial. The BFHS survey circumvented this by measuring the impact on the risk score. This was appropriate for the BFHS survey, but would not be appropriate in a trial aiming to assess the value of the CAC score relative to the more traditional risk scoring.

If risk stratification affects patient management and patient behaviour, this will affect patient outcomes and costs. To the extent that a screening test increases the sensitivity of diagnosis, this may potentially:

- increase the costs and potential adverse events arising from appropriate further testing of higher risk asymptomatic individuals
- slow CHD progression through the appropriate early treatment of higher risk asymptomatic individuals, avoiding possibly more costly and risky treatment as symptoms develop and these individuals are picked up in the healthcare system
- reduce the incidence of unforeseen events associated with CHD through the appropriate treatment of higher risk asymptomatic individuals, and avoid the costs associated with these adverse events.

If a screening test increases the specificity of diagnosis, this may potentially:

- reduce the costs and potential adverse events arising from inappropriate further testing of lower risk asymptomatic individuals
- reduce the adverse events associated with the inappropriate treatment of lower risk

asymptomatic individuals, and avoiding the costs associated with these adverse events.

The relative importance of the sensitivity and specificity of the test will depend on the prevalence of CHD in the group or groups being tested. Although this is not directly observable in the testing of asymptomatic patients, to the extent that risk stratification is meaningfully separating patients it would be anticipated that the prevalence of CHD in those deemed at lower risk would be similarly low. This may increase the importance of having a high specificity within this group, and so altering the index of suspicion to require a higher CAC score for further referral or treatment.

Patients currently present to their GP and may be assessed on an ad hoc basis according to their risk factors. CT could be added to the risk assessment currently undertaken, as a diagnostic tool available to the GP. It is not immediately apparent that this group of patients necessarily parallels that which would be called in a formal population-based screening programme. As a consequence, the appropriate index of suspicion for testing in the population-based screening programme may not parallel that which should be applied by GPs in testing presenting patients. Similarly, within the group(s) called for screening, the relative importance of better sensitivity over better specificity will be dependent on the prevalence of CHD in the group(s) in question, in addition to the quality of life and cost aspects of the above bulleted points. In terms of cost-effectiveness, the significance of the safety of repeated CT will also depend on the prevalence of CHD in the group(s) screened; that is, the number of people exposed to CT scanning with its small associated radiological risks who are CHD free.

# Chapter 6

# Discussion

# **Summary of findings**

CT can detect calcification of the coronary arteries in people with no symptoms at all, many of whom would be at low risk when assessed by traditional scoring systems. So CT can add value to risk scoring. The more extensive the calcification, and the higher the CAC score, the higher the risk. Treatment, most notably with statins, can reduce the risk.

However, CT will miss many of the most dangerous patches of arterial disease (dangerous in the sense of being liable to rupture and lead to a coronary thrombosis and MI) because they are not calcified. Calcification takes time to appear and in effect represents stabilisation of the plaque. However, calcification is indicative of arterial disease and hence of the presence of unstable plaques elsewhere. The converse also applies: arteries with calcified plaques may have normal blood flow with little risk of thrombosis.

The value of the additional information is uncertain. It would depend on how much better CAC score was than a clinical risk score such as Framingham or Sheffield, and then on how many patients would be treated who would not otherwise have been, and then on how successful that treatment was in reducing events. Success would depend on both efficacy (known) and compliance. It might be thought that seeing disease in one's artery would improve compliance, but this was not the case in the studies reported in Chapter 2.

In the highest risk group, it is unlikely that a low CAC score would lead to the stopping of statins. So CT screening would not affect treatment and would not be worthwhile, except that a high CAC score may lead to further investigation that may or may not be of benefit. All of the patients being investigated would have had their risk reduced by statins (and other treatments, such as antihypertensive agents, when appropriate).

In lower risk groups, when the risk score is lower than the 'statin threshold', then the value of CAC would be that a high score could lead to treatment. So the greatest value of CT may be in triage of those at intermediate risk by conventional scores.

# **Discussion**

CT screening for asymptomatic heart disease has understandable appeal because risk-scoring systems are unsatisfactory, as they cannot identify all those who are going to have cardiac events. They can identify those at high risk, but such people represent a small proportion of the population, and most heart attacks occur in the much larger low-risk group.

Ramachandran and colleagues showed that while mean scores showed good correlations with events, there was wide overlap in scores between those who had events and those who did not.<sup>74</sup>

The appeal of screening to the public is not restricted to heart disease. Schwartz and colleagues carried out a survey of the American public's views on cancer screening, including whole-body CT screening. Only 27% thought there might be any disadvantages, and most of those thought only of discomfort during the procedure or anxiety. The public enthusiasm for CT screening may reflect the marketing of CT by commercial organisations. Concern has been raised in the USA about the ethics of providing CT screening in response to public demand. The Picano Treported that,

"Informed consent for radiological examinations is often not sought, and even when it is, patients are often not fully informed, even for considerable levels of radiation exposure and long-term risk."

The article notes that "radiological examinations confer a definite (albeit low) risk of cancer", and Picano provides a diagram indicating that CT of the chest gives a radiation dose equivalent to about 400 chest X-rays and an additional lifetime cancer risk of about (estimated from graph) 1 in 4000. Admittedly, this may be low compared to the risk of heart disease.

# Does screening for heart disease using CT meet the NSC criteria?

The UK NSC criteria for evaluating screening programmes were adapted from the WHO criteria

published in 1966. The criteria are published on the NSC website.<sup>78</sup>

This section applies the 22 criteria to CT screening for heart disease and summarises the evidence presented in the previous chapters. The criteria are numbered, and the reviewers' view on the extent to which the criteria are satisfied is appended after each criterion. Not all are applicable.

# The condition

- 1. The condition should be an important health problem Fully met.
- 2. The epidemiology and natural history of the condition, including development from latent to declared disease, should be adequately understood and there should be a detectable risk factor, disease marker, latent period or early symptomatic stage

  Partially met. The presence of CAC represents a detectable sign of disease in people who are asymptomatic, and who are at higher risk. But some people at high risk will be CAC negative.
- 3. All the cost-effective primary prevention interventions should have been implemented as far as practicable Primary prevention requiring lifestyle changes, particularly to diet and smoking, are inadequately implemented, but largely because of widespread non-compliance among the population. Statins are being used, but mainly for secondary prevention, although increasingly they may be used for primary prevention among those at higher risk.

  Partially met.
- 4. If the carriers of a mutation are identified as a result of screening, the natural history of people with this status should be understood, including the psychological implications

  Not applicable.

# The test

- 5. There should be a simple, safe, precise and validated screening test
  - CT screening is not simple; the radiation dose is high enough to cause concern and measurement of CAC is imprecise. However, the test is validated in the sense that high levels correlate well with risk of events. Partially met.
- 6. The distribution of test values in the target population should be known and a suitable cut-off level defined and agreed
  - Not yet met. A suitable cut-off level remains to be agreed.

- 7. The test should be acceptable to the population

  Not yet known. The concept of screening may
  be attractive, but once people have been
  warned of the possible risk from radiation, it
  may be less acceptable.
- 8. There should be an agreed policy on the further diagnostic investigation of individuals with a positive test result and on the choices available to those individuals
  - Not met. There is no consensus as yet on what to do with people who have no symptoms but who are CAC positive; whether to treat all with statins, and so on, and to refer none, or whether those with an as yet undefined CAC threshold should be referred for angiography.
- 9. If the test is for mutations the criteria used to select the subset of mutations to be covered by screening, if all possible mutations are not being tested, should be clearly set out Not applicable.

# The treatment

- 10. There should be an effective treatment or intervention for patients identified through early detection, with evidence of early treatment leading to better outcomes than late treatment
  - Partially met. There are effective treatments for early stage CHD, notably the statins. Since some first events are fatal, reduction of those by earlier treatment will give better outcomes than late treatment. However, we do not have data on treatment based on CAC.
- 11. There should be agreed evidence-based policies covering which individuals should be offered treatment and the appropriate treatment to be offered
  - There are not currently any evidence-based policies on what level of CAC should be treated. It could be argued that the presence of CAC proves that disease is present, and that all should be treated. However, this may not be approved on cost-effectiveness grounds, because those with CAC will represent a wide spectrum of risk. Not met.
- 12. Clinical management of the condition and patient outcomes should be optimised in all healthcare providers prior to participation in a screening programme
  - The answer here depends on how 'condition' is defined. If it refers to all ischaemic heart

disease, then one could point to suboptimal care. For example, community thrombolysis is under-used in rural areas, and few hospitals can provide immediate angioplasty for MI. 79 If it refers to early asymptomatic disease, then it can be argued that care will not be optimised until all people above, say, 35 have had their risk scores checked and been given appropriate advice and treatment. Not met.

# The screening programme

13. There should be evidence from high-quality randomised controlled trials that the screening programme is effective in reducing mortality or morbidity

Not met; there are no trials.

14. There should be evidence that the complete screening programme (test, diagnostic procedures, treatment/intervention) is clinically, socially and ethically acceptable to health professionals and the bublic

Not met; it might well be, but there is no such evidence.

15. The benefit from the screening programme should outweigh the physical and psychological harm (caused by the test, diagnostic procedures and treatment)

Not met. There is a lack of evidence on the psychosocial effects of widespread screening; concerns over the impact of the radiation dosage, uncertainty about whom to refer for angiography and the adverse consequences of that in large numbers of asymptomatic people. One consequence of screening the coronary arteries is the incidental finding of non-cardiac lesions such as lung nodules, and liver, bone and kidney lesions. 80

16. The opportunity cost of the screening programme (including testing, diagnosis and treatment, administration, training and quality assurance) should be economically balanced in relation to expenditure on medical care as a whole (i.e. value for money)

Not met, given lack of evidence on cost-effectiveness.

17. There should be a plan for managing and monitoring the screening programme and an agreed set of quality assurance standards

Not applicable at this stage.

18. Adequate staffing and facilities for testing, diagnosis, treatment and programme management should be available prior to the commencement of the screening programme

If detection of CAC by screening resulted in more patients being referred for cardiological assessment, it is unlikely that the extra workload would be manageable. More angiograms would be required. If detection was followed only by statin treatment in primary care, the workload would be manageable. Uncertain whether met or not.

19. All other options for managing the condition should have been considered (e.g. improving treatment, providing other services), to ensure that no more cost-effective intervention could be introduced or current interventions increased within the resources available

In theory, much of the asymptomatic coronary disease is preventable by healthier lifestyles. Not met.

- 20. Evidence-based information, explaining the consequences of testing, investigation and treatment, should be made available to potential participants to assist them in making an informed choice Not yet applicable.
- 21. Public pressure for widening the eligibility criteria for reducing the screening interval, and for increasing the sensitivity of the testing process, should be anticipated. Decisions about these parameters should be scientifically justifiable to the public

Not yet applicable.

22. If screening is for a mutation the programme should be acceptable to people identified as carriers and to other family members

Not applicable.

# Summary

Using the criteria of the NSC, CT screening for heart disease in asymptomatic populations cannot be justified at present.

# Research needs

Better ways of identifying which asymptomatic people are at high risk of heart disease are needed. The research needs regarding CT screening include:

- Which form of CT should be used? Most studies have used EBCT, but recent developments include the multislice devices.
- Which measure to use: most studies use CAC scores based on the Agatston method, but others use measures of volume of calcium.
   There are also different software packages for quantifying calcification, which may give different results.<sup>81</sup>
- How should selection for CT be done? As suggested above, one possibility is that it might be used for those at intermediate risk by conventional scoring systems.
- What are the distributions of risk scores and CAC scores in asymptomatic people at different ages? What level of concordance is there between risk scores and CAC? What are the risks of cardiac events per annum for each level?
- What cut-offs should be used, first for selection for CT; and secondly, which CAC score should trigger treatment and/or further investigation such as angiography?
- Would CT screening be cost-effective, even if only for certain groups?
- Would CT screening be acceptable to fully informed people?
- A randomised trial of adding CT screening to current practice would be useful, but it might be preceded by economic modelling to estimate in which groups it would be most likely to be costeffective. For example, people with type 1 diabetes are at increased risk of ischaemic heart disease, and within the diabetes group, those with increased amounts of protein in the urine (microalbuminuria) are at highest risk. However, it might be argued that CT would not change treatment because those with diabetes should already be considered for statin therapy. A trial could be done by providing some practices with a CT screening service, and having control practices without, to see whether the additional risk stratification data influenced clinical management.

- Anand and colleagues, <sup>82</sup> from London, report CAC results in 864 patients referred for EBCT on the grounds of high risk scores, by GPs or cardiologists. From this group, 220 consecutive patients with Agatston scores over 100 were further investigated using SPECT. Abnormal SPECT findings indicating silent ischaemia from reduced flow in the coronary arteries were found in 18% of those with Agatston scores of 100–400 and in 45% of those with scores of over 400.
- Other means of selection include the metabolic syndrome as defined by WHO.<sup>83</sup> The information that is most needed is whether the use of CT screening would reduce mortality and morbidity.
- Newer forms of CT such as the multislice scanner may have a place in the assessment of symptomatic CAD. It is possible that the presence of calcification would make detection of obstruction difficult, and one role of EBCT may be to select out those not suitable for MSCT examination; but that is not really a screening issue.
- Pilot studies could also provide information on the underlying prevalences among different groups (by age, ethnicity, and co-morbidities such as diabetes), which may help to target any future screening programme.

One issue for the NSC to consider is whether RCTs are always essential. It could be argued that the value of diagnostic tests can be determined by other study designs. However, the value of screening depends not only on the information obtained from the tests, but also on whether that information leads to improved outcomes.

Another issue that would have to be addressed is how people would be selected for screening. The population to be screened would need to be defined, starting with an age threshold, and based on primary care records. The question could be expressed in a two-fold way: is there an asymptomatic group that should be screened for CAD, and if so, what role does CT have in screening?



# Acknowledgements

We thank Lynda Bain for doing the original literature searches, Pamela Royle for doing the update search and collating the references, Kaye Taylor for secretarial support and Massoud Boroujerdi for statistical advice. We are also grateful to our peer reviewers for expert advice and comments on the near-final draft, but we absolve them from any responsibility for the final product, responsibility for which rests with the Aberdeen HTA Group. They were: Professor Adrian Dixon (Cambridge, Radiology), Dr Francis Dunn (Glasgow, Cardiology) and Professor Stuart Pringle (Dundee, Cardiology).

We also thank Dr Ishay Ostfeld, who commented on behalf of the Israeli Center for Technology Assessment in Health Care, and to Nina Hakak for arranging that.

This study was commissioned by the NHS R&D HTA Programme.

# **Contribution of authors**

Corri Black (Clinical Lecturer in Public Health) drafted the protocol, conducted the review of effectiveness, undertook data extraction and contributed to the preparation of the manuscript for publication. Ewen Cummins (Health Economist) conducted the economic appraisal and the economic literature review, with input from Norman Waugh (Professor of Public Health). Shonagh Walker (Specialist Registrar in Radiology) provided expert input, summarising the technology, reading and commenting on drafts. Lynda McIntyre (Systematic Reviewer) undertook the data extraction. Graham Hillis (Senior Lecturer in Cardiology) provided methodological and expert advice throughout, reading and commenting on drafts. Norman Waugh coordinated the review and prepared the final manuscript. All authors assisted in preparing the manuscript, reading and commenting on drafts, and reading the final draft.



# References

- 1. Berry E, Kelly S, Hutton J, Harris KM, Roderick P, Boyce JC, *et al.* A systematic literature review of spiral and electron beam computed tomography: with particular reference to clinical applications in hepatic lesions, pulmonary embolus and coronary artery disease. *Health Technol Assess* 1999;**3**(18).
- British Heart Foundation. Coronary heart disease statistics 2004: Chapter 1. Mortality. URL: http://www.heartstats.org/temp/Mortalityspchapter.pdf. Accessed 15 March 2005.
- 3. Ward S, Lloyd Jones M, Pandor A, Holmes M, Ara R, Ryan A, *et al.* A systematic review and economic evaluation of statins for the prevention of coronary events. *Health Technol Assess* in press.
- 4. Tunstall-Pedoe H, Morrison C, Woodward M, Fitzpatrick B, Watt G. Sex differences in myocardial infarction and coronary death in the Scottish MONICA population of Glasgow 1985 to 1991: presentation, diagnosis, treatment and 28-day case fatality of 3991 events in men and 1551 events in women. *Circulation* 1996;93:1981–92.
- American Heart Association. Heart disease and stroke statistics update 2003. Dallas, TX: American Heart Association; 2003.
- Wallis EJ, Ramsay LE, Ul Haq I, Ghahramani P, Jackson PR, Rowland-Yeo K, et al. Coronary and cardiovascular risk estimation for primary prevention: validation of a new Sheffield table in the 1995 Scottish health survey population. BMJ 2000;320:671–6.
- O'Rourke RA, Brundage BH, Froelicher VF, Greenland P, Grundy SM, Hachamovitch R, et al. American College of Cardiology/American Heart Association expert consensus document on electronbeam computed tomography for the diagnosis and prognosis of coronary artery disease. J Am Coll Cardiol 2000;36:326–40.
- Scottish Intercollegiate Guideline Network.
   Coronary revascularisation in the management of stable angina pectoris. SIGN Publication No. 32.
   URL: http://www.sign.ac.uk/guidelines/fulltext/32/index.html
- 9. Pignone M, Fowler-Brown A, Pletcher M, Tice JA. Screening for asymptomatic coronary artery disease: a systematic review for the US Preventive Services Task Force. Rockville, MD: Agency for Healthcare Research and Quality; 2003.
- 10. Falk E, Shah PK, Fuster V. Coronary plaque disruption. *Circulation* 1995;**92**:657–71.

- 11. Guerci AD, Arad Y. Potential use of Ca<sup>++</sup> scanning to determine the need for and intensity of lipid-lowering therapy in asymptomatic adults. *Curr Cardiol Rep* 2001;**3**:408–15.
- Herd JA, Ballantyne CM, Farmer JA, Ferguson JJ III, Jones PH, West MS, et al. Effects of fluvastatin on coronary atherosclerosis in patients with mild to moderate cholesterol elevations (Lipoprotein and Coronary Atherosclerosis Study [LCAS]). Am J Cardiol 1997;80:278–86.
- 13. Jukema JW, Bruschke AV, van Boven AJ, Reiber JH, Bal ET, Zwinderman AH, *et al*. The Regression Growth Evaluation Statin Study (REGRESS). Effects of lipid lowering by pravastatin on progression and regression of coronary artery disease in symptomatic men with normal to moderately elevated serum cholesterol levels. *Circulation* 1995; **91**:2528–40.
- 14. MAAS Investigators. Effect of simvastatin on coronary atheroma: the Multicentre Anti-Atheroma Study (MAAS). *Lancet* 1994;**344**:633–8.
- 15. Nissen SE. Effect of intensive lipid lowering on progression of coronary atherosclerosis: evidence for an early benefit from the Reversal of Atherosclerosis with Aggressive Lipid Lowering (REVERSAL) trial. Am J Cardiol 2005;96:61–8F.
- 16. Waters D, Higginson L, Gladstone P, Kimball B, Le May M, Boccuzzi SJ, *et al.* The Canadian Coronary Atherosclerosis Intervention Trial. Effects of monotherapy with an HMG-CoA reductase inhibitor on the progression of coronary atherosclerosis as assessed by serial quantitative arteriography. *Circulation* 1994;**89**:959–68.
- British Cardiac Society, British Hyperlipidaemia Association, British Hypertension Society. Joint British recommendations on prevention of coronary heart disease in clinical practice. *Heart* 1998; 80:S1–29.
- 18. National Institute for Health and Clinical Excellence. TA094 Cardiovascular disease statins guidance. URL: http://www.nice.org.uk/page.aspx?o=TA094guidance
- Schoepf UJ, Becker CR, Ohnesorge BM, Yucel EK. CT of coronary artery disease. *Radiology* 2004; 232:18–37.
- 20. Agatston AS, Janowitz WR, Hildner FJ, Zusmer NR, Viamonte M Jr, Detrano R. Quantification of coronary artery calcium using ultrafast computed tomography. *J Am Coll Cardiol* 1990;**15**:827–32.

- 21. Berrington DG, Darby S. Risk of cancer from diagnostic X-rays: estimates for the UK and 14 other countries. *Lancet* 2004;**363**:345–51.
- 22. International Commission on Radiological Protection. 1990 Recommendations of the International Commission on Radiological Protection. *Ann ICRP* 1991;**21**:1–201.
- 23. Tang JL, Armitage JM, Lancaster T, Silagy CA, Fowler GH, Neil HA. Systematic review of dietary intervention trials to lower blood total cholesterol in free-living subjects. *BMJ* 1998;**316**:1213–20.
- 24. Ebrahim S, Davey SG, McCabe C, Payne N, Pickin M, Sheldon TA, *et al*. What role for statins? A review and economic model. *Health Technol Assess* 1999;**3**(19).
- 25. Maryon-Davis A, Press V, Cardiovascular Health Working Group of the Faculty of Public Health. Easing the pressure: a toolkit for developing a local strategy to tackle high blood pressure. London: Faculty of Public Health, National Heart Forum; 2005.
- 26. National Institute for Clinical Excellence. Hypertension (persistently high blood pressure) in adults. NICE Clinical Guidelines, No. CG 18. London: NICE; 2004.
- 27. Lip GY, Felmeden DC. Antiplatelet agents and anticoagulants for hypertension. *Cochrane Database Syst Rev* 2004;CD003186.
- Ebrahim S, Davey SG. Multiple risk factor interventions for primary prevention of coronary heart disease. *Cochrane Database Syst Rev* 2000; CD001561.
- 29. Hillsdon M, Foster C, Thorogood M. Interventions for promoting physical activity. *Cochrane Database Syst Rev* 2005;CD003180.
- 30. Hooper L, Summerbell CD, Higgins JP, Thompson RL, Clements G, Capps N, *et al*. Reduced or modified dietary fat for preventing cardiovascular disease. *Cochrane Database Syst Rev* 2001;CD002137.
- 31. Hooper L, Thompson RL, Harrison RA, Summerbell CD, Moore H, Worthington HV, et al. Omega 3 fatty acids for prevention and treatment of cardiovascular disease. Cochrane Database Syst Rev 2004;CD003177.
- 32. Kelly S, Frost G, Whittaker V, Summerbell C. Low glycaemic index diets for coronary heart disease. *Cochrane Database Syst Rev* 2004;CD004467.
- 33. Goff DC, Gu L, Cantley LK, Sheedy DJ, Cohen SJ. Quality of care for secondary prevention for patients with coronary heart disease: results of the Hastening the Effective Application of Research through Technology (HEART) trial. *Am Heart J* 2003;**146**:1045–51.
- 34. Rasmussen JN, Gislason GH, Abildstrom SZ, Rasmussen S, Gustafsson I, Buch P, et al. Statin use

- after acute myocardial infarction: a nationwide study in Denmark. *Br J Clin Pharmacol* 2005; **60**:150–8.
- 35. Teeling M, Bennett K, Feely J. The influence of guidelines on the use of statins: analysis of prescribing trends 1998–2002. *Br J Clin Pharmacol* 2005;**59**:227–32.
- 36. Bowker TJ, Clayton TC, Ingham J, McLennan NR, Hobson HL, Pyke SD, *et al.* A British Cardiac Society survey of the potential for the secondary prevention of coronary disease: ASPIRE (Action on Secondary Prevention through Intervention to Reduce Events). *Heart* 1996;75:334–42.
- 37. Khan KS, ter Riet G, Glanville J, Sowden AJ, Kleijnen J. Undertaking systematic reviews of research on effectiveness: CRD's guidance for carrying out or commissioning reviews. CRD Report No. 4. 2nd ed. York: Centre for Reviews and Dissemination.
- 38. Agatston A, Janowitz WR, Kaplan G, Lee D, Prashad R, Viamonte MJ, *et al.* Electron beam CT coronary calcium predicts future coronary events. *Circulation* 1996;**94**:I-360.
- 39. Arad Y, Spadaro L, Goodman K, Newstein D, Guerci AD. Prediction of coronary events with electron beam computed tomography. *J Am Coll Cardiol* 2000;**36**:1253–60.
- 40. Arad Y, Goodman KJ, Roth M, Newstein D, Guerci AD. Coronary calcification, coronary disease risk factors, C-reactive protein, and atherosclerotic cardiovascular disease events: the St. Francis Heart Study. *J Am Coll Cardiol* 2005;**46**:158–65.
- 41. Greenland P, LaBree L, Azen SP, Doherty TM, Detrano RC. Coronary artery calcium score combined with Framingham score for risk prediction in asymptomatic individuals. *JAMA* 2004; **291**:210–15.
- 42. Itani Y, Sone S, Nakayama T, Suzuki T, Watanabe S, Ito K, *et al.* Coronary artery calcification detected by a mobile helical computed tomography unit and future cardiovascular death: 4-year follow-up of 6120 asymptomatic Japanese. *Heart Vessels* 2004; 19:161–3.
- 43. Kondos GT, Hoff JA, Sevrukov A, Daviglus ML, Garside DB, Devries SS, *et al*. Electron-beam tomography coronary artery calcium and cardiac events: a 37-month follow-up of 5635 initially asymptomatic low- to intermediate-risk adults. *Circulation* 2003;**107**:2571–6.
- 44. Shaw LJ, Raggi P, Schisterman E, Berman DS, Callister TQ. Prognostic value of cardiac risk factors and coronary artery calcium screening for all-cause mortality. *Radiology* 2003;**228**:826–33.
- 45. Shivalkar B, Ozsarlak O, Boussy T, Salgado R, Parizel P, Vrints C. Multislice cardiac computer tomography is useful in the detection of coronary

- artery disease in patients with intermediate Framingham risk score. *Eur Heart J* 2004; **25**(Suppl 1):471.
- 46. Wong ND, Hsu JC, Detrano RC, Diamond G, Eisenberg H, Gardin JM. Coronary artery calcium evaluation by electron beam computed tomography and its relation to new cardiovascular events. *Am J Cardiol* 2000;**86**:495–8.
- 47. Grundy SM. The changing face of cardiovascular risk. *J Am Coll Cardiol* 2005;**46**:173–5.
- 48. Raggi P. The use of electron-beam computed tomography as a tool for primary prevention. *Am J Cardiol* 2001;**88**:28–32].
- 49. Becker CR, Majeed A, Crispin A, Knez A, Schoepf UJ, Boekstegers P, *et al.* CT measurement of coronary calcium mass: impact on global cardiac risk assessment. *Eur Radiol* 2005;**15**:96–101.
- 50. Hoff JA, Daviglus ML, Chomka EV, Krainik AJ, Sevrukov A, Kondos GT. Conventional coronary artery disease risk factors and coronary artery calcium detected by electron beam tomography in 30,908 healthy individuals. *Ann Epidemiol* 2003; **13**:163–9.
- 51. O'Malley PG, Rupard EJ, Jones DL, Feuerstein I, Brazaitis M, Taylor AJ. Does the diagnosis of coronary calcification with electron beam computed tomography motivate behavioral change in smokers? *Mil Med* 2002;**167**:211–14.
- 52. O'Malley PG, Feuerstein IM, Taylor AJ. Impact of electron beam tomography, with or without case management, on motivation, behavioral change, and cardiovascular risk profile: a randomized controlled trial. *JAMA* 2003;**289**:2215–23.
- 53. Wong ND, Detrano RC, Diamond G, Rezayat C, Mahmoudi R, Chong EC, *et al.* Does coronary artery screening by electron beam computed tomography motivate potentially beneficial lifestyle behaviors? *Am J Cardiol* 1996;**78**:1220–3.
- 54. O'Malley PG, Taylor AJ, Jackson JL, Doherty TM, Detrano RC. Prognostic value of coronary electron-beam computed tomography for coronary heart disease events in asymptomatic populations. *Am J Cardiol* 2000;**85**:945–8.
- 55. Pletcher M, O'Malley PG. Review finds coronary artery calcium score is an independent predictor of coronary events. *Evidence Based Cardiovascular Medicine* 2004;**8**:371–3.
- Institute for Clinical Systems Improvement. *Electron-beam and helical computed tomography for coronary artery disease.* No. TA 034. Bloomington, MN: ICSI; 2004.
- Canadian Coordinating Office for Health Technology Assessment. Multislice/spiral computed tomography for screening for coronary artery disease. No. 4. Ottawa: CCOHTA; 2003.

- 58. Raggi P, Davidson M, Callister TQ, Welty FK, Bachmann GA, Hecht H, *et al.* Aggressive versus moderate lipid-lowering therapy in hypercholesterolemic postmenopausal women: Beyond Endorsed Lipid Lowering with EBT Scanning (BELLES). *Circulation* 2005;**112**:563–71.
- 59. Arad Y, Spadaro LA, Roth M, Newstein D, Guerci AD. Treatment of asymptomatic adults with elevated coronary calcium scores with atorvastatin, vitamin C, and vitamin E: the St. Francis Heart Study randomized clinical trial. *J Am Coll Cardiol* 2005;**46**:166–72.
- 60. Schmermund A, Achenbach S, Budde T, Buziashvili Y, Forster A, Friedrich G, *et al.* Effect of intensive versus standard lipid-lowering treatment with atorvastatin on the progression of calcified coronary atherosclerosis over 12 months: a multicenter, randomized, double-blind trial. *Circulation* 2006;**113**:427–37.
- 61. Sekikawa A, Ueshima H, Zaky WR, Kadowaki T, Edmundowicz D, Okamura T, *et al*. Much lower prevalence of coronary calcium detected by electron-beam computed tomography among men aged 40–49 in Japan than in the US, despite a less favorable profile of major risk factors. *Int J Epidemiol* 2005;**34**:173–9.
- 62. Carr JJ, Nelson JC, Wong ND, McNitt-Gray M, Arad Y, Jacobs DR Jr, *et al*. Calcified coronary artery plaque measurement with cardiac CT in population-based studies: standardized protocol of Multi-Ethnic Study of Atherosclerosis (MESA) and Coronary Artery Risk Development in Young Adults (CARDIA) study. *Radiology* 2005;**234**:35–43.
- 63. Liu JLY. The economic burden of coronary heart disease in the UK. *Heart* 2002;**88**:597–603.
- 64. Gray AM, Bowman GS, Thompson DR. The cost of cardiac rehabilitation services in England and Wales. *J R Coll Physicians Lond* 1997;**31**:57–61.
- 65. Stanford W. Screening of coronary artery disease: is there a cost-effective way to do it? *American Journal of Cardiac Imaging* 1996;**10**:180–6.
- 66. Patterson RE, Eisner RL, Horowitz SF. Comparison of cost-effectiveness and utility of exercise ECG, single photon emission computed tomography, positron emission tomography, and coronary angiography for diagnosis of coronary artery disease. *Circulation* 1995;**91**:54–65.
- 67. Marwick TH. Cost-effectiveness of stress echocardiography for assessment of coronary artery disease: what we know and what we need to know. *Eur J Echocardiogr* 2000;**1**:22–31.
- 68. O'Malley PG, Greenberg BA, Taylor AJ. Costeffectiveness of using electron beam computed tomography to identify patients at risk for clinical coronary artery disease. *Am Heart J* 2004; **148**:106–13.

- 69. Shaw LJ, Raggi P, Berman DS, Callister TQ. Cost effectiveness of screening for cardiovascular disease with measures of coronary calcium. *Prog Cardiovasc Dis* 2003;**46**:171–84.
- Shaw LJ, Callister TQ, Raggi P. Establishing cost effective thresholds for coronary disease screening: a predictive model with risk factors and coronary calcium. *Circulation* 2001;104:478–9.
- Rumberger JA. Cost effectiveness of coronary calcification scanning using electron beam tomography in intermediate and high risk asymptomatic individuals. *J Cardiovasc Risk* 2000; 7:113–19.
- 72. Wonderling D, McDermott C, Buxton M, Kinmonth A-L, Pyke S, Thompson S, *et al.* Costs and cost effectiveness of cardiovascular screening and intervention: the British Family Heart Study. *BMJ* 1996;**312**:1269–73.
- Shepherd J. Economics of lipid lowering in primary prevention: lessons from the West of Scotland Coronary Prevention Study. *Am J Cardiol* 2001; 87:19–22B.
- 74. Ramachandran S, French JM, Vanderpump MP, Croft P, Neary RH. Using the Framingham model to predict heart disease in the United Kingdom: retrospective study. *BMJ* 2000;**320**:676–7.
- 75. Schwartz LM, Woloshin S, Fowler FJ Jr, Welch HG. Enthusiasm for cancer screening in the United States. *JAMA* 2004;**291**:71–8.
- Chan ECY. Promoting an ethical approach to unproven screening imaging tests. *J Am Coll Radiol* 2005;2:311–20.
- 77. Picano E. Informed consent and communication of risk from radiological and nuclear medicine examinations: how to escape from a communication inferno. *BMJ* 2004;**329**:849–51.
- 78. UK National Screening Committee. Criteria for appraising the viability, effectiveness and appropriateness of a screening programme. URL: http://www.nsc.nhs.uk/pdfs/criteria.pdf
- 79. Hartwell D, Colquitt J, Loveman E, Clegg AJ, Brodin H, Waugh N, *et al*. Clinical effectiveness and

- cost-effectiveness of immediate angioplasty for acute myocardial infarction: systematic review and economic evaluation. *Health Technol Assess* 2005; **9**(17).
- 80. Horton KM, Post WS, Blumenthal RS, Fishman EK. Prevalence of significant noncardiac findings on electron-beam computed tomography coronary artery calcium screening examinations. *Circulation* 2002;**106**:532–4.
- 81. van Ooijen PM, Vliegenthart R, Witteman JC, Oudkerk M. Influence of scoring parameter settings on Agatston and volume scores for coronary calcification. *Eur Radiol* 2005;**15**:102–10.
- 82. Anand DV, Lim E, Raval U, Lipkin D, Lahiri A. Prevalence of silent myocardial ischemia in asymptomatic individuals with subclinical atherosclerosis detected by electron beam tomography. *J Nucl Cardiol* 2004;**11**:450–7.
- 83. Takamiya T, Zaky WR, Edmundowics D, Kadowaki T, Ueshima H, Kuller LH, *et al.* World Health Organization-defined metabolic syndrome is a better predictor of coronary calcium than the adult treatment panel III criteria in American men aged 40–49 years. *Diabetes Care* 2004;**27**:2977–9.
- 84. Sullivan CJ, Fisher BT, Bagai J, Chomka EV, Devries SR, Hoff JA, *et al.* Coronary artery calcium screening by electron beam computed tomography: a four year follow-up for coronary events. *Circulation* 1998;**98**(Suppl S):656.
- 85. Raggi P, Callister TQ, Cooil B, He ZX, Lippolis NJ, Russo DJ, *et al.* Identification of patients at increased risk of first unheralded acute myocardial infarction by electron-beam computed tomography. *Circulation* 2000;**101**:850–5.
- 86. Raggi P, Cooil B, Callister TQ. Use of electron beam tomography data to develop models for prediction of hard coronary events. *Am Heart J* 2001;**141**:375–82.
- 87. Yang T, Doherty TM, Wong ND, Detrano RC. Alcohol consumption, coronary calcium, and coronary heart disease events. *Am J Cardiol* 1999; **84**:802–6.

# Appendix I

# Search strategy

The following search terms were used to identify relevant articles.

# MEDLINE search strategy 1966–2005

Updated to 8 June 2005.

- 1 MESH exp myocardial ischemia or exp coronary disease or exp angina pectoris or exp exp coronary arteriosclerosis or exp coronary stenosis or exp coronary thrombosis or exp coronary vasopasm or exp myocardial infarction or exp myocardial stunning or exp ischemic preconditioning, myocardial
- 2 OR Textwords coronary heart disease OR coronary artery disease OR coronary disease
- 3 AND MESH exp Mass Screening OR Textwords screen\$
- 4 AND MESH exp computed tomography, x-ray computed or exp colonography, computed tomographic or exp tomography, spiral computed
- 5 OR CT scan\$ in title OR CT Screen in title OR comput\$ adj1 tomography in title
- 6 OR electron beam computed tomography as a keyword
- 7 Also used above CT terms with Textwords Full body screen\$ OR full-body screen\$ or whole body Screen\$ or body screen\$ or total body screen\$
  - a Above all limited to Reviews 1994-2005.
  - b Above then limited to all papers 2003–2005 inclusive.

# Update of MEDLINE (OVID) search strategy Run I February 2006

- 1. exp Myocardial Ischemia/
- 2. exp Coronary Disease/
- 3. exp Angina Pectoris/
- 4. coronary aneurysm/ or coronary arteriosclerosis/ or coronary stenosis/ or coronary thrombosis/ or myocardial infarction/ or myocardial stunning/
- 5. exp Ischemic Preconditioning/

- 6. coronary.tw.
- 7. 1 or 2 or 3 or 4 or 5 or 6
- 8. exp Mass Screening/
- 9. screen\$.tw.
- exp tomography/ or exp magnetic resonance imaging/ or exp tomography, emissioncomputed/ or exp tomography, optical/ or exp tomography, x-ray/
- 11. (ebct or ebt or ct or msct).tw.
- 12. (electron adj3 tomograph\$).tw.
- 13. (computed adj3 tomograph\$).tw.
- 14. (coronary adj10 tomograph\$).tw.
- 15. 8 or 9 or 10 or 11 or 12 or 13 or 14
- 16. 7 and 15
- 17. randomized controlled trial.pt.
- 18. random\$.tw.
- 19. 17 or 18
- 20. 16 and 19
- 21. limit 20 to yr="2005 2006"
- 22. limit 21 to english language

# EMBASE search strategy 1980–2005

Updated to 8 June 2005.

- 1 MESH exp ischemic heart disease or exp angina pectoris or exp coronary artery constriction or exp heart infarction or exp myocardial disease or exp coronary artery disease or exp coronary artery anomaly or exp coronary artery constriction
- 2 OR coronary heart disease OR coronary artery disease or coronary disease
- 3 AND MESH exp screening or mass screening OR textwords screen\$
- 4 AND MESH exp computer assisted tomography or exp computer assisted emission tomography or exp computer assisted impedance tomography or exp electron beam tomography or exp high resolution computer tomography or exp optical coherence tomography or exp single photon emission emission computer tomography or exp spiral computer assisted tomography
- 5 OR CT scan\$ in title or CT screen in Title or comput\$ adj1 tomography in title
- 6 Also used above with MESH exp whole body tomography

- 7 Exp Cardiovascular risk AND Screen\$ AND tomography\$ OR CT sc\$
  - a Above all limited to Reviews 1994-2005.
  - b Above then limited to all papers 2003–2005 inclusive.

# The Cochrane Library Issue 3 2004 (including CRD databases DARE, NHS EED, HTA)

Last updated February 2005.

- 1 All fields Coronary Artery Disease or Coronary Heart Disease or Coronary Disease
- 2 OR MESH heart diseases exp all trees
- 3 OR Ischemia exp all trees
- 4 AND all field CT screen\* or CT scan\* or computer assisted tomography
- 5 OR MESH Tomography, X-ray computed exp
- 6 OR MESH Tomography, X-Ray exp
- 7 OR Tomography Scanners Xray computed
- 8 OR computer next assisted abstract or CT abstract
- 9 AND MESH Mass screening
- 10 OR screen\*

All fields full next body next screen\* OR All fields whole next body next screen\* OR All fields body next screen\*

All fields full next body next scan\* All fields whole next body next scan\*

Searched The Cochrane Heart Group all categories

# Science Citation Index and Social Science Citation Index 1990–2004 ISI Proceedings

Updated weekly to 8 June 2005.

1 TS=(coronary SAME disease) OR (coronary SAME calc\*) OR (heart SAME disease\*) OR atherosclerosis OR (artery SAME calcification\*) OR (ischemic heart disease\*) OR (myocardial infarction\*) OR (preventive cardiology) OR (coronary risk\*) OR (artery disease\*)

- 2 AND TS=screen\* OR mass screening
- 3 AND TS=CT screen\* OR computer assisted tomography OR CT scan\* OR computed-tomography OR electron SAME tomography OR CT SAME tomography
- 4 TS=whole body screen\* OR whole body scan\* OR full body screen\* OR whole body scan\* OR complete body screen\* or complete body scan\*
- 5 AND TS=CT screen\* OR computer assisted tomography OR CT scan\* OR computed-tomography OR electron SAME tomography OR CT SAME tomography

# **EMB Reviews**

Last updated February 2005.

- 1 Coronary disease\$ OR coronary heart disease\$ OR coronary artery disease\$ OR heart disease\$ OR calcification
- 2 AND screen\$
- 3 AND CT Screen\$ OR CT scan\$ OR computed tomography

# **National Research Register**

Last updated March 2005.

1 coronary next disease OR coronary next heart next disease OR coronary next artery next disease OR calcification AND screen\* OR computed next tomography OR CT sc\*

# TRIP database 1999–2005

Last updated March 2005.

- 1 coronary AND screening
- 2 (evidence based)

# **British Heart Foundation**

Last updated June 2005.

Coronary heart disease AND statistics

# Appendix 2

# Summary of studies reviewed

Associated publications	Number of participants	Inclusion status
Sullivan, 1998 <sup>84</sup>	5,635 <sup>a</sup>	Included
	10,377	Included
	1,177	Included
Yang, 1999 <sup>87</sup>	1,461	Included
<u> </u>	926	Included
	6,120	Included
	4,903	Included
	30,599	
		Excluded: atypical chest pain
		Excluded: not available
Yang, 1999 <sup>87</sup>	1.461	Included
Shaw, 2003 <sup>44</sup>	10,122	Included
,	1,473	Included
	30,908	Included
	144	Included
	703	Included
	450	Included
	Associated publications  Sullivan, 1998 <sup>84</sup> Raggi, 2000; <sup>85</sup> Raggi, 2001 <sup>86</sup> Yang, 1999 <sup>87</sup> Yang, 1999 <sup>87</sup> Shaw, 2003 <sup>44</sup>	Sullivan, 1998 <sup>84</sup> Raggi, 2000; S Raggi, 2001 <sup>86</sup> Raggi, 1999 <sup>87</sup> Yang, 1999 <sup>87</sup> Yang, 1999 <sup>87</sup> Yang, 1999 <sup>87</sup> Yang, 1999 <sup>87</sup> Shaw, 2003 <sup>44</sup> 10,122 1,473 30,908



# Health Technology Assessment reports published to date

# Volume 1, 1997

#### No. 1

Home parenteral nutrition: a systematic review.

By Richards DM, Deeks JJ, Sheldon TA, Shaffer JL.

# No. 2

Diagnosis, management and screening of early localised prostate cancer.

A review by Selley S, Donovan J, Faulkner A, Coast J, Gillatt D.

#### No. 3

The diagnosis, management, treatment and costs of prostate cancer in England and Wales.

A review by Chamberlain J, Melia J, Moss S, Brown J.

#### No. 4

Screening for fragile X syndrome. A review by Murray J, Cuckle H, Taylor G, Hewison J.

# No. 5

A review of near patient testing in primary care.

By Hobbs FDR, Delaney BC, Fitzmaurice DA, Wilson S, Hyde CJ, Thorpe GH, *et al*.

# No. 6

Systematic review of outpatient services for chronic pain control.

By McQuay HJ, Moore RA, Eccleston C, Morley S, de C Williams AC.

# No. 7

Neonatal screening for inborn errors of metabolism: cost, yield and outcome.

A review by Pollitt RJ, Green A, McCabe CJ, Booth A, Cooper NJ, Leonard JV, et al.

# No. 8

Preschool vision screening. A review by Snowdon SK, Stewart-Brown SL.

# No. 9

Implications of socio-cultural contexts for the ethics of clinical trials.

A review by Ashcroft RE, Chadwick DW, Clark SRL, Edwards RHT, Frith L, Hutton JL.

# No. 10

A critical review of the role of neonatal hearing screening in the detection of congenital hearing impairment.

By Davis A, Bamford J, Wilson I, Ramkalawan T, Forshaw M, Wright S.

# No. 11

Newborn screening for inborn errors of metabolism: a systematic review.

By Seymour CA, Thomason MJ, Chalmers RA, Addison GM, Bain MD, Cockburn F, et al.

# No. 12

Routine preoperative testing: a systematic review of the evidence. By Munro J, Booth A, Nicholl J.

#### No. 13

Systematic review of the effectiveness of laxatives in the elderly.

By Petticrew M, Watt Í, Sheldon T.

#### No. 14

When and how to assess fast-changing technologies: a comparative study of medical applications of four generic technologies.

A review by Mowatt G, Bower DJ, Brebner JA, Cairns JA, Grant AM, McKee L.

# Volume 2, 1998

# No. 1

Antenatal screening for Down's syndrome.

A review by Wald NJ, Kennard A, Hackshaw A, McGuire A.

# No. 2

Screening for ovarian cancer: a systematic review.

By Bell R, Petticrew M, Luengo S, Sheldon TA.

# No. 3

Consensus development methods, and their use in clinical guideline development.

A review by Murphy MK, Black NA, Lamping DL, McKee CM, Sanderson CFB, Askham J, *et al*.

# No. 4

A cost–utility analysis of interferon beta for multiple sclerosis.

By Parkin D, McNamee P, Jacoby A, Miller P, Thomas S, Bates D.

# No. 5

Effectiveness and efficiency of methods of dialysis therapy for end-stage renal disease: systematic reviews.

By MacLeod A, Grant A, Donaldson C, Khan I, Campbell M, Daly C, *et al*.

#### No. 6

Effectiveness of hip prostheses in primary total hip replacement: a critical review of evidence and an economic model

By Faulkner A, Kennedy LG, Baxter K, Donovan J, Wilkinson M, Bevan G.

#### No. 7

Antimicrobial prophylaxis in colorectal surgery: a systematic review of randomised controlled trials.

By Song F, Glenny AM.

# No. 8

Bone marrow and peripheral blood stem cell transplantation for malignancy.

A review by Johnson PWM, Simnett SJ, Sweetenham JW, Morgan GJ, Stewart LA.

#### No. 9

Screening for speech and language delay: a systematic review of the literature

By Law J, Boyle J, Harris F, Harkness A, Nye C.

# No. 10

Resource allocation for chronic stable angina: a systematic review of effectiveness, costs and cost-effectiveness of alternative interventions.

By Sculpher MJ, Petticrew M, Kelland JL, Elliott RA, Holdright DR, Buxton MJ.

# No. 11

Detection, adherence and control of hypertension for the prevention of stroke: a systematic review.

By Ebrahim S.

# No. 12

Postoperative analgesia and vomiting, with special reference to day-case surgery: a systematic review.

By McQuay HJ, Moore RA.

# No. 13

Choosing between randomised and nonrandomised studies: a systematic review.

By Britton A, McKee M, Black N, McPherson K, Sanderson C, Bain C.

# No. 14

Evaluating patient-based outcome measures for use in clinical trials.

A review by Fitzpatrick R, Davey C, Buxton MJ, Jones DR.

Ethical issues in the design and conduct of randomised controlled trials.

A review by Edwards SJL, Lilford RJ, Braunholtz DA, Jackson JC, Hewison J, Thornton J.

# No. 16

Qualitative research methods in health technology assessment: a review of the literature.

By Murphy E, Dingwall R, Greatbatch D, Parker S, Watson P.

#### No. 17

The costs and benefits of paramedic skills in pre-hospital trauma care.

By Nicholl J, Hughes S, Dixon S, Turner J, Yates D.

#### No. 18

Systematic review of endoscopic ultrasound in gastro-oesophageal cancer.

By Harris KM, Kelly S, Berry E, Hutton J, Roderick P, Cullingworth J, et al.

#### No. 19

Systematic reviews of trials and other studies.

By Sutton AJ, Abrams KR, Jones DR, Sheldon TA, Song F.

#### No. 20

Primary total hip replacement surgery: a systematic review of outcomes and modelling of cost-effectiveness associated with different prostheses.

A review by Fitzpatrick R, Shortall E, Sculpher M, Murray D, Morris R, Lodge M, *et al*.

# Volume 3, 1999

# No. 1

Informed decision making: an annotated bibliography and systematic review.

By Bekker H, Thornton JG, Airey CM, Connelly JB, Hewison J, Robinson MB, *et al*.

# No. 2

Handling uncertainty when performing economic evaluation of healthcare interventions.

A review by Briggs AH, Gray AM.

# No. 3

The role of expectancies in the placebo effect and their use in the delivery of health care: a systematic review.

By Crow R, Gage H, Hampson S, Hart J, Kimber A, Thomas H.

# No. 4

A randomised controlled trial of different approaches to universal antenatal HIV testing: uptake and acceptability. Annex: Antenatal HIV testing – assessment of a routine voluntary approach.

By Simpson WM, Johnstone FD, Boyd FM, Goldberg DJ, Hart GJ, Gormley SM, *et al*.

#### No. 5

Methods for evaluating area-wide and organisation-based interventions in health and health care: a systematic review.

By Ukoumunne OC, Gulliford MC, Chinn S, Sterne JAC, Burney PGJ.

#### No. 6

Assessing the costs of healthcare technologies in clinical trials.

A review by Johnston K, Buxton MJ, Jones DR, Fitzpatrick R.

#### No. 7

Cooperatives and their primary care emergency centres: organisation and impact.

By Hallam L, Henthorne K.

#### No. 8

Screening for cystic fibrosis. A review by Murray J, Cuckle H, Taylor G, Littlewood J, Hewison J.

#### No. 9

A review of the use of health status measures in economic evaluation.

By Brazier J, Deverill M, Green C, Harper R, Booth A.

#### No. 10

Methods for the analysis of quality-oflife and survival data in health technology assessment.

A review by Billingham LJ, Abrams KR, Jones DR.

# No. 1

Antenatal and neonatal haemoglobinopathy screening in the UK: review and economic analysis.

By Zeuner D, Ades AE, Karnon J, Brown J, Dezateux C, Anionwu EN.

# No. 12

Assessing the quality of reports of randomised trials: implications for the conduct of meta-analyses.

A review by Moher D, Cook DJ, Jadad AR, Tugwell P, Moher M, Jones A, et al.

# No. 13

'Early warning systems' for identifying new healthcare technologies.

By Robert G, Stevens A, Gabbay J.

# No. 14

A systematic review of the role of human

papillomavirus testing within a cervical screening programme.

By Cuzick J, Sasieni P, Davies P, Adams J, Normand C, Frater A, et al.

# No. 15

Near patient testing in diabetes clinics: appraising the costs and outcomes.

By Grieve R, Beech R, Vincent J, Mazurkiewicz J.

# No. 16

Positron emission tomography: establishing priorities for health technology assessment.

A review by Robert G, Milne R.

# No. 17 (Pt 1)

The debridement of chronic wounds: a systematic review.

By Bradley M, Cullum N, Sheldon T.

#### No. 17 (Pt 2)

Systematic reviews of wound care management: (2) Dressings and topical agents used in the healing of chronic wounds.

By Bradley M, Cullum N, Nelson EA, Petticrew M, Sheldon T, Torgerson D.

#### No. 18

A systematic literature review of spiral and electron beam computed tomography: with particular reference to clinical applications in hepatic lesions, pulmonary embolus and coronary artery disease.

By Berry E, Kelly S, Hutton J, Harris KM, Roderick P, Boyce JC, et al.

#### No. 19

What role for statins? A review and economic model.

By Ebrahim S, Davey Smith G, McCabe C, Payne N, Pickin M, Sheldon TA. et al.

#### No. 20

Factors that limit the quality, number and progress of randomised controlled trials.

A review by Prescott RJ, Counsell CE, Gillespie WJ, Grant AM, Russell IT, Kiauka S, et al.

# No. 21

Antimicrobial prophylaxis in total hip replacement: a systematic review.

By Glenny AM, Song F.

# No. 22

Health promoting schools and health promotion in schools: two systematic reviews

By Lister-Sharp D, Chapman S, Stewart-Brown S, Sowden A.

# No. 23

Economic evaluation of a primary carebased education programme for patients with osteoarthritis of the knee.

A review by Lord J, Victor C, Littlejohns P, Ross FM, Axford JS.

# Volume 4, 2000

# No.

The estimation of marginal time preference in a UK-wide sample (TEMPUS) project.

A review by Cairns JA, van der Pol MM.

# No. 2

Geriatric rehabilitation following fractures in older people: a systematic review

By Cameron I, Crotty M, Currie C, Finnegan T, Gillespie L, Gillespie W, *et al.* 

Screening for sickle cell disease and thalassaemia: a systematic review with supplementary research.

By Davies SC, Cronin E, Gill M, Greengross P, Hickman M, Normand C.

#### No. 4

Community provision of hearing aids and related audiology services.

A review by Reeves DJ, Alborz A, Hickson FS, Bamford JM.

#### No. 5

False-negative results in screening programmes: systematic review of impact and implications.

By Petticrew MP, Sowden AJ, Lister-Sharp D, Wright K.

#### No. 6

Costs and benefits of community postnatal support workers: a randomised controlled trial.

By Morrell CJ, Spiby H, Stewart P, Walters S, Morgan A.

# No. 7

Implantable contraceptives (subdermal implants and hormonally impregnated intrauterine systems) versus other forms of reversible contraceptives: two systematic reviews to assess relative effectiveness, acceptability, tolerability and cost-effectiveness.

By French RS, Cowan FM, Mansour DJA, Morris S, Procter T, Hughes D, et al.

# No. 8

An introduction to statistical methods for health technology assessment.

A review by White SJ, Ashby D, Brown PJ.

# No. 9

Disease-modifying drugs for multiple sclerosis: a rapid and systematic review.

By Clegg A, Bryant J, Milne R.

# No. 10

Publication and related biases.

A review by Song F, Eastwood AJ,
Gilbody S, Duley L, Sutton AJ.

# No. 11

Cost and outcome implications of the organisation of vascular services.

By Michaels J, Brazier J, Palfreyman S, Shackley P, Slack R.

# No. 12

Monitoring blood glucose control in diabetes mellitus: a systematic review.

By Coster S, Gulliford MC, Seed PT, Powrie JK, Swaminathan R.

# No. 13

The effectiveness of domiciliary health visiting: a systematic review of international studies and a selective review of the British

By Elkan R, Kendrick D, Hewitt M, Robinson JJA, Tolley K, Blair M, et al.

# No. 14

The determinants of screening uptake and interventions for increasing uptake: a systematic review.

By Jepson R, Clegg A, Forbes C, Lewis R, Sowden A, Kleijnen J.

#### No. 15

The effectiveness and cost-effectiveness of prophylactic removal of wisdom teeth.

A rapid review by Song F, O'Meara S, Wilson P, Golder S, Kleijnen J.

#### No. 16

Ultrasound screening in pregnancy: a systematic review of the clinical effectiveness, cost-effectiveness and women's views.

By Bricker L, Garcia J, Henderson J, Mugford M, Neilson J, Roberts T, et al.

#### No. 17

A rapid and systematic review of the effectiveness and cost-effectiveness of the taxanes used in the treatment of advanced breast and ovarian cancer.

By Lister-Sharp D, McDonagh MS, Khan KS, Kleijnen J.

#### No. 18

Liquid-based cytology in cervical screening: a rapid and systematic review. By Payne N, Chilcott J, McGoogan E.

#### No. 19

Randomised controlled trial of nondirective counselling, cognitive—behaviour therapy and usi

cognitive-behaviour therapy and usual general practitioner care in the management of depression as well as mixed anxiety and depression in primary care.

By King M, Sibbald B, Ward E, Bower P, Lloyd M, Gabbay M, *et al*.

# No. 20

Routine referral for radiography of patients presenting with low back pain: is patients' outcome influenced by GPs' referral for plain radiography?

By Kerry S, Hilton S, Patel S, Dundas D, Rink E, Lord J.

# No. 21

Systematic reviews of wound care management: (3) antimicrobial agents for chronic wounds; (4) diabetic foot ulceration.

By O'Meara S, Cullum N, Majid M, Sheldon T.

# No. 22

Using routine data to complement and enhance the results of randomised controlled trials.

By Lewsey JD, Leyland AH, Murray GD, Boddy FA.

# No. 23

Coronary artery stents in the treatment of ischaemic heart disease: a rapid and systematic review.

By Meads C, Cummins C, Jolly K, Stevens A, Burls A, Hyde C.

#### No. 24

Outcome measures for adult critical care: a systematic review.

By Hayes JA, Black NA, Jenkinson C, Young JD, Rowan KM, Daly K, *et al*.

# No. 25

A systematic review to evaluate the effectiveness of interventions to promote the initiation of breastfeeding.

By Fairbank L, O'Meara S, Renfrew MJ, Woolridge M, Sowden AJ, Lister-Sharp D.

#### No. 26

Implantable cardioverter defibrillators: arrhythmias. A rapid and systematic review.

By Parkes J, Bryant J, Milne R.

#### No. 27

Treatments for fatigue in multiple sclerosis: a rapid and systematic review

By Brañas P, Jordan R, Fry-Smith A, Burls A, Hyde C.

# No. 28

Early asthma prophylaxis, natural history, skeletal development and economy (EASE): a pilot randomised controlled trial.

By Baxter-Jones ADG, Helms PJ, Russell G, Grant A, Ross S, Cairns JA, et al.

# No. 29

Screening for hypercholesterolaemia versus case finding for familial hypercholesterolaemia: a systematic review and cost-effectiveness analysis.

By Marks D, Wonderling D, Thorogood M, Lambert H, Humphries SE, Neil HAW.

# No. 30

A rapid and systematic review of the clinical effectiveness and cost-effectiveness of glycoprotein IIb/IIIa antagonists in the medical management of unstable angina.

By McDonagh MS, Bachmann LM, Golder S, Kleijnen J, ter Riet G.

# No. 31

A randomised controlled trial of prehospital intravenous fluid replacement therapy in serious trauma.

By Turner J, Nicholl J, Webber L, Cox H, Dixon S, Yates D.

# No. 32

Intrathecal pumps for giving opioids in chronic pain: a systematic review.

By Williams JE, Louw G, Towlerton G.

# No. 33

Combination therapy (interferon alfa and ribavirin) in the treatment of chronic hepatitis C: a rapid and systematic review.

By Shepherd J, Waugh N, Hewitson P.

A systematic review of comparisons of effect sizes derived from randomised and non-randomised studies.

By MacLehose RR, Reeves BC, Harvey IM, Sheldon TA, Russell IT, Black AMS.

#### No. 35

Intravascular ultrasound-guided interventions in coronary artery disease: a systematic literature review, with decision-analytic modelling, of outcomes and cost-effectiveness.

By Berry E, Kelly S, Hutton J, Lindsay HSJ, Blaxill JM, Evans JA, et al.

#### No. 36

A randomised controlled trial to evaluate the effectiveness and costeffectiveness of counselling patients with chronic depression.

By Simpson S, Corney R, Fitzgerald P, Beecham J.

#### No. 37

Systematic review of treatments for atopic eczema.

By Hoare C, Li Wan Po A, Williams H.

#### No. 38

Bayesian methods in health technology assessment: a review.

By Spiegelhalter DJ, Myles JP, Jones DR, Abrams KR.

# No. 39

The management of dyspepsia: a systematic review.

By Delaney B, Moayyedi P, Deeks J, Innes M, Soo S, Barton P, et al.

# No. 40

A systematic review of treatments for severe psoriasis.

By Griffiths CEM, Clark CM, Chalmers RJG, Li Wan Po A, Williams HC.

# Volume 5, 200 l

# No. 1

Clinical and cost-effectiveness of donepezil, rivastigmine and galantamine for Alzheimer's disease: a rapid and systematic review.

By Clegg A, Bryant J, Nicholson T, McIntyre L, De Broe S, Gerard K, et al.

# No. 2

The clinical effectiveness and costeffectiveness of riluzole for motor neurone disease: a rapid and systematic review.

By Stewart A, Sandercock J, Bryan S, Hyde C, Barton PM, Fry-Smith A, et al.

# No. 3

Equity and the economic evaluation of healthcare.

By Sassi F, Archard L, Le Grand J.

# No. 4

Quality-of-life measures in chronic diseases of childhood.

By Eiser C, Morse R.

#### No. 5

Eliciting public preferences for healthcare: a systematic review of techniques.

By Ryan M, Scott DA, Reeves C, Bate A, van Teijlingen ER, Russell EM, et al.

#### No. 6

General health status measures for people with cognitive impairment: learning disability and acquired brain injury.

By Riemsma RP, Forbes CA, Glanville JM, Eastwood AJ, Kleijnen J.

#### No. 7

An assessment of screening strategies for fragile X syndrome in the UK.

By Pembrey ME, Barnicoat AJ, Carmichael B, Bobrow M, Turner G.

#### No. 8

Issues in methodological research: perspectives from researchers and commissioners.

By Lilford RJ, Richardson A, Stevens A, Fitzpatrick R, Edwards S, Rock F, et al.

#### No. 9

Systematic reviews of wound care management: (5) beds; (6) compression; (7) laser therapy, therapeutic ultrasound, electrotherapy and electromagnetic therapy.

By Cullum N, Nelson EA, Flemming K, Sheldon T.

# No. 10

Effects of educational and psychosocial interventions for adolescents with diabetes mellitus: a systematic review.

By Hampson SE, Skinner TC, Hart J, Storey L, Gage H, Foxcroft D, et al.

# No. 11

Effectiveness of autologous chondrocyte transplantation for hyaline cartilage defects in knees: a rapid and systematic review.

By Jobanputra P, Parry D, Fry-Smith A, Burls A.

# No. 12

Statistical assessment of the learning curves of health technologies.

By Ramsay CR, Grant AM, Wallace SA, Garthwaite PH, Monk AF, Russell IT.

# No. 13

The effectiveness and cost-effectiveness of temozolomide for the treatment of recurrent malignant glioma: a rapid and systematic review.

By Dinnes J, Cave C, Huang S, Major K, Milne R.

# No. 14

A rapid and systematic review of the clinical effectiveness and costeffectiveness of debriding agents in treating surgical wounds healing by secondary intention.

By Lewis R, Whiting P, ter Riet G, O'Meara S, Glanville J.

# No. 15

Home treatment for mental health problems: a systematic review.

By Burns T, Knapp M, Catty J, Healey A, Henderson J, Watt H, *et al*.

# No. 16

How to develop cost-conscious guidelines.

By Eccles M, Mason J.

#### No. 17

The role of specialist nurses in multiple sclerosis: a rapid and systematic review.

By De Broe S, Christopher F, Waugh N.

#### No. 18

A rapid and systematic review of the clinical effectiveness and cost-effectiveness of orlistat in the management of obesity.

By O'Meara S, Riemsma R, Shirran L, Mather L, ter Riet G.

#### No. 19

The clinical effectiveness and costeffectiveness of pioglitazone for type 2 diabetes mellitus: a rapid and systematic review

By Chilcott J, Wight J, Lloyd Jones M, Tappenden P.

# No. 20

Extended scope of nursing practice: a multicentre randomised controlled trial of appropriately trained nurses and preregistration house officers in preoperative assessment in elective general surgery.

By Kinley H, Czoski-Murray C, George S, McCabe C, Primrose J, Reilly C, *et al*.

# No. 21

Systematic reviews of the effectiveness of day care for people with severe mental disorders: (1) Acute day hospital versus admission; (2) Vocational rehabilitation; (3) Day hospital versus outpatient

By Marshall M, Crowther R, Almaraz-Serrano A, Creed F, Sledge W, Kluiter H, *et al.* 

# No. 22

The measurement and monitoring of surgical adverse events.

By Bruce J, Russell EM, Mollison J, Krukowski ZH.

# No. 23

Action research: a systematic review and guidance for assessment.

By Waterman H, Tillen D, Dickson R, de Koning K.

# No. 24

A rapid and systematic review of the clinical effectiveness and cost-effectiveness of gemcitabine for the treatment of pancreatic cancer.

By Ward S, Morris E, Bansback N, Calvert N, Crellin A, Forman D, et al.

A rapid and systematic review of the evidence for the clinical effectiveness and cost-effectiveness of irinotecan, oxaliplatin and raltitrexed for the treatment of advanced colorectal cancer.

By Lloyd Jones M, Hummel S, Bansback N, Orr B, Seymour M.

#### No. 26

Comparison of the effectiveness of inhaler devices in asthma and chronic obstructive airways disease: a systematic review of the literature.

By Brocklebank D, Ram F, Wright J, Barry P, Cates C, Davies L, et al.

#### No. 27

The cost-effectiveness of magnetic resonance imaging for investigation of the knee joint.

By Bryan S, Weatherburn G, Bungay H, Hatrick C, Salas C, Parry D, et al.

#### No. 28

A rapid and systematic review of the clinical effectiveness and costeffectiveness of topotecan for ovarian cancer.

By Forbes C, Shirran L, Bagnall A-M, Duffy S, ter Riet G.

#### No. 29

Superseded by a report published in a later volume.

# No. 30

The role of radiography in primary care patients with low back pain of at least 6 weeks duration: a randomised (unblinded) controlled trial.

By Kendrick D, Fielding K, Bentley E, Miller P, Kerslake R, Pringle M.

# No. 31

Design and use of questionnaires: a review of best practice applicable to surveys of health service staff and patients.

By McColl E, Jacoby A, Thomas L, Soutter J, Bamford C, Steen N, et al.

# No. 32

A rapid and systematic review of the clinical effectiveness and cost-effectiveness of paclitaxel, docetaxel, gemcitabine and vinorelbine in non-small-cell lung cancer.

By Clegg A, Scott DA, Sidhu M, Hewitson P, Waugh N.

# No. 33

Subgroup analyses in randomised controlled trials: quantifying the risks of false-positives and false-negatives.

By Brookes ST, Whitley E, Peters TJ, Mulheran PA, Egger M, Davey Smith G.

# No. 34

Depot antipsychotic medication in the treatment of patients with schizophrenia: (1) Meta-review; (2) Patient and nurse attitudes.

By David AS, Adams C.

# No. 35

A systematic review of controlled trials of the effectiveness and cost-effectiveness of brief psychological treatments for depression.

By Churchill R, Hunot V, Corney R, Knapp M, McGuire H, Tylee A, et al.

#### No. 36

Cost analysis of child health surveillance.

By Sanderson D, Wright D, Acton C, Duree D.

# Volume 6, 2002

#### No. 1

A study of the methods used to select review criteria for clinical audit.

By Hearnshaw H, Harker R, Cheater F, Baker R, Grimshaw G.

#### No. 9

Fludarabine as second-line therapy for B cell chronic lymphocytic leukaemia: a technology assessment.

By Hyde C, Wake B, Bryan S, Barton P, Fry-Smith A, Davenport C, *et al*.

#### No. 3

Rituximab as third-line treatment for refractory or recurrent Stage III or IV follicular non-Hodgkin's lymphoma: a systematic review and economic evaluation

By Wake B, Hyde C, Bryan S, Barton P, Song F, Fry-Smith A, *et al*.

# No. 4

A systematic review of discharge arrangements for older people.

By Parker SG, Peet SM, McPherson A, Cannaby AM, Baker R, Wilson A, *et al*.

# No. 5

The clinical effectiveness and costeffectiveness of inhaler devices used in the routine management of chronic asthma in older children: a systematic review and economic evaluation.

By Peters J, Stevenson M, Beverley C, Lim J, Smith S.

# No. 6

The clinical effectiveness and costeffectiveness of sibutramine in the management of obesity: a technology assessment.

By O'Meara S, Riemsma R, Shirran L, Mather L, ter Riet G.

# No. 7

The cost-effectiveness of magnetic resonance angiography for carotid artery stenosis and peripheral vascular disease: a systematic review.

By Berry E, Kelly S, Westwood ME, Davies LM, Gough MJ, Bamford JM, et al.

# No. 8

Promoting physical activity in South Asian Muslim women through 'exercise on prescription'.

By Carroll B, Ali N, Azam N.

# No. 9

Zanamivir for the treatment of influenza in adults: a systematic review and economic evaluation.

By Burls A, Clark W, Stewart T, Preston C, Bryan S, Jefferson T, et al.

#### No. 10

A review of the natural history and epidemiology of multiple sclerosis: implications for resource allocation and health economic models.

By Richards RG, Sampson FC, Beard SM, Tappenden P.

#### No. 11

Screening for gestational diabetes: a systematic review and economic evaluation.

By Scott DA, Loveman E, McIntyre L, Waugh N.

#### No. 12

The clinical effectiveness and costeffectiveness of surgery for people with morbid obesity: a systematic review and economic evaluation.

By Clegg AJ, Colquitt J, Sidhu MK, Royle P, Loveman E, Walker A.

#### No. 13

The clinical effectiveness of trastuzumab for breast cancer: a systematic review.

By Lewis R, Bagnall A-M, Forbes C, Shirran E, Duffy S, Kleijnen J, et al.

# No. 14

The clinical effectiveness and costeffectiveness of vinorelbine for breast cancer: a systematic review and economic evaluation.

By Lewis R, Bagnall A-M, King S, Woolacott N, Forbes C, Shirran L, et al.

# No. 15

A systematic review of the effectiveness and cost-effectiveness of metal-on-metal hip resurfacing arthroplasty for treatment of hip disease.

By Vale L, Wyness L, McCormack K, McKenzie L, Brazzelli M, Stearns SC.

# No. 16

The clinical effectiveness and costeffectiveness of bupropion and nicotine replacement therapy for smoking cessation: a systematic review and economic evaluation.

By Woolacott NF, Jones L, Forbes CA, Mather LC, Sowden AJ, Song FJ, et al.

# No. 17

A systematic review of effectiveness and economic evaluation of new drug treatments for juvenile idiopathic arthritis: etanercept.

By Cummins C, Connock M, Fry-Smith A, Burls A.

# No. 18

Clinical effectiveness and costeffectiveness of growth hormone in children: a systematic review and economic evaluation.

By Bryant J, Cave C, Mihaylova B, Chase D, McIntyre L, Gerard K, et al.

Clinical effectiveness and costeffectiveness of growth hormone in adults in relation to impact on quality of life: a systematic review and economic evaluation.

By Bryant J, Loveman E, Chase D, Mihaylova B, Cave C, Gerard K, et al.

#### No. 20

Clinical medication review by a pharmacist of patients on repeat prescriptions in general practice: a randomised controlled trial.

By Zermansky AG, Petty DR, Raynor DK, Lowe CJ, Freementle N, Vail A.

#### No. 21

The effectiveness of infliximab and etanercept for the treatment of rheumatoid arthritis: a systematic review and economic evaluation.

By Jobanputra P, Barton P, Bryan S, Burls A.

#### No. 22

A systematic review and economic evaluation of computerised cognitive behaviour therapy for depression and anxiety.

By Kaltenthaler E, Shackley P, Stevens K, Beverley C, Parry G, Chilcott J.

#### No. 23

A systematic review and economic evaluation of pegylated liposomal doxorubicin hydrochloride for ovarian cancer.

By Forbes C, Wilby J, Richardson G, Sculpher M, Mather L, Reimsma R.

# No. 24

A systematic review of the effectiveness of interventions based on a stages-of-change approach to promote individual behaviour change.

By Riemsma RP, Pattenden J, Bridle C, Sowden AJ, Mather L, Watt IS, et al.

# No. 25

A systematic review update of the clinical effectiveness and cost-effectiveness of glycoprotein IIb/IIIa antagonists.

By Robinson M, Ginnelly L, Sculpher M, Jones L, Riemsma R, Palmer S, et al.

# No. 26

A systematic review of the effectiveness, cost-effectiveness and barriers to implementation of thrombolytic and neuroprotective therapy for acute ischaemic stroke in the NHS.

By Sandercock P, Berge E, Dennis M, Forbes J, Hand P, Kwan J, et al.

# No. 27

A randomised controlled crossover trial of nurse practitioner versus doctor-led outpatient care in a bronchiectasis clinic.

By Caine N, Sharples LD, Hollingworth W, French J, Keogan M, Exley A, *et al*.

# No. 28

Clinical effectiveness and cost – consequences of selective serotonin reuptake inhibitors in the treatment of sex offenders.

By Adi Y, Ashcroft D, Browne K, Beech A, Fry-Smith A, Hyde C.

#### No. 29

Treatment of established osteoporosis: a systematic review and cost–utility analysis.

By Kanis JA, Brazier JE, Stevenson M, Calvert NW, Lloyd Jones M.

#### No. 30

Which anaesthetic agents are costeffective in day surgery? Literature review, national survey of practice and randomised controlled trial.

By Elliott RA Payne K, Moore JK, Davies LM, Harper NJN, St Leger AS, et al.

#### No. 31

Screening for hepatitis C among injecting drug users and in genitourinary medicine clinics: systematic reviews of effectiveness, modelling study and national survey of current practice.

By Stein K, Dalziel K, Walker A, McIntyre L, Jenkins B, Horne J, et al.

# No. 32

The measurement of satisfaction with healthcare: implications for practice from a systematic review of the literature.

By Crow R, Gage H, Hampson S, Hart J, Kimber A, Storey L, *et al*.

# No. 33

The effectiveness and cost-effectiveness of imatinib in chronic myeloid leukaemia: a systematic review.

By Garside R, Round A, Dalziel K, Stein K, Royle R.

# No. 34

A comparative study of hypertonic saline, daily and alternate-day rhDNase in children with cystic fibrosis.

By Suri R, Wallis C, Bush A, Thompson S, Normand C, Flather M, et al.

# No. 35

A systematic review of the costs and effectiveness of different models of paediatric home care.

By Parker G, Bhakta P, Lovett CA, Paisley S, Olsen R, Turner D, et al.

# Volume 7, 2003

# No. 1

How important are comprehensive literature searches and the assessment of trial quality in systematic reviews? Empirical study.

By Egger M, Jüni P, Bartlett C, Holenstein F, Sterne J.

# No. 2

Systematic review of the effectiveness and cost-effectiveness, and economic evaluation, of home versus hospital or satellite unit haemodialysis for people with end-stage renal failure.

By Mowatt G, Vale L, Perez J, Wyness L, Fraser C, MacLeod A, *et al*.

#### No. 3

Systematic review and economic evaluation of the effectiveness of infliximab for the treatment of Crohn's disease.

By Clark W, Raftery J, Barton P, Song F, Fry-Smith A, Burls A.

#### No. 4

A review of the clinical effectiveness and cost-effectiveness of routine anti-D prophylaxis for pregnant women who are rhesus negative.

By Chilcott J, Lloyd Jones M, Wight J, Forman K, Wray J, Beverley C, et al.

#### No. 5

Systematic review and evaluation of the use of tumour markers in paediatric oncology: Ewing's sarcoma and neuroblastoma.

By Riley RD, Burchill SA, Abrams KR, Heney D, Lambert PC, Jones DR, et al.

#### No. 6

The cost-effectiveness of screening for *Helicobacter pylori* to reduce mortality and morbidity from gastric cancer and peptic ulcer disease: a discrete-event simulation model.

By Roderick P, Davies R, Raftery J, Crabbe D, Pearce R, Bhandari P, et al.

# No. 7

The clinical effectiveness and costeffectiveness of routine dental checks: a systematic review and economic evaluation.

By Davenport C, Elley K, Salas C, Taylor-Weetman CL, Fry-Smith A, Bryan S, *et al*.

# No. 8

A multicentre randomised controlled trial assessing the costs and benefits of using structured information and analysis of women's preferences in the management of menorrhagia.

By Kennedy ADM, Sculpher MJ, Coulter A, Dwyer N, Rees M, Horsley S, *et al*.

# No. 9

Clinical effectiveness and cost–utility of photodynamic therapy for wet age-related macular degeneration: a systematic review and economic evaluation.

By Meads C, Salas C, Roberts T, Moore D, Fry-Smith A, Hyde C.

# No. 10

Evaluation of molecular tests for prenatal diagnosis of chromosome abnormalities.

By Grimshaw GM, Szczepura A, Hultén M, MacDonald F, Nevin NC, Sutton F, et al.

First and second trimester antenatal screening for Down's syndrome: the results of the Serum, Urine and Ultrasound Screening Study (SURUSS).

By Wald NJ, Rodeck C, Hackshaw AK, Walters J, Chitty L, Mackinson AM.

#### No. 12

The effectiveness and cost-effectiveness of ultrasound locating devices for central venous access: a systematic review and economic evaluation.

By Calvert N, Hind D, McWilliams RG, Thomas SM, Beverley C, Davidson A.

# No. 13

A systematic review of atypical antipsychotics in schizophrenia.

By Bagnall A-M, Jones L, Lewis R, Ginnelly L, Glanville J, Torgerson D, *et al.* 

#### No. 14

Prostate Testing for Cancer and Treatment (ProtecT) feasibility study.

By Donovan J, Hamdy F, Neal D, Peters T, Oliver S, Brindle L, et al.

#### No. 15

Early thrombolysis for the treatment of acute myocardial infarction: a systematic review and economic evaluation

By Boland A, Dundar Y, Bagust A, Haycox A, Hill R, Mujica Mota R, et al.

# No. 16

Screening for fragile X syndrome: a literature review and modelling.

By Song FJ, Barton P, Sleightholme V, Yao GL, Fry-Smith A.

# No. 17

Systematic review of endoscopic sinus surgery for nasal polyps.

By Dalziel K, Stein K, Round A, Garside R, Royle P.

# No. 18

Towards efficient guidelines: how to monitor guideline use in primary care

By Hutchinson A, McIntosh A, Cox S, Gilbert C.

# No. 19

Effectiveness and cost-effectiveness of acute hospital-based spinal cord injuries services: systematic review.

By Bagnall A-M, Jones L, Richardson G, Duffy S, Riemsma R.

# No. 20

Prioritisation of health technology assessment. The PATHS model: methods and case studies.

By Townsend J, Buxton M, Harper G.

# No. 21

Systematic review of the clinical effectiveness and cost-effectiveness of tension-free vaginal tape for treatment of urinary stress incontinence.

By Cody J, Wyness L, Wallace S, Glazener C, Kilonzo M, Stearns S, *et al.* 

#### No. 22

The clinical and cost-effectiveness of patient education models for diabetes: a systematic review and economic evaluation.

By Loveman E, Cave C, Green C, Royle P, Dunn N, Waugh N.

#### No. 23

The role of modelling in prioritising and planning clinical trials.

By Chilcott J, Brennan A, Booth A, Karnon J, Tappenden P.

#### No. 94

Cost-benefit evaluation of routine influenza immunisation in people 65–74 years of age.

By Allsup S, Gosney M, Haycox A, Regan M.

#### No. 25

The clinical and cost-effectiveness of pulsatile machine perfusion versus cold storage of kidneys for transplantation retrieved from heart-beating and nonheart-beating donors.

By Wight J, Chilcott J, Holmes M, Brewer N.

# No. 26

Can randomised trials rely on existing electronic data? A feasibility study to explore the value of routine data in health technology assessment.

By Williams JG, Cheung WY, Cohen DR, Hutchings HA, Longo MF, Russell IT.

# No. 27

Evaluating non-randomised intervention studies.

By Deeks JJ, Dinnes J, D'Amico R, Sowden AJ, Sakarovitch C, Song F, et al.

# No. 28

A randomised controlled trial to assess the impact of a package comprising a patient-orientated, evidence-based selfhelp guidebook and patient-centred consultations on disease management and satisfaction in inflammatory bowel disease.

By Kennedy A, Nelson E, Reeves D, Richardson G, Roberts C, Robinson A, *et al.* 

# No. 29

The effectiveness of diagnostic tests for the assessment of shoulder pain due to soft tissue disorders: a systematic review.

By Dinnes J, Loveman E, McIntyre L, Waugh N.

# No. 30

The value of digital imaging in diabetic retinopathy.

By Sharp PF, Olson J, Strachan F, Hipwell J, Ludbrook A, O'Donnell M, et al.

#### No. 31

Lowering blood pressure to prevent myocardial infarction and stroke: a new preventive strategy.

By Law M, Wald N, Morris J.

#### No. 39

Clinical and cost-effectiveness of capecitabine and tegafur with uracil for the treatment of metastatic colorectal cancer: systematic review and economic evaluation.

By Ward S, Kaltenthaler E, Cowan J, Brewer N.

#### No. 33

Clinical and cost-effectiveness of new and emerging technologies for early localised prostate cancer: a systematic review.

By Hummel S, Paisley S, Morgan A, Currie E, Brewer N.

#### No. 34

Literature searching for clinical and cost-effectiveness studies used in health technology assessment reports carried out for the National Institute for Clinical Excellence appraisal system.

By Royle P, Waugh N.

# No. 35

Systematic review and economic decision modelling for the prevention and treatment of influenza A and B.

By Turner D, Wailoo A, Nicholson K, Cooper N, Sutton A, Abrams K.

# No. 36

A randomised controlled trial to evaluate the clinical and costeffectiveness of Hickman line insertions in adult cancer patients by nurses

By Boland A, Haycox A, Bagust A, Fitzsimmons L.

# No. 37

Redesigning postnatal care: a randomised controlled trial of protocol-based midwifery-led care focused on individual women's physical and psychological health needs

By MacArthur C, Winter HR, Bick DE, Lilford RJ, Lancashire RJ, Knowles H, et al.

# No. 38

Estimating implied rates of discount in healthcare decision-making.

By West RR, McNabb R, Thompson AGH, Sheldon TA, Grimley Evans J.

Systematic review of isolation policies in the hospital management of methicillinresistant *Staphylococcus aureus*: a review of the literature with epidemiological and economic modelling.

By Cooper BS, Stone SP, Kibbler CC, Cookson BD, Roberts JA, Medley GF, *et al.* 

#### No. 40

Treatments for spasticity and pain in multiple sclerosis: a systematic review. By Beard S, Hunn A, Wight J.

#### No. 41

The inclusion of reports of randomised trials published in languages other than English in systematic reviews.

By Moher D, Pham B, Lawson ML, Klassen TP.

#### No. 42

The impact of screening on future health-promoting behaviours and health beliefs: a systematic review.

By Bankhead CR, Brett J, Bukach C, Webster P, Stewart-Brown S, Munafo M, et al.

# Volume 8, 2004

#### No. 1

What is the best imaging strategy for acute stroke?

By Wardlaw JM, Keir SL, Seymour J, Lewis S, Sandercock PAG, Dennis MS, et al.

# No. 2

Systematic review and modelling of the investigation of acute and chronic chest pain presenting in primary care.

By Mant J, McManus RJ, Oakes RAL, Delaney BC, Barton PM, Deeks JJ, et al.

# No. 3

The effectiveness and cost-effectiveness of microwave and thermal balloon endometrial ablation for heavy menstrual bleeding: a systematic review and economic modelling.

By Garside R, Stein K, Wyatt K, Round A, Price A.

# No. 4

A systematic review of the role of bisphosphonates in metastatic disease.

By Ross JR, Saunders Y, Edmonds PM, Patel S, Wonderling D, Normand C, et al.

# No. 5

Systematic review of the clinical effectiveness and cost-effectiveness of capecitabine (Xeloda®) for locally advanced and/or metastatic breast cancer.

By Jones L, Hawkins N, Westwood M, Wright K, Richardson G, Riemsma R.

# No. 6

Effectiveness and efficiency of guideline dissemination and implementation strategies.

By Grimshaw JM, Thomas RE, MacLennan G, Fraser C, Ramsay CR, Vale L, *et al*.

#### No. 7

Clinical effectiveness and costs of the Sugarbaker procedure for the treatment of pseudomyxoma peritonei.

By Bryant J, Clegg AJ, Sidhu MK, Brodin H, Royle P, Davidson P.

#### No. 8

Psychological treatment for insomnia in the regulation of long-term hypnotic drug use.

By Morgan K, Dixon S, Mathers N, Thompson J, Tomeny M.

#### No. 9

Improving the evaluation of therapeutic interventions in multiple sclerosis: development of a patient-based measure of outcome.

By Hobart JC, Riazi A, Lamping DL, Fitzpatrick R, Thompson AJ.

#### No. 10

A systematic review and economic evaluation of magnetic resonance cholangiopancreatography compared with diagnostic endoscopic retrograde cholangiopancreatography.

By Kaltenthaler E, Bravo Vergel Y, Chilcott J, Thomas S, Blakeborough T, Walters SJ, *et al*.

#### No. 11

The use of modelling to evaluate new drugs for patients with a chronic condition: the case of antibodies against tumour necrosis factor in rheumatoid arthritis.

By Barton P, Jobanputra P, Wilson J, Bryan S, Burls A.

# No. 12

Clinical effectiveness and costeffectiveness of neonatal screening for inborn errors of metabolism using tandem mass spectrometry: a systematic review.

By Pandor A, Eastham J, Beverley C, Chilcott J, Paisley S.

# No. 13

Clinical effectiveness and costeffectiveness of pioglitazone and rosiglitazone in the treatment of type 2 diabetes: a systematic review and economic evaluation.

By Czoski-Murray C, Warren E, Chilcott J, Beverley C, Psyllaki MA, Cowan J.

# No. 14

Routine examination of the newborn: the EMREN study. Evaluation of an extension of the midwife role including a randomised controlled trial of appropriately trained midwives and paediatric senior house officers.

By Townsend J, Wolke D, Hayes J, Davé S, Rogers C, Bloomfield L, *et al.* 

# No. 15

Involving consumers in research and development agenda setting for the NHS: developing an evidence-based approach.

By Oliver S, Clarke-Jones L, Rees R, Milne R, Buchanan P, Gabbay J, *et al*.

# No. 16

A multi-centre randomised controlled trial of minimally invasive direct coronary bypass grafting versus percutaneous transluminal coronary angioplasty with stenting for proximal stenosis of the left anterior descending coronary artery.

By Reeves BC, Angelini GD, Bryan AJ, Taylor FC, Cripps T, Spyt TJ, et al.

#### No. 17

Does early magnetic resonance imaging influence management or improve outcome in patients referred to secondary care with low back pain? A pragmatic randomised controlled trial.

By Gilbert FJ, Grant AM, Gillan MGC, Vale L, Scott NW, Campbell MK, et al.

#### No. 18

The clinical and cost-effectiveness of anakinra for the treatment of rheumatoid arthritis in adults: a systematic review and economic analysis.

By Clark W, Jobanputra P, Barton P, Burls A.

# No. 19

A rapid and systematic review and economic evaluation of the clinical and cost-effectiveness of newer drugs for treatment of mania associated with bipolar affective disorder.

By Bridle C, Palmer S, Bagnall A-M, Darba J, Duffy S, Sculpher M, et al.

# No. 20

Liquid-based cytology in cervical screening: an updated rapid and systematic review and economic analysis.

By Karnon J, Peters J, Platt J, Chilcott J, McGoogan E, Brewer N.

# No. 21

Systematic review of the long-term effects and economic consequences of treatments for obesity and implications for health improvement.

By Avenell A, Broom J, Brown TJ, Poobalan A, Aucott L, Stearns SC, et al.

# No. 22

Autoantibody testing in children with newly diagnosed type 1 diabetes mellitus.

By Dretzke J, Cummins C, Sandercock J, Fry-Smith A, Barrett T, Burls A.

Clinical effectiveness and costeffectiveness of prehospital intravenous fluids in trauma patients.

By Dretzke J, Sandercock J, Bayliss S, Burls A.

#### No. 24

Newer hypnotic drugs for the shortterm management of insomnia: a systematic review and economic evaluation.

By Dündar Y, Boland A, Strobl J, Dodd S, Haycox A, Bagust A, *et al.* 

#### No. 25

Development and validation of methods for assessing the quality of diagnostic accuracy studies.

By Whiting P, Rutjes AWS, Dinnes J, Reitsma JB, Bossuyt PMM, Kleijnen J.

#### No. 26

EVALUATE hysterectomy trial: a multicentre randomised trial comparing abdominal, vaginal and laparoscopic methods of hysterectomy.

By Garry R, Fountain J, Brown J, Manca A, Mason S, Sculpher M, et al.

#### No. 27

Methods for expected value of information analysis in complex health economic models: developments on the health economics of interferon- $\beta$  and glatiramer acetate for multiple sclerosis.

By Tappenden P, Chilcott JB, Eggington S, Oakley J, McCabe C.

# No. 28

Effectiveness and cost-effectiveness of imatinib for first-line treatment of chronic myeloid leukaemia in chronic phase: a systematic review and economic analysis.

By Dalziel K, Round A, Stein K, Garside R, Price A.

# No. 29

VenUS I: a randomised controlled trial of two types of bandage for treating venous leg ulcers.

By Iglesias C, Nelson EA, Cullum NA, Torgerson DJ on behalf of the VenUS Team.

# No. 30

Systematic review of the effectiveness and cost-effectiveness, and economic evaluation, of myocardial perfusion scintigraphy for the diagnosis and management of angina and myocardial infarction.

By Mowatt G, Vale L, Brazzelli M, Hernandez R, Murray A, Scott N, et al.

# No. 31

A pilot study on the use of decision theory and value of information analysis as part of the NHS Health Technology Assessment programme.

By Claxton K, Ginnelly L, Sculpher M, Philips Z, Palmer S.

# No. 32

The Social Support and Family Health Study: a randomised controlled trial and economic evaluation of two alternative forms of postnatal support for mothers living in disadvantaged inner-city areas.

By Wiggins M, Oakley A, Roberts I, Turner H, Rajan L, Austerberry H, et al.

#### No. 33

Psychosocial aspects of genetic screening of pregnant women and newborns: a systematic review.

By Green JM, Hewison J, Bekker HL, Bryant, Cuckle HS.

# No. 34

Evaluation of abnormal uterine bleeding: comparison of three outpatient procedures within cohorts defined by age and menopausal status.

By Critchley HOD, Warner P, Lee AJ, Brechin S, Guise J, Graham B.

#### No. 35

Coronary artery stents: a rapid systematic review and economic evaluation.

By Hill R, Bagust A, Bakhai A, Dickson R, Dündar Y, Haycox A, et al.

#### No. 36

Review of guidelines for good practice in decision-analytic modelling in health technology assessment.

By Philips Z, Ginnelly L, Sculpher M, Claxton K, Golder S, Riemsma R, et al.

# No. 37

Rituximab (MabThera®) for aggressive non-Hodgkin's lymphoma: systematic review and economic evaluation.

By Knight C, Hind D, Brewer N, Abbott V.

# No. 38

Clinical effectiveness and costeffectiveness of clopidogrel and modified-release dipyridamole in the secondary prevention of occlusive vascular events: a systematic review and economic evaluation.

By Jones L, Griffin S, Palmer S, Main C, Orton V, Sculpher M, *et al*.

# No. 39

Pegylated interferon  $\alpha$ -2a and -2b in combination with ribavirin in the treatment of chronic hepatitis C: a systematic review and economic evaluation.

By Shepherd J, Brodin H, Cave C, Waugh N, Price A, Gabbay J.

# No. 40

Clopidogrel used in combination with aspirin compared with aspirin alone in the treatment of non-ST-segment-elevation acute coronary syndromes: a systematic review and economic evaluation.

By Main C, Palmer S, Griffin S, Jones L, Orton V, Sculpher M, et al.

# No. 41

Provision, uptake and cost of cardiac rehabilitation programmes: improving services to under-represented groups.

By Beswick AD, Rees K, Griebsch I, Taylor FC, Burke M, West RR, et al.

#### No. 42

Involving South Asian patients in clinical trials.

By Hussain-Gambles M, Leese B, Atkin K, Brown J, Mason S, Tovey P.

#### No. 43

Clinical and cost-effectiveness of continuous subcutaneous insulin infusion for diabetes.

By Colquitt JL, Green C, Sidhu MK, Hartwell D, Waugh N.

#### No. 44

Identification and assessment of ongoing trials in health technology assessment reviews.

By Song FJ, Fry-Smith A, Davenport C, Bayliss S, Adi Y, Wilson JS, et al.

#### No. 45

Systematic review and economic evaluation of a long-acting insulin analogue, insulin glargine

By Warren E, Weatherley-Jones E, Chilcott J, Beverley C.

# No. 46

Supplementation of a home-based exercise programme with a class-based programme for people with osteoarthritis of the knees: a randomised controlled trial and health economic analysis.

By McCarthy CJ, Mills PM, Pullen R, Richardson G, Hawkins N, Roberts CR, *et al*.

# No. 47

Clinical and cost-effectiveness of oncedaily versus more frequent use of same potency topical corticosteroids for atopic eczema: a systematic review and economic evaluation.

By Green C, Colquitt JL, Kirby J, Davidson P, Payne E.

# No. 48

Acupuncture of chronic headache disorders in primary care: randomised controlled trial and economic analysis.

By Vickers AJ, Rees RW, Zollman CE, McCarney R, Smith CM, Ellis N, et al.

# No. 49

Generalisability in economic evaluation studies in healthcare: a review and case studies.

By Sculpher MJ, Pang FS, Manca A, Drummond MF, Golder S, Urdahl H, *et al.* 

# No. 50

Virtual outreach: a randomised controlled trial and economic evaluation of joint teleconferenced medical consultations.

By Wallace P, Barber J, Clayton W, Currell R, Fleming K, Garner P, et al.

# Volume 9, 2005

#### No. 1

Randomised controlled multiple treatment comparison to provide a cost-effectiveness rationale for the selection of antimicrobial therapy in acne.

By Ozolins M, Eady EA, Avery A, Cunliffe WJ, O'Neill C, Simpson NB, et al.

# No. 2

Do the findings of case series studies vary significantly according to methodological characteristics?

By Dalziel K, Round A, Stein K, Garside R, Castelnuovo E, Payne L.

#### No. 3

Improving the referral process for familial breast cancer genetic counselling: findings of three randomised controlled trials of two interventions.

By Wilson BJ, Torrance N, Mollison J, Wordsworth S, Gray JR, Haites NE, et al.

#### No. 4

Randomised evaluation of alternative electrosurgical modalities to treat bladder outflow obstruction in men with benign prostatic hyperplasia.

By Fowler C, McAllister W, Plail R, Karim O, Yang Q.

# No. 5

A pragmatic randomised controlled trial of the cost-effectiveness of palliative therapies for patients with inoperable oesophageal cancer.

By Shenfine J, McNamee P, Steen N, Bond J, Griffin SM.

# No. 6

Impact of computer-aided detection prompts on the sensitivity and specificity of screening mammography.

By Taylor P, Champness J, Given-Wilson R, Johnston K, Potts H.

# No. 7

Issues in data monitoring and interim analysis of trials.

By Grant AM, Altman DG, Babiker AB, Campbell MK, Clemens FJ, Darbyshire JH, *et al*.

# No. 8

Lay public's understanding of equipoise and randomisation in randomised controlled trials.

By Robinson EJ, Kerr CEP, Stevens AJ, Lilford RJ, Braunholtz DA, Edwards SJ, *et al*.

# No. 9

Clinical and cost-effectiveness of electroconvulsive therapy for depressive illness, schizophrenia, catatonia and mania: systematic reviews and economic modelling studies.

By Greenhalgh J, Knight C, Hind D, Beverley C, Walters S.

# No. 10

Measurement of health-related quality of life for people with dementia: development of a new instrument (DEMQOL) and an evaluation of current methodology.

By Smith SC, Lamping DL, Banerjee S, Harwood R, Foley B, Smith P. et al.

#### No. 11

Clinical effectiveness and costeffectiveness of drotrecogin alfa (activated) (Xigris<sup>®</sup>) for the treatment of severe sepsis in adults: a systematic review and economic evaluation.

By Green C, Dinnes J, Takeda A, Shepherd J, Hartwell D, Cave C, *et al.* 

#### No. 12

A methodological review of how heterogeneity has been examined in systematic reviews of diagnostic test accuracy.

By Dinnes J, Deeks J, Kirby J, Roderick P.

#### No. 13

Cervical screening programmes: can automation help? Evidence from systematic reviews, an economic analysis and a simulation modelling exercise applied to the UK.

By Willis BH, Barton P, Pearmain P, Bryan S, Hyde C.

# No. 14

Laparoscopic surgery for inguinal hernia repair: systematic review of effectiveness and economic evaluation.

By McCormack K, Wake B, Perez J, Fraser C, Cook J, McIntosh E, et al.

# No. 15

Clinical effectiveness, tolerability and cost-effectiveness of newer drugs for epilepsy in adults: a systematic review and economic evaluation.

By Wilby J, Kainth A, Hawkins N, Epstein D, McIntosh H, McDaid C, et al.

# No. 16

A randomised controlled trial to compare the cost-effectiveness of tricyclic antidepressants, selective serotonin reuptake inhibitors and lofepramine.

By Peveler R, Kendrick T, Buxton M, Longworth L, Baldwin D, Moore M, et al.

# No. 17

Clinical effectiveness and costeffectiveness of immediate angioplasty for acute myocardial infarction: systematic review and economic evaluation.

By Hartwell D, Colquitt J, Loveman E, Clegg AJ, Brodin H, Waugh N, et al.

# No. 18

A randomised controlled comparison of alternative strategies in stroke care.

By Kalra L, Evans A, Perez I, Knapp M, Swift C, Donaldson N.

# No. 19

The investigation and analysis of critical incidents and adverse events in healthcare.

By Woloshynowych M, Rogers S, Taylor-Adams S, Vincent C.

#### No. 90

Potential use of routine databases in health technology assessment.

By Raftery J, Roderick P, Stevens A.

#### No. 21

Clinical and cost-effectiveness of newer immunosuppressive regimens in renal transplantation: a systematic review and modelling study.

By Woodroffe R, Yao GL, Meads C, Bayliss S, Ready A, Raftery J, et al.

#### No. 99

A systematic review and economic evaluation of alendronate, etidronate, risedronate, raloxifene and teriparatide for the prevention and treatment of postmenopausal osteoporosis.

By Stevenson M, Lloyd Jones M, De Nigris E, Brewer N, Davis S, Oakley J.

# No. 23

A systematic review to examine the impact of psycho-educational interventions on health outcomes and costs in adults and children with difficult asthma.

By Smith JR, Mugford M, Holland R, Candy B, Noble MJ, Harrison BDW, et al.

# No. 24

An evaluation of the costs, effectiveness and quality of renal replacement therapy provision in renal satellite units in England and Wales.

By Roderick P, Nicholson T, Armitage A, Mehta R, Mullee M, Gerard K, et al.

# No. 25

Imatinib for the treatment of patients with unresectable and/or metastatic gastrointestinal stromal tumours: systematic review and economic evaluation.

By Wilson J, Connock M, Song F, Yao G, Fry-Smith A, Raftery J, et al.

# No. 26

Indirect comparisons of competing interventions.

By Glenny AM, Altman DG, Song F, Sakarovitch C, Deeks JJ, D'Amico R, et al.

# No. 27

Cost-effectiveness of alternative strategies for the initial medical management of non-ST elevation acute coronary syndrome: systematic review and decision-analytical modelling.

By Robinson M, Palmer S, Sculpher M, Philips Z, Ginnelly L, Bowens A, et al.

Outcomes of electrically stimulated gracilis neosphincter surgery.

By Tillin T, Chambers M, Feldman R.

#### No. 29

The effectiveness and cost-effectiveness of pimecrolimus and tacrolimus for atopic eczema: a systematic review and economic evaluation.

By Garside R, Stein K, Castelnuovo E, Pitt M, Ashcroft D, Dimmock P, et al.

#### No. 30

Systematic review on urine albumin testing for early detection of diabetic complications.

By Newman DJ, Mattock MB, Dawnay ABS, Kerry S, McGuire A, Yaqoob M, et al.

#### No. 31

Randomised controlled trial of the costeffectiveness of water-based therapy for lower limb osteoarthritis.

By Cochrane T, Davey RC, Matthes Edwards SM.

#### No. 32

Longer term clinical and economic benefits of offering acupuncture care to patients with chronic low back pain.

By Thomas KJ, MacPherson H, Ratcliffe J, Thorpe L, Brazier J, Campbell M, *et al*.

#### No. 33

Cost-effectiveness and safety of epidural steroids in the management of sciatica.

By Price C, Arden N, Coglan L, Rogers P.

# No. 34

The British Rheumatoid Outcome Study Group (BROSG) randomised controlled trial to compare the effectiveness and cost-effectiveness of aggressive versus symptomatic therapy in established rheumatoid arthritis.

By Symmons D, Tricker K, Roberts C, Davies L, Dawes P, Scott DL.

# No. 35

Conceptual framework and systematic review of the effects of participants' and professionals' preferences in randomised controlled trials.

By King M, Nazareth I, Lampe F, Bower P, Chandler M, Morou M, et al.

# No. 36

The clinical and cost-effectiveness of implantable cardioverter defibrillators: a systematic review.

By Bryant J, Brodin H, Loveman E, Payne E, Clegg A.

# No. 37

A trial of problem-solving by community mental health nurses for anxiety, depression and life difficulties among general practice patients. The CPN-GP study.

By Kendrick T, Simons L, Mynors-Wallis L, Gray A, Lathlean J, Pickering R, *et al*.

#### No. 38

The causes and effects of sociodemographic exclusions from clinical trials.

By Bartlett C, Doyal L, Ebrahim S, Davey P, Bachmann M, Egger M, et al.

#### No. 39

Is hydrotherapy cost-effective? A randomised controlled trial of combined hydrotherapy programmes compared with physiotherapy land techniques in children with juvenile idiopathic arthritis.

By Epps H, Ginnelly L, Utley M, Southwood T, Gallivan S, Sculpher M, ot al

#### No. 40

A randomised controlled trial and costeffectiveness study of systematic screening (targeted and total population screening) versus routine practice for the detection of atrial fibrillation in people aged 65 and over. The SAFE study.

By Hobbs FDR, Fitzmaurice DA, Mant J, Murray E, Jowett S, Bryan S, et al.

#### No. 41

Displaced intracapsular hip fractures in fit, older people: a randomised comparison of reduction and fixation, bipolar hemiarthroplasty and total hip arthroplasty.

By Keating JF, Grant A, Masson M, Scott NW, Forbes JF.

# No. 42

Long-term outcome of cognitive behaviour therapy clinical trials in central Scotland.

By Durham RC, Chambers JA, Power KG, Sharp DM, Macdonald RR, Major KA, *et al*.

# No. 43

The effectiveness and cost-effectiveness of dual-chamber pacemakers compared with single-chamber pacemakers for bradycardia due to atrioventricular block or sick sinus syndrome: systematic review and economic evaluation.

By Castelnuovo E, Stein K, Pitt M, Garside R, Payne E.

# No. 44

Newborn screening for congenital heart defects: a systematic review and cost-effectiveness analysis.

By Knowles R, Griebsch I, Dezateux C, Brown J, Bull C, Wren C.

# No. 45

The clinical and cost-effectiveness of left ventricular assist devices for end-stage heart failure: a systematic review and economic evaluation.

By Clegg AJ, Scott DA, Loveman E, Colquitt J, Hutchinson J, Royle P, ot al

# No. 46

The effectiveness of the Heidelberg Retina Tomograph and laser diagnostic glaucoma scanning system (GDx) in detecting and monitoring glaucoma.

By Kwartz AJ, Henson DB, Harper RA, Spencer AF, McLeod D.

#### No. 47

Clinical and cost-effectiveness of autologous chondrocyte implantation for cartilage defects in knee joints: systematic review and economic evaluation.

By Clar C, Cummins E, McIntyre L, Thomas S, Lamb J, Bain L, et al.

#### No. 48

Systematic review of effectiveness of different treatments for childhood retinoblastoma.

By McDaid C, Hartley S, Bagnall A-M, Ritchie G, Light K, Riemsma R.

#### No. 49

Towards evidence-based guidelines for the prevention of venous thromboembolism: systematic reviews of mechanical methods, oral anticoagulation, dextran and regional anaesthesia as thromboprophylaxis.

By Roderick P, Ferris G, Wilson K, Halls H, Jackson D, Collins R, et al.

# No. 50

The effectiveness and cost-effectiveness of parent training/education programmes for the treatment of conduct disorder, including oppositional defiant disorder, in children.

By Dretzke J, Frew E, Davenport C, Barlow J, Stewart-Brown S, Sandercock J, *et al.* 

# Volume 10, 2006

# No. 1

The clinical and cost-effectiveness of donepezil, rivastigmine, galantamine and memantine for Alzheimer's disease.

By Loveman E, Green C, Kirby J, Takeda A, Picot J, Payne E, *et al.* 

# No. 2

FOOD: a multicentre randomised trial evaluating feeding policies in patients admitted to hospital with a recent stroke.

By Dennis M, Lewis S, Cranswick G, Forbes J.

# No. 3

The clinical effectiveness and costeffectiveness of computed tomography screening for lung cancer: systematic reviews.

By Black C, Bagust A, Boland A, Walker S, McLeod C, De Verteuil R, et al.

A systematic review of the effectiveness and cost-effectiveness of neuroimaging assessments used to visualise the seizure focus in people with refractory epilepsy being considered for surgery.

By Whiting P, Gupta R, Burch J, Mujica Mota RE, Wright K, Marson A, et al.

#### No. 5

Comparison of conference abstracts and presentations with full-text articles in the health technology assessments of rapidly evolving technologies.

By Dundar Y, Dodd S, Dickson R, Walley T, Haycox A, Williamson PR.

#### No. 6

Systematic review and evaluation of methods of assessing urinary incontinence.

By Martin JL, Williams KS, Abrams KR, Turner DA, Sutton AJ, Chapple C, et al.

# No. 7

The clinical effectiveness and costeffectiveness of newer drugs for children with epilepsy. A systematic review.

By Connock M, Frew E, Evans B-W, Bryan S, Cummins C, Fry-Smith A, et al.

# No. 8

Surveillance of Barrett's oesophagus: exploring the uncertainty through systematic review, expert workshop and economic modelling.

By Garside R, Pitt M, Somerville M, Stein K, Price A, Gilbert N.

# No. 9

Topotecan, pegylated liposomal doxorubicin hydrochloride and paclitaxel for second-line or subsequent treatment of advanced ovarian cancer: a systematic review and economic evaluation.

By Main C, Bojke L, Griffin S, Norman G, Barbieri M, Mather L, et al.

# No. 10

Evaluation of molecular techniques in prediction and diagnosis of cytomegalovirus disease in immunocompromised patients.

By Szczepura A, Westmoreland D, Vinogradova Y, Fox J, Clark M.

# No. 11

Screening for thrombophilia in high-risk situations: systematic review and cost-effectiveness analysis. The Thrombosis: Risk and Economic Assessment of Thrombophilia Screening (TREATS) study.

By Wu O, Robertson L, Twaddle S, Lowe GDO, Clark P, Greaves M, et al.

# No. 12

A series of systematic reviews to inform a decision analysis for sampling and treating infected diabetic foot ulcers.

By Nelson EA, O'Meara S, Craig D, Iglesias C, Golder S, Dalton J, et al.

# No. 13

Randomised clinical trial, observational study and assessment of costeffectiveness of the treatment of varicose veins (REACTIV trial).

By Michaels JA, Campbell WB, Brazier JE, MacIntyre JB, Palfreyman SJ, Ratcliffe J, *et al*.

# No. 14

The cost-effectiveness of screening for oral cancer in primary care.

By Speight PM, Palmer S, Moles DR, Downer MC, Smith DH, Henriksson M et al.

# No. 15

Measurement of the clinical and costeffectiveness of non-invasive diagnostic testing strategies for deep vein thrombosis.

By Goodacre S, Sampson F, Stevenson M, Wailoo A, Sutton A, Thomas S, et al.

# No. 16

Systematic review of the effectiveness and cost-effectiveness of HealOzone<sup>®</sup> for the treatment of occlusal pit/fissure caries and root caries.

By Brazzelli M, McKenzie L, Fielding S, Fraser C, Clarkson J, Kilonzo M, *et al.* 

# No. 17

Randomised controlled trials of conventional antipsychotic versus new atypical drugs, and new atypical drugs versus clozapine, in people with schizophrenia responding poorly to, or intolerant of, current drug treatment.

By Lewis SW, Davies L, Jones PB, Barnes TRE, Murray RM, Kerwin R, et al.

# No. 18

Diagnostic tests and algorithms used in the investigation of haematuria: systematic reviews and economic evaluation.

By Rodgers M, Nixon J, Hempel S, Aho T, Kelly J, Neal D, *et al*.

# No. 19

Cognitive behavioural therapy in addition to antispasmodic therapy for irritable bowel syndrome in primary care: randomised controlled trial.

By Kennedy TM, Chalder T, McCrone P, Darnley S, Knapp M, Jones RH, *et al*.

# No. 20

A systematic review of the clinical effectiveness and cost-effectiveness of enzyme replacement therapies for Fabry's disease and mucopolysaccharidosis type 1.

By Connock M, Juarez-Garcia A, Frew E, Mans A, Dretzke J, Fry-Smith A, et al.

#### No. 21

Health benefits of antiviral therapy for mild chronic hepatitis C: randomised controlled trial and economic evaluation.

By Wright M, Grieve R, Roberts J, Main J, Thomas HC on behalf of the UK Mild Hepatitis C Trial Investigators.

#### No. 22

Pressure relieving support surfaces: a randomised evaluation.

By Nixon J, Nelson EA, Cranny G, Iglesias CP, Hawkins K, Cullum NA, et al.

#### No. 23

A systematic review and economic model of the effectiveness and cost-effectiveness of methylphenidate, dexamfetamine and atomoxetine for the treatment of attention deficit hyperactivity disorder in children and adolescents.

By King S, Griffin S, Hodges Z, Weatherly H, Asseburg C, Richardson G, et al.

# No. 24

The clinical effectiveness and costeffectiveness of enzyme replacement therapy for Gaucher's disease: a systematic review.

By Connock M, Burls A, Frew E, Fry-Smith A, Juarez-Garcia A, McCabe C, et al.

# No. 25

Effectiveness and cost-effectiveness of salicylic acid and cryotherapy for cutaneous warts. An economic decision model.

By Thomas KS, Keogh-Brown MR, Chalmers JR, Fordham RJ, Holland RC, Armstrong SJ, *et al*.

# No. 26

A systematic literature review of the effectiveness of non-pharmacological interventions to prevent wandering in dementia and evaluation of the ethical implications and acceptability of their use.

By Robinson L, Hutchings D, Corner L, Beyer F, Dickinson H, Vanoli A, et al.

# No. 27

A review of the evidence on the effects and costs of implantable cardioverter defibrillator therapy in different patient groups, and modelling of cost-effectiveness and cost-utility for these groups in a UK context.

By Buxton M, Caine N, Chase D, Connelly D, Grace A, Jackson C, et al.

Adefovir dipivoxil and pegylated interferon alfa-2a for the treatment of chronic hepatitis B: a systematic review and economic evaluation.

By Shepherd J, Jones J, Takeda A, Davidson P, Price A.

#### No. 29

An evaluation of the clinical and costeffectiveness of pulmonary artery catheters in patient management in intensive care: a systematic review and a randomised controlled trial.

By Harvey S, Stevens K, Harrison D, Young D, Brampton W, McCabe C, et al.

#### No. 30

Accurate, practical and cost-effective assessment of carotid stenosis in the UK.

By Wardlaw IM, Chappell FM

By Wardlaw JM, Chappell FM, Stevenson M, De Nigris E, Thomas S, Gillard J, *et al*.

# No. 31

Etanercept and infliximab for the treatment of psoriatic arthritis: a systematic review and economic evaluation.

By Woolacott N, Bravo Vergel Y, Hawkins N, Kainth A, Khadjesari Z, Misso K, *et al*.

# No. 32

The cost-effectiveness of testing for hepatitis C in former injecting drug users. By Castelnuovo E, Thompson-Coon J,

By Castelnuovo E, Thompson-Coon J, Pitt M, Cramp M, Siebert U, Price A, *et al.* 

# No. 33

Computerised cognitive behaviour therapy for depression and anxiety update: a systematic review and economic evaluation.

By Kaltenthaler E, Brazier J, De Nigris E, Tumur I, Ferriter M, Beverley C, *et al*.

#### No. 34

Cost-effectiveness of using prognostic information to select women with breast cancer for adjuvant systemic therapy.

By Williams C, Brunskill S, Altman D, Briggs A, Campbell H, Clarke M, et al.

# No. 35

Psychological therapies including dialectical behaviour therapy for borderline personality disorder: a systematic review and preliminary economic evaluation.

By Brazier J, Tumur I, Holmes M, Ferriter M, Parry G, Dent-Brown K, et al.

# No. 36

Clinical effectiveness and costeffectiveness of tests for the diagnosis and investigation of urinary tract infection in children: a systematic review and economic model.

By Whiting P, Westwood M, Bojke L, Palmer S, Richardson G, Cooper J, et al.

#### No. 37

Cognitive behavioural therapy in chronic fatigue syndrome: a randomised controlled trial of an outpatient group programme.

By O'Dowd H, Gladwell P, Rogers CA, Hollinghurst S, Gregory A.

#### No. 38

A comparison of the cost-effectiveness of five strategies for the prevention of non-steroidal anti-inflammatory drug-induced gastrointestinal toxicity: a systematic review with economic modelling.

By Brown TJ, Hooper L, Elliott RA, Payne K, Webb R, Roberts C, et al.

#### No. 39

The effectiveness and cost-effectiveness of computed tomography screening for coronary artery disease: systematic review.

By Waugh N, Black C, Walker S, McIntyre L, Cummins E, Hillis G.



# Health Technology Assessment Programme

Director, Professor Tom Walley, Director, NHS HTA Programme,

Department of Pharmacology & Therapeutics, University of Liverpool Deputy Director,
Professor Jon Nicholl,
Director Medical Care Person

Director, Medical Care Research Unit, University of Sheffield, School of Health and Related Research

# **Prioritisation Strategy Group**

#### Members

#### Chair, Professor Tom Walley,

Director, NHS HTA Programme, Department of Pharmacology & Therapeutics, University of Liverpool Professor Bruce Campbell, Consultant Vascular & General Surgeon, Royal Devon & Exeter Hospital

Dr Edmund Jessop, Medical Advisor, National Specialist, Commissioning Advisory Group (NSCAG), Department of Health, London Professor Jon Nicholl, Director, Medical Care Research Unit, University of Sheffield, School of Health and Related Research

Dr John Reynolds, Clinical Director, Acute General Medicine SDU, Radcliffe Hospital, Oxford Dr Ron Zimmern, Director, Public Health Genetics Unit, Strangeways Research Laboratories, Cambridge

# HTA Commissioning Board

# Members

# Programme Director, Professor Tom Walley,

Director, NHS HTA Programme, Department of Pharmacology & Therapeutics, University of Liverpool

# Chair,

# Professor Jon Nicholl,

Director, Medical Care Research Unit, University of Sheffield, School of Health and Related Research

# Deputy Chair, Professor Jenny Hewison,

Professor of Health Care
Psychology, Academic Unit of
Psychiatry and Behavioural
Sciences, University of Leeds
School of Medicine

Dr Jeffrey Aronson Reader in Clinical Pharmacology, Department of Clinical Pharmacology, Radcliffe Infirmary, Oxford

Professor Deborah Ashby, Professor of Medical Statistics, Department of Environmental and Preventative Medicine, Queen Mary University of London Professor Ann Bowling, Professor of Health Services Research, Primary Care and Population Studies, University College London

Dr Andrew Briggs, Public Health Career Scientist, Health Economics Research Centre, University of Oxford

Professor John Cairns, Professor of Health Economics, Public Health Policy, London School of Hygiene and Tropical Medicine, London

Professor Nicky Cullum, Director of Centre for Evidence Based Nursing, Department of Health Sciences, University of York

Mr Jonathan Deeks, Senior Medical Statistician, Centre for Statistics in Medicine, University of Oxford

Dr Andrew Farmer, Senior Lecturer in General Practice, Department of Primary Health Care, University of Oxford Professor Fiona J Gilbert, Professor of Radiology, Department of Radiology, University of Aberdeen

Professor Adrian Grant, Director, Health Services Research Unit, University of Aberdeen

Professor F D Richard Hobbs, Professor of Primary Care & General Practice, Department of Primary Care & General Practice, University of Birmingham

Professor Peter Jones, Head of Department, University Department of Psychiatry, University of Cambridge

Professor Sallie Lamb, Professor of Rehabilitation, Centre for Primary Health Care, University of Warwick

Professor Stuart Logan, Director of Health & Social Care Research, The Peninsula Medical School, Universities of Exeter & Plymouth Dr Linda Patterson, Consultant Physician, Department of Medicine, Burnley General Hospital

Professor Ian Roberts, Professor of Epidemiology & Public Health, Intervention Research Unit, London School of Hygiene and Tropical Medicine

Professor Mark Sculpher, Professor of Health Economics, Centre for Health Economics, Institute for Research in the Social Services, University of York

Dr Jonathan Shapiro, Senior Fellow, Health Services Management Centre, Birmingham

Ms Kate Thomas, Deputy Director, Medical Care Research Unit, University of Sheffield

Ms Sue Ziebland, Research Director, DIPEx, Department of Primary Health Care, University of Oxford, Institute of Health Sciences

# Diagnostic Technologies & Screening Panel

#### Members

#### Chair,

**Dr Ron Zimmern,** Director of the Public Health Genetics Unit, Strangeways Research Laboratories, Cambridge

Ms Norma Armston, Lay Member, Bolton

Professor Max Bachmann Professor of Health Care Interfaces, Department of Health Policy and Practice, University of East Anglia

Professor Rudy Bilous Professor of Clinical Medicine & Consultant Physician, The Academic Centre, South Tees Hospitals NHS Trust

Dr Paul Cockcroft, Consultant Medical Microbiologist and Clinical Director of Pathology, Department of Clinical Microbiology, St Mary's Hospital, Portsmouth Professor Adrian K Dixon, Professor of Radiology, University Department of Radiology, University of Cambridge Clinical School

Dr David Elliman, Consultant Paediatrician/ Hon. Senior Lecturer, Population Health Unit, Great Ormond St. Hospital, London

Professor Glyn Elwyn, Primary Medical Care Research Group, Swansea Clinical School, University of Wales Swansea

Mr Tam Fry, Honorary Chairman, Child Growth Foundation, London

Dr Jennifer J Kurinczuk, Consultant Clinical Epidemiologist, National Perinatal Epidemiology Unit, Oxford Dr Susanne M Ludgate, Medical Director, Medicines & Healthcare Products Regulatory Agency, London

Professor William Rosenberg, Professor of Hepatology, Liver Research Group, University of Southampton

Dr Susan Schonfield, Consultant in Public Health, Specialised Services Commissioning North West London, Hillingdon Primary Care Trust

Dr Phil Shackley, Senior Lecturer in Health Economics, School of Population and Health Sciences, University of Newcastle upon Tyne

Dr Margaret Somerville, PMS Public Health Lead, Peninsula Medical School, University of Plymouth

Dr Graham Taylor, Scientific Director & Senior Lecturer, Regional DNA Laboratory, The Leeds Teaching Hospitals Professor Lindsay Wilson Turnbull, Scientific Director, Centre for MR Investigations & YCR Professor of Radiology, University of Hull

Professor Martin J Whittle, Associate Dean for Education, Head of Department of Obstetrics and Gynaecology, University of Birmingham

Dr Dennis Wright, Consultant Biochemist & Clinical Director, Pathology & The Kennedy Galton Centre, Northwick Park & St Mark's Hospitals, Harrow

# Pharmaceuticals Panel

# Members

# Chair,

**Dr John Reynolds**, Chair Division A, The John Radcliffe Hospital, Oxford Radcliffe Hospitals NHS Trust

Professor Tony Avery, Head of Division of Primary Care, School of Community Health Services, Division of General Practice, University of Nottingham

Ms Anne Baileff, Consultant Nurse in First Contact Care, Southampton City Primary Care Trust, University of Southampton

Professor Stirling Bryan, Professor of Health Economics, Health Services Management Centre, University of Birmingham Mr Peter Cardy, Chief Executive, Macmillan Cancer Relief, London

Professor Imti Choonara, Professor in Child Health, Academic Division of Child Health, University of Nottingham

Dr Robin Ferner, Consultant Physician and Director, West Midlands Centre for Adverse Drug Reactions, City Hospital NHS Trust, Birmingham

Dr Karen A Fitzgerald, Consultant in Pharmaceutical Public Health, National Public Health Service for Wales, Cardiff

Mrs Sharon Hart, Head of DTB Publications, *Drug & Therapeutics Bulletin*, London Dr Christine Hine, Consultant in Public Health Medicine, South Gloucestershire Primary Care Trust

Professor Stan Kaye, Cancer Research UK Professor of Medical Oncology, Section of Medicine, The Royal Marsden Hospital, Sutton

Ms Barbara Meredith, Lay Member, Epsom

Dr Andrew Prentice, Senior Lecturer and Consultant Obstetrician & Gynaecologist, Department of Obstetrics & Gynaecology, University of Cambridge

Dr Frances Rotblat, CPMP Delegate, Medicines & Healthcare Products Regulatory Agency, London Professor Jan Scott, Professor of Psychological Treatments, Institute of Psychiatry, University of London

Mrs Katrina Simister, Assistant Director New Medicines, National Prescribing Centre, Liverpool

Dr Richard Tiner, Medical Director, Medical Department, Association of the British Pharmaceutical Industry, London

Dr Helen Williams, Consultant Microbiologist, Norfolk & Norwich University Hospital NHS Trust

# Therapeutic Procedures Panel

# Members

Chair, Professor Bruce Campbell, Consultant Vascular and General Surgeon, Department of Surgery, Royal Devon & Exeter Hospital

Dr Aileen Clarke, Reader in Health Services Research, Public Health & Policy Research Unit, Barts & the London School of Medicine & Dentistry, London

Dr Matthew Cooke, Reader in A&E/Department of Health Advisor in A&E, Warwick Emergency Care and Rehabilitation, University of Warwick Dr Carl E Counsell, Clinical Senior Lecturer in Neurology, Department of Medicine and Therapeutics, University of Aberdeen

Ms Amelia Curwen, Executive Director of Policy, Services and Research, Asthma UK, London

Professor Gene Feder, Professor of Primary Care R&D, Department of General Practice and Primary Care, Barts & the London, Queen Mary's School of Medicine and Dentistry, London

Professor Paul Gregg, Professor of Orthopaedic Surgical Science, Department of General Practice and Primary Care, South Tees Hospital NHS Trust, Middlesbrough

Ms Bec Hanley, Co-Director, TwoCan Associates, Hurstpierpoint Ms Maryann L Hardy, Lecturer, Division of Radiography, University of Bradford

Professor Alan Horwich, Director of Clinical R&D, Academic Department of Radiology, The Institute of Cancer Research, London

Dr Simon de Lusignan, Senior Lecturer, Primary Care Informatics, Department of Community Health Sciences, St George's Hospital Medical School, London

Professor Neil McIntosh, Edward Clark Professor of Child Life & Health, Department of Child Life & Health, University of Edinburgh Professor James Neilson, Professor of Obstetrics and Gynaecology, Department of Obstetrics and Gynaecology, University of Liverpool

Dr John C Pounsford, Consultant Physician, Directorate of Medical Services, North Bristol NHS Trust

Karen Roberts, Nurse Consultant, Queen Elizabeth Hospital, Gateshead

Dr Vimal Sharma, Consultant Psychiatrist/Hon. Senior Lecturer, Mental Health Resource Centre, Cheshire and Wirral Partnership NHS Trust, Wallasey

Dr L David Smith, Consultant Cardiologist, Royal Devon & Exeter Hospital

Professor Norman Waugh, Professor of Public Health, Department of Public Health, University of Aberdeen

# **Expert Advisory Network**

#### Members

Professor Douglas Altman, Director of CSM & Cancer Research UK Med Stat Gp, Centre for Statistics in Medicine, University of Oxford, Institute of Health Sciences, Headington, Oxford

Professor John Bond, Director, Centre for Health Services Research, University of Newcastle upon Tyne, School of Population & Health Sciences, Newcastle upon Tyne

Mr Shaun Brogan, Chief Executive, Ridgeway Primary Care Group, Aylesbury

Mrs Stella Burnside OBE, Chief Executive, Office of the Chief Executive. Trust Headquarters, Altnagelvin Hospitals Health & Social Services Trust, Altnagelvin Area Hospital, Londonderry

Ms Tracy Bury, Project Manager, World Confederation for Physical Therapy, London

Professor Iain T Cameron, Professor of Obstetrics and Gynaecology and Head of the School of Medicine, University of Southampton

Dr Christine Clark, Medical Writer & Consultant Pharmacist, Rossendale

Professor Collette Clifford, Professor of Nursing & Head of Research, School of Health Sciences, University of Birmingham, Edgbaston, Birmingham

Professor Barry Cookson, Director, Laboratory of Healthcare Associated Infection, Health Protection Agency, London

Professor Howard Cuckle, Professor of Reproductive Epidemiology, Department of Paediatrics, Obstetrics & Gynaecology, University of Leeds

Dr Katherine Darton, Information Unit, MIND – The Mental Health Charity, London

Professor Carol Dezateux, Professor of Paediatric Epidemiology, London Mr John Dunning, Consultant Cardiothoracic Surgeon, Cardiothoracic Surgical Unit, Papworth Hospital NHS Trust, Cambridge

Mr Jonothan Earnshaw, Consultant Vascular Surgeon, Gloucestershire Royal Hospital, Gloucester

Professor Martin Eccles, Professor of Clinical Effectiveness, Centre for Health Services Research, University of Newcastle upon Tyne

Professor Pam Enderby, Professor of Community Rehabilitation, Institute of General Practice and Primary Care, University of Sheffield

Mr Leonard R Fenwick, Chief Executive, Newcastle upon Tyne Hospitals NHS Trust

Professor David Field, Professor of Neonatal Medicine, Child Health, The Leicester Royal Infirmary NHS Trust

Mrs Gillian Fletcher, Antenatal Teacher & Tutor and President, National Childbirth Trust, Henfield

Professor Jayne Franklyn, Professor of Medicine, Department of Medicine, University of Birmingham, Queen Elizabeth Hospital, Edgbaston, Birmingham

Ms Grace Gibbs, Deputy Chief Executive, Director for Nursing, Midwifery & Clinical Support Services, West Middlesex University Hospital, Isleworth

Dr Neville Goodman, Consultant Anaesthetist, Southmead Hospital, Bristol

Professor Alastair Gray, Professor of Health Economics, Department of Public Health, University of Oxford

Professor Robert E Hawkins, CRC Professor and Director of Medical Oncology, Christie CRC Research Centre, Christie Hospital NHS Trust, Manchester

Professor Allen Hutchinson, Director of Public Health & Deputy Dean of ScHARR, Department of Public Health, University of Sheffield Dr Duncan Keeley, General Practitioner (Dr Burch & Ptnrs), The Health Centre, Thame

Dr Donna Lamping, Research Degrees Programme Director & Reader in Psychology, Health Services Research Unit, London School of Hygiene and Tropical Medicine, London

Mr George Levvy, Chief Executive, Motor Neurone Disease Association, Northampton

Professor James Lindesay, Professor of Psychiatry for the Elderly, University of Leicester, Leicester General Hospital

Professor Julian Little, Professor of Human Genome Epidemiology, Department of Epidemiology & Community Medicine, University of Ottawa

Professor Rajan Madhok, Medical Director & Director of Public Health, Directorate of Clinical Strategy & Public Health, North & East Yorkshire & Northern Lincolnshire Health Authority, York

Professor David Mant, Professor of General Practice, Department of Primary Care, University of Oxford

Professor Alexander Markham, Director, Molecular Medicine Unit, St James's University Hospital, Leeds

Dr Chris McCall, General Practitioner, The Hadleigh Practice, Castle Mullen

Professor Alistair McGuire, Professor of Health Economics, London School of Economics

Dr Peter Moore, Freelance Science Writer, Ashtead

Dr Sue Moss, Associate Director, Cancer Screening Evaluation Unit, Institute of Cancer Research, Sutton

Mrs Julietta Patnick, Director, NHS Cancer Screening Programmes, Sheffield

Professor Tim Peters, Professor of Primary Care Health Services Research, Academic Unit of Primary Health Care, University of Bristol Professor Chris Price, Visiting Chair – Oxford, Clinical Research, Bayer Diagnostics Europe, Cirencester

Professor Peter Sandercock, Professor of Medical Neurology, Department of Clinical Neurosciences, University of Edinburgh

Dr Eamonn Sheridan, Consultant in Clinical Genetics, Genetics Department, St James's University Hospital, Leeds

Dr Ken Stein, Senior Clinical Lecturer in Public Health, Director, Peninsula Technology Assessment Group, University of Exeter

Professor Sarah Stewart-Brown, Professor of Public Health, University of Warwick, Division of Health in the Community Warwick Medical School, LWMS, Coventry

Professor Ala Szczepura, Professor of Health Service Research, Centre for Health Services Studies, University of Warwick

Dr Ross Taylor, Senior Lecturer, Department of General Practice and Primary Care, University of Aberdeen

Mrs Joan Webster, Consumer member, HTA – Expert Advisory Network

# **Feedback**

The HTA Programme and the authors would like to know your views about this report.

The Correspondence Page on the HTA website (http://www.hta.ac.uk) is a convenient way to publish your comments. If you prefer, you can send your comments to the address below, telling us whether you would like us to transfer them to the website.

We look forward to hearing from you.

The National Coordinating Centre for Health Technology Assessment, Mailpoint 728, Boldrewood, University of Southampton, Southampton, SOI6 7PX, UK.

Fax: +44 (0) 23 8059 5639 Email: hta@hta.ac.uk

http://www.hta.ac.uk