

Original citation:

LHCb Collaboration (Including: Back, John J., Craik, Daniel, Dossett, D., Gershon, Timothy J., Harrison, Paul F., Kreps, Michal, Latham, Thomas, Pilar, T., Poluektov, Anton, Reid, Matthew M., Silva Coutinho, R., Whitehead, M. (Mark) and Williams, M. P.). (2013) Search for the rare decay K-s(0) -> mu(+)mu(-). Journal of High Energy Physics, Volume 2013. Article number 90.

Permanent WRAP url:

http://wrap.warwick.ac.uk/56372

Copyright and reuse:

The Warwick Research Archive Portal (WRAP) makes this work of researchers of the University of Warwick available open access under the following conditions.

This article is made available under the Creative Commons Attribution-NonCommercial-NoDerivs 3.0 Unported (CC BY-NC-ND 3.0) license and may be reused according to the conditions of the license. For more details see: http://creativecommons.org/licenses/by-nc-nd/3.0/

A note on versions:

The version presented in WRAP is the published version, or, version of record, and may be cited as it appears here.

For more information, please contact the WRAP Team at: publications@warwick.ac.uk



http://wrap.warwick.ac.uk/



RECEIVED: September 19, 2012 REVISED: December 4, 2012 ACCEPTED: December 19, 2012 PUBLISHED: January 14, 2013

Search for the rare decay $K_{ m S}^0 o \mu^+ \mu^-$



The LHCb collaboration

E-mail: xabier.cid.vidal@cern.ch

ABSTRACT: A search for the decay $K_{\rm S}^0 \to \mu^+ \mu^-$ is performed, based on a data sample of $1.0\,{\rm fb^{-1}}$ of pp collisions at $\sqrt{s}=7\,{\rm TeV}$ collected by the LHCb experiment at the Large Hadron Collider. The observed number of candidates is consistent with the background-only hypothesis, yielding an upper limit of $\mathcal{B}(K_{\rm S}^0 \to \mu^+ \mu^-) < 11(9) \times 10^{-9}$ at 95 (90)% confidence level. This limit is a factor of thirty below the previous measurement.

Keywords: Hadron-Hadron Scattering

ARXIV EPRINT: 1209.4029

\mathbf{C}	Contents				
1	Introduction	1			
2	Experimental setup	2			
3	Selection and multivariate classifier	8			
4	Background	7			
5	Normalisation	7			
6	Systematic uncertainties	9			
7	Results	10			
8	Conclusions	12			
\mathbf{T}	The LHCb collaboration				

1 Introduction

The decay $K_s^0 \to \mu^+ \mu^-$ is a Flavour Changing Neutral Current (FCNC) transition that has not yet been observed. This decay is suppressed in the Standard Model (SM), with an expected branching fraction [1, 2]

$$\mathcal{B}(K_{\rm S}^0 \to \mu^+ \mu^-) = (5.0 \pm 1.5) \times 10^{-12},$$

while the current experimental upper limit is 3.2×10^{-7} at 90% confidence level (C.L.) [3]. Although the dimuon decay of the $K_{\rm L}^0$ meson is known to be $\mathcal{B}(K_{\rm L}^0 \to \mu^+\mu^-) = (6.84 \pm 0.11) \times 10^{-9}$ [4], in agreement with the SM, effects of new particles can still be observed in $K_{\rm S}^0 \to \mu^+\mu^-$ decays. In the most general case, the decay width of $K_{\rm L,S}^0 \to \mu^+\mu^-$ can be written as [5]

$$\Gamma(K_{L,S}^0 \to \mu^+ \mu^-) = \frac{m_K}{8\pi} \sqrt{1 - \left(\frac{2m_\mu}{m_K}\right)^2} \left[|A|^2 + \left(1 - \left(\frac{2m_\mu}{m_K}\right)^2\right) |B|^2 \right], \tag{1.1}$$

where A is an S-wave amplitude and B a P-wave amplitude. These two amplitudes have opposite CP eigenvalues, and in absence of CP violation ($K_{\rm S}^0 = K_1^0, K_{\rm L}^0 = K_2^0$), $K_{\rm L}^0$ decays would be generated only by A while $K_{\rm S}^0$ decays would be generated only by B. The decay width $\Gamma(K_{\rm L}^0 \to \mu^+\mu^-)$ receives long-distance¹ contributions to A from intermediate two-photon states, as well as short distance contributions to the real part of A. In any model

 $^{^{1}}$ The long-distance scales correspond to masses below that of the c quark, while short-distance scales correspond to masses of the c quark and above.

with the same basis of effective FCNC operators as the SM, the contributions from B can be neglected for $\mathcal{B}(K_{\rm L}^0 \to \mu^+ \mu^-)$. The decay width of $K_{\rm S}^0 \to \mu^+ \mu^-$ depends on the imaginary part of the short-distance contributions to A and on the long-distance contributions to B generated by intermediate two-photon states. Therefore, the measurement of $\mathcal{B}(K_{\rm L}^0 \to \mu^+ \mu^-)$ in agreement with the SM does not necessarily imply that $\mathcal{B}(K_{\rm S}^0 \to \mu^+ \mu^-)$ has to agree with the SM. Contributions up to one order of magnitude above the SM expectation are allowed [2]; enhancements of the branching fraction above 10^{-10} are less likely. The study of $K_{\rm S}^0 \to \mu^+ \mu^-$ has been suggested as a possible way to look for new light scalars [1].

In addition, bounds on the upper limit of $\mathcal{B}(K_{\mathrm{S}}^0 \to \mu^+\mu^-)$ close to 10^{-11} could be very useful to discriminate among scenarios beyond the SM if other modes, such as $K^+ \to \pi^+\nu\bar{\nu}$ (charge conjugation is implied throughout this paper), were to indicate a non-standard enhancement of the $s \to d\ell\bar{\ell}$ transition [2]. The KLOE collaboration has searched for the related decay $K_{\mathrm{S}}^0 \to e^+e^-$, which is affected by a larger helicity suppression than the muonic mode, and set an upper limit on the branching fraction $\mathcal{B}(K_{\mathrm{S}}^0 \to e^+e^-) < 9 \times 10^{-9}$ at 90% confidence level [6].

The LHC produces $\sim 10^{13}~K_{\rm S}^0$ per fb⁻¹ inside the LHCb acceptance. In this paper, a search for $K_{\rm S}^0 \to \mu^+\mu^-$ is presented using $1.0\,{\rm fb^{-1}}$ of pp collisions at $\sqrt{s}=7\,{\rm TeV}$ collected by LHCb in 2011. Dimuon candidates are classified in bins of a multivariate discriminant, and compared to background and signal expectations. The background present in the signal region is a combination of combinatorial background and $K_{\rm S}^0 \to \pi^+\pi^-$ decays in which both pions are misidentified as muons. The number of expected signal candidates for a given branching fraction hypothesis is obtained by normalising to the measured $K_{\rm S}^0 \to \pi^+\pi^-$ rate. The results obtained by the measurements in different bins are combined, and a limit is set using the CL_S method [7, 8]. The data in the signal region were only analysed once the full analysis strategy was defined, including the selection, the binning and the evaluation of systematic uncertainties.

The LHCb apparatus, and the aspects of the trigger relevant for this analysis are presented in section 2. Section 3 is devoted to the full signal selection and to the definition of the multivariate method used as the main discriminant. In section 4 the different backgrounds for $K_{\rm S}^0 \to \mu^+\mu^-$ decay are described, as well as the expected background in the signal region. The normalisation, required to convert the number of $K_{\rm S}^0 \to \mu^+\mu^-$ candidates to the branching fraction, is detailed in section 5. The systematic uncertainties are described in section 6. The limit setting procedure, together with the corresponding expected and observed limits, is presented in section 7, and conclusions are drawn in section 8.

2 Experimental setup

The LHCb detector [9] is a single-arm forward spectrometer covering the pseudorapidity range $2 < \eta < 5$, designed for the study of particles containing b or c quarks. The detector includes a high precision tracking system consisting of a silicon-strip vertex detector (VELO) surrounding the pp interaction region, a large-area silicon-strip detector located upstream of a dipole magnet with a bending power of about 4 Tm, and three stations of

silicon-strip detectors and straw drift tubes placed downstream. The combined tracking system has a momentum resolution $\Delta p/p$ that varies from 0.4% at $5\,\mathrm{GeV}/c$ to 0.6% at $100\,\mathrm{GeV}/c$, and an impact parameter (IP) resolution of $20\,\mu\mathrm{m}$ for tracks with high transverse momentum (p_T) with respect to the beam direction. Charged hadrons are identified using two ring-imaging Cherenkov detectors. Photon, electron and hadron candidates are identified by a calorimeter system consisting of scintillating-pad and preshower detectors, an electromagnetic calorimeter and a hadronic calorimeter. Muons are identified by a system composed of alternating layers of iron and multiwire proportional chambers.

The trigger consists of a hardware stage, based on information from the calorimeter and muon systems, followed by a software stage which applies a full event reconstruction. For this analysis, the events are first required to pass a hardware trigger which selects at least one muon with $p_T > 1.5 \,\text{GeV}/c$. In the subsequent software trigger [10], at least one of the final state tracks is required to be of good quality and to have $p_T > 1.3 \,\text{GeV}/c$, an IP > 0.5 mm and the χ^2 of the impact parameter (IP χ^2) above 200. The IP χ^2 is defined as the difference between the χ^2 of the proton-proton, pp, interaction point (primary vertex, PV) built with and without the considered track. A prescale factor of two is applied to the lines triggered by the $K_S^0 \to \mu^+\mu^-$ candidates. The $K_S^0 \to \mu^+\mu^-$ candidates responsible for the trigger of both the hardware and software levels are called TOS (trigger on signal).

Events with a reconstructed $K_{\rm S}^0 \to \mu^+\mu^-$ candidate can also be triggered independently of the signal candidate if some other combination of particles in the underlying event passes the trigger. Such candidates are called TIS (trigger independently of signal). The TIS and TOS categories are not exclusive as muons from both the $K_{\rm S}^0 \to \mu^+\mu^-$ candidates and from the underlying event can pass the trigger. There is overlap between the two, which allows the determination of trigger efficiencies from the data [11]. Finally, minimum bias candidates triggered by a dedicated random trigger (MB) provide a negligible amount of $K_{\rm S}^0 \to \mu^+\mu^-$ candidates. Instead they allow the selection of a sample of $K_{\rm S}^0 \to \pi^+\pi^-$ useful to understand the distributions that the signal would have in the case of no trigger bias.

For the simulation, pp collisions are generated using PYTHIA 6.4 [12] with a specific LHCb configuration [13]. Decays of hadronic particles are described by EVTGEN [14] in which final state radiation is generated using Photos [15]. The interaction of the generated particles with the detector and its response are implemented using the GEANT4 toolkit [16, 17] as described in ref. [18].

3 Selection and multivariate classifier

The $K_{\rm S}^0 \to \mu^+ \mu^-$ candidates are reconstructed requiring two tracks with opposite curvature with hits in the VELO and in the tracking stations. About 40% of the $K_{\rm S}^0$ mesons with the two daughter tracks inside the LHCb acceptance decay in the VELO detector. Those tracks are required to be of high quality ($\chi^2 < 5$ per degree of freedom), to have an IP χ^2 greater than 100 and a distance of closest approach of less than 0.3 mm. The two tracks are required to be identified as muons [19]. The reconstructed $K_{\rm S}^0 \to \mu^+ \mu^-$ candidates are required to have a proper decay time greater than 8.9 ps and to point to the PV (IP($K_{\rm S}^0$) < 400 μ m). The secondary vertex, SV, of the $K_{\rm S}^0 \to \mu^+ \mu^-$ candidate is required

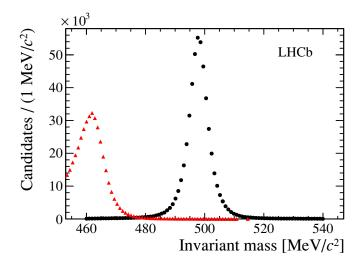


Figure 1. Mass spectrum for selected $K_s^0 \to \pi^+\pi^-$ candidates in the MB sample. The black points correspond to the mass reconstructed under the $\pi\pi$ mass hypothesis for the daughters, while the red triangles correspond to the mass reconstructed under the $\mu\mu$ mass hypothesis.

to be downstream of the PV. If more than one PV is reconstructed, the PV associated to the $K_{\rm S}^0$ is the one that minimises its IP χ^2 . Furthermore, $\Lambda \to p\pi^-$ decays are vetoed via a requirement in the Armenteros-Podolanski plane [20], by including cuts on the transverse momentum of the daughter tracks with respect to the $K_{\rm S}^0$ flight direction and on their longitudinal momentum asymmetry. The reconstructed $K_{\rm S}^0 \to \mu^+\mu^-$ mass is required to be in the range [450,1500] MeV/ c^2 .

The $K_{\rm S}^0 \to \pi^+\pi^-$ decay is used as a control channel and is reconstructed and selected in the same way as the signal candidates, with the exception of the particle identification requirements on the daughter tracks and the mass range, which is requested to be between 400 and 600 MeV/ c^2 .

Figure 1 shows the mass spectrum for selected $K^0_{\rm S} \to \pi^+\pi^-$ candidates in the MB sample after applying the set of cuts described above and in the $\pi\pi$ and $\mu\mu$ mass hypotheses: the two mass peaks are separated by 40 MeV/ c^2 . This separation, combined with the LHCb mass resolution of about 4 MeV/ c^2 for such combinations of tracks, is used to discriminate the $K^0_{\rm S} \to \mu^+\mu^-$ signal from $K^0_{\rm S} \to \pi^+\pi^-$ decays where both pions are misidentified as muons.

In order to further increase the background rejection, a boosted decision tree (BDT) [21] with the AdaBoost algorithm [22] is used. The variables entering in the BDT discriminant are:

- the decay time of the K_s^0 candidate, computed using the distance between the SV and the PV, and the reconstructed momentum of the K_s^0 candidate;
- the smallest muon IP χ^2 of the two daughter tracks with respect to any of the PVs reconstructed in the event;
- the $K_{\rm S}^0$ IP χ^2 with respect to the PV;

- the distance of closest approach between the two daughter tracks;
- the secondary vertex χ^2 , which adds complementary information with respect to the distance of closest approach of the tracks, as it uses information on the uncertainty of the vertex fit;
- the angle of the decay plane in the K_s^0 rest frame with respect to the K_s^0 flight direction, which is isotropic for signal decays, but not necessarily for background candidates;
- variables used to discriminate against material interactions, as further detailed below.

An important source of background consists of muons resulting from interactions between the particles produced in the PV and the detector material in the region of the VELO. The position of the SV of the background candidates from the $K_{\rm S}^0$ mass sidebands in the x-z plane is shown in figure 2. The structures observed correspond to the position of the material inside the VELO detector. To discriminate against this background, two different approaches are used for the TIS and TOS trigger categories, consisting of two different choices of variables for the BDT.

For the TOS category, two additional variables are included in the BDT, the $p_{\rm T}$ of the $K_{\rm S}^0$ and a boolean matter veto that uses the VELO geometry to assess whether a given decay vertex coincides with a point in the detector material or not. Muons from material interactions have a harder $p_{\rm T}$ spectrum than muons from other background sources and hence are more likely to be selected by the trigger. The use of this variable in the BDT provides 50% less background yield for the same signal efficiency than simply applying the veto as a selection cut.

For the TIS category, the coordinates of the position of the SV in the laboratory frame are used to deal with this background. As the simultaneous use of the lifetime, $p_{\rm T}$ of the $K_{\rm S}^0$ meson, and the SV position allows the BDT to effectively compute the mass of the candidate, a fake signal peak could be artificially created out of the combinatorial background. Hence the $p_{\rm T}$ of the $K_{\rm S}^0$ meson is not used in the TIS analysis. This second approach provides a factor of two less background yield for the same signal efficiency than the matter veto (and $K_{\rm S}^0$ $p_{\rm T}$) for the TIS analysis, while, on the contrary, the matter veto boolean variable gives a factor of four less background yield for the same signal efficiency than the SV coordinates for the TOS analysis.

Because of these different approaches and to take into account the biases on the variable distributions introduced by the trigger, the data sample is split in two subsamples according to the TIS and TOS categories, for which BDT discriminants are optimised separately. In the TOS analysis, the $K_{\rm S}^0 \to \pi^+\pi^-$ decays are required to have at least one of the daughters with a $p_{\rm T}$ above 1.3 GeV/c in order to minimise the difference in the momentum distributions with respect to the triggered $K_{\rm S}^0 \to \mu^+\mu^-$ candidates. The candidates that are simultaneously TIS and TOS are analysed only as TIS candidates to avoid counting them twice. Only one per mille of the TOS candidates overlap with TIS candidates.

In addition, the BDT discriminants for both trigger categories are defined and trained on data using $K_s^0 \to \pi^+\pi^-$ candidates as signal sample and $K_s^0 \to \mu^+\mu^-$ candidates in

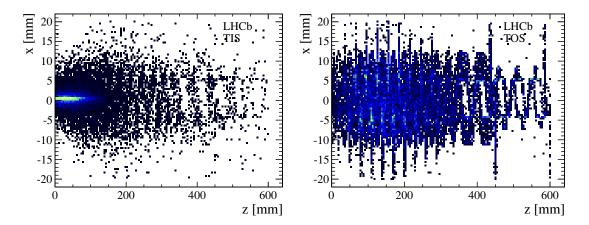


Figure 2. Position in the x-z plane of the secondary vertices of the background candidates found in the high mass sideband for (left) TIS candidates and (right) TOS candidates. The lighter coloured areas correspond to higher density of points.

the upper mass sideband as background sample. For the background sample, the region above 1100 MeV/ c^2 (above the ϕ resonance) is used to define the BDT settings and the region between 504 and 1000 MeV/ c^2 to train the BDT algorithm chosen. For the signal sample, the $K_{\rm S}^0 \to \pi^+\pi^-$ TIS events are used to train the BDT for the TIS category, while $K_{\rm S}^0 \to \pi^+\pi^-$ decays with both pions misidentified as muons and passing the same trigger requirements as the $K_{\rm S}^0 \to \mu^+\mu^-$ signal are used for the TOS category. In order to minimise the differences between misidentified $K_{\rm S}^0 \to \pi^+\pi^-$ events and $K_{\rm S}^0 \to \mu^+\mu^-$ decays, tight muon identification requirements (including cuts in the quality of the tracks or in the number of muon hits shared by different tracks) are applied to the $K_{\rm S}^0 \to \pi^+\pi^-$ sample. These tight requirements are chosen such that the efficiency of the trigger in the $K_{\rm S}^0 \to \pi^+\pi^-$ simulated decays is the same as in the $K_{\rm S}^0 \to \mu^+\mu^-$ simulated decays.

In addition, the TOS and TIS categories are further split in two equal-sized subsamples, corresponding to the first and second halves of the data taking period. This procedure prevents possible biases related to the use of the same events in the mass sidebands both to train the BDT discriminant and to evaluate the background in the signal region, while making maximal use of the available data both for BDT training and background evaluation. Thus, in total, four different samples are defined (two subsamples for the TIS trigger category and two subsamples for the TOS trigger category) and combined as described in section 7.

Candidates with low values of the BDT response are not considered because of the large amount of background in that region. This requirement provides about 50% signal efficiency and 99% background rejection, depending on the sample. The rest of the candidates are classified in ten bins of equal signal efficiency, *i.e.* a total of forty bins are combined to get the $\mathrm{CL_s}$ limit.

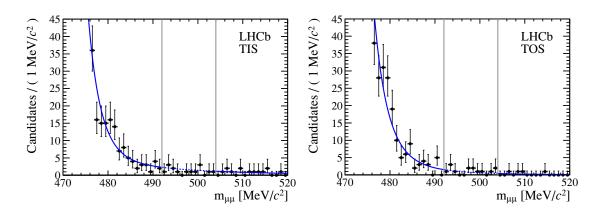


Figure 3. Background model fitted to the data separated along (left) TIS and (right) TOS trigger categories. The vertical lines delimit the search window.

4 Background

The search region is defined as the mass range [492, 504] MeV/ c^2 . The background level is calibrated by interpolating the observed yield from mass sidebands ([470, 492] and [504, 600] MeV/ c^2) to the signal region. This is done by means of an unbinned maximum likelihood fit in the sidebands, using a model with two components. The first component is a power law that describes the tail of $K_s^0 \to \pi^+\pi^-$ decays where both pions are misidentified as muons; this model has been checked to be appropriate using MC simulation. The second component is an exponential function describing the combinatorial background. As an illustration, figure 3 shows the distribution of candidates for all BDT bins and for TIS and TOS samples, respectively. The expected total background yield in the most sensitive BDT bins of both samples ranges from 0 to 1 candidates.

Other sources of background, such as $K_{\rm S}^0 \to \pi^+ \mu^- \bar{\nu}_{\mu}$, $K_{\rm S}^0 \to \mu^+ \mu^- \gamma$, $K_{\rm L}^0 \to \mu^+ \mu^- \gamma$, $K_{\rm L}^0 \to \mu^+ \mu^- \bar{\nu}_{\mu}$ and $K_{\rm L}^0 \to \mu^+ \mu^-$ decays, are negligible for the current analysis. In the case of $K_{\rm L}^0 \to \mu^+ \mu^-$ and $K_{\rm L}^0 \to \mu^+ \mu^- \gamma$, the contributions have been evaluated using the ratio of the $K_{\rm S}^0$ and $K_{\rm L}^0$ lifetimes and the proper time acceptance measured in data with the $K_{\rm S}^0 \to \pi^+ \pi^-$ decays. The contributions of the other decay modes have been determined using MC simulated events.

5 Normalisation

A normalisation is required to translate the number of $K_s^0 \to \mu^+ \mu^-$ signal decays into a branching fraction measurement. Two normalisations are determined independently for TIS and TOS candidates. The $\mathcal{B}(K_s^0 \to \mu^+ \mu^-)$ is computed using

$$\frac{\mathcal{B}(K_{\rm S}^0 \to \mu^+ \mu^-)}{\mathcal{B}(K_{\rm S}^0 \to \pi^+ \pi^-)} = \frac{\epsilon_{\pi\pi}}{\epsilon_{\mu\mu}} \frac{N_{K_{\rm S}^0 \to \mu^+ \mu^-}}{N_{K_{\rm S}^0 \to \pi^+ \pi^-}},\tag{5.1}$$

where, in a given BDT bin, $N_{K^0_S \to \mu^+ \mu^-}$ is the observed number of signal decays, $N_{K^0_S \to \pi^+ \pi^-}$ the number of $K^0_S \to \pi^+ \pi^-$ decays, and $\epsilon_{\pi\pi}/\epsilon_{\mu\mu}$ the ratio of the corresponding efficiencies. The efficiencies are factorised as $\epsilon = \epsilon^{\text{SEL}} \epsilon^{\text{PID}} \epsilon^{\text{TRIG/SEL}}$ where:

- $\epsilon^{\rm SEL}$ is the offline selection efficiency. It includes the geometrical acceptance, reconstruction and selection, i.e, it is the probability for a $K_{\rm S}^0 \to \pi^+\pi^-$ ($K_{\rm S}^0 \to \mu^+\mu^-$) decay generated in a pp collision, to have been reconstructed and selected;
- ϵ^{PID} is the efficiency of the muon identification for reconstructed and selected $K_{\text{S}}^0 \to \mu^+\mu^-$ signal decays;
- $\epsilon^{\text{TRIG/SEL}} = N^{\text{SEL\&PID\&TRIG}}/N^{\text{SEL\&PID}}$, where TRIG denotes either the TIS or the TOS categories, is the trigger efficiency for decays that would be offline selected. Under this definition, trigger efficiencies can be determined from data using the procedure described in ref. [11].

The ratio of reconstruction and selection efficiencies between $K^0_S \to \mu^+\mu^-$ and $K^0_S \to \pi^+\pi^-$ decays is evaluated in bins of p_T and rapidity of the K^0_S meson using simulated events reweighted in order to reproduce the K^0_S p_T and rapidity spectra measured in data [23]. The reconstruction and selection efficiency for $K^0_S \to \pi^+\pi^-$ decays is between 60% and 85% (depending on which point in the phase space a given event is from) of that of the $K^0_S \to \mu^+\mu^-$ decays due to difference in the material interactions of the pions compared to muons.

The factor ϵ^{PID} is evaluated in bins of the BDT (both for the TOS and TIS categories) by measuring the muon identification efficiency as a function of p and p_{T} using calibration muons. The sample of calibration muons is obtained from a $J/\psi \to \mu^+\mu^-$ sample in which positive muon identification is required for only one of the tracks. The p and p_{T} spectra of the pions from $K_{\text{S}}^0 \to \pi^+\pi^-$ decays in a MB sample is later used to get the efficiency for $K_{\text{S}}^0 \to \mu^+\mu^-$ decays. The ϵ^{PID} efficiency is between 68% and 82% (depending on the BDT bin and the sample). It is measured with a precision between 1% and 10%. For the ratio of trigger efficiencies, different strategies are considered for the TIS and TOS samples.

For the TIS samples, the $K_{\rm S}^0 \to \mu^+\mu^-$ yield is normalised to the $K_{\rm S}^0 \to \pi^+\pi^-$ TIS yield. In this case, the trigger efficiencies cancel in the ratio, because the probability to trigger on the underlying event is independent of the decay mode of the $K_{\rm S}^0$ meson. This cancellation is verified in simulation. The normalisation expression for TIS decays reads

$$\frac{\mathcal{B}(K_{\rm S}^0 \to \mu^+ \mu^-)}{\mathcal{B}(K_{\rm S}^0 \to \pi^+ \pi^-)} = \frac{\epsilon_{\pi\pi}^{\rm SEL}}{\epsilon_{\mu\mu}^{\rm SEL}} \frac{1}{\epsilon_{\mu\mu}^{\rm PID}} \frac{N_{K_{\rm S}^0 \to \mu^+ \mu^-}^{\rm TIS}}{N_{K_{\rm S}^0 \to \pi^+ \pi^-}^{\rm TIS}},\tag{5.2}$$

where $N_{K_{\rm S}^0 \to \mu^+ \mu^-}^{\rm TIS}$ and $N_{K_{\rm S}^0 \to \pi^+ \pi^-}^{\rm TIS}$ are the number of TIS decays in a given BDT bin for signal and $K_{\rm S}^0 \to \pi^+ \pi^-$ modes respectively. $N_{K_{\rm S}^0 \to \pi^+ \pi^-}^{\rm TIS}$ is found to be around 9000 for every BDT bin.

For the TOS sample, the $K^0_s \to \mu^+\mu^-$ yield is normalised to the $K^0_s \to \pi^+\pi^-$ yield from MB triggers. The normalisation requires in this case an absolute determination of the TOS trigger efficiency for $K^0_s \to \mu^+\mu^-$, $\epsilon^{\rm TOS/SEL}_{\mu\mu}$, as well as the knowledge of the average prescale factor of the MB trigger, $s^{\rm MB}$. The absolute TOS trigger efficiency for the signal is computed using muons from $B^+ \to J/\psi(\to \mu^+\mu^-)K^+$ decays.² The p and $p_{\rm T}$ spectra of

 $^{^{2}}$ To avoid bias, it is required that another object be the origin of the trigger and not the muons alone, *i.e.* the muons from this sample are TIS.

the $B^+ \to J/\psi(\to \mu^+\mu^-)K^+$ muons are reweighted in order to match those of pions from the $K^0_S \to \pi^+\pi^-$ decays. Trigger unbiased p and p_T spectra of the $K^0_S \to \pi^+\pi^-$ decays can be obtained from the MB sample. The TOS efficiency is found to be at the level of 20% for all BDT bins. The normalisation expression for TOS decays reads

$$\frac{\mathcal{B}(K_{\rm S}^0 \to \mu^+ \mu^-)}{\mathcal{B}(K_{\rm S}^0 \to \pi^+ \pi^-)} = \frac{\epsilon_{\pi\pi}^{\rm SEL}}{\epsilon_{\mu\mu}^{\rm SEL}} \frac{1}{\epsilon_{\mu\mu}^{\rm PID}} \frac{s^{\rm MB}}{\epsilon_{\mu\mu}^{\rm TOS/SEL}} \frac{N_{K_{\rm S}^0 \to \mu^+ \mu^-}^{\rm TOS}}{N_{K_{\rm S}^0 \to \pi^+ \pi^-}^{\rm MB}}, \tag{5.3}$$

 $N_{K^0_{\rm S} \to \pi^+\pi^-}^{\rm MB}$ being the number of $K^0_{\rm S} \to \pi^+\pi^-$ decays from the MB trigger and $N_{K^0_{\rm S} \to \mu^+\mu^-}^{\rm TOS}$ denoting the number of signal decays from the TOS category. $N_{K^0_{\rm S} \to \pi^+\pi^-}^{\rm MB}$ is found to be around 1000 for every BDT bin.

The quantities

$$\alpha_{\text{TIS}} = \frac{\epsilon_{\pi\pi}^{\text{SEL}}}{\epsilon_{\mu\mu}^{\text{PID}}} \frac{1}{\epsilon_{\mu\mu}^{\text{PID}}} \frac{\mathcal{B}(K_{\text{S}}^0 \to \pi^+ \pi^-)}{N_{K_{\text{S}}^0 \to \pi^+ \pi^-}^{\text{TIS}}}$$
(5.4)

and

$$\alpha_{\text{TOS}} = \frac{\epsilon_{\pi\pi}^{\text{SEL}}}{\epsilon_{\mu\mu}^{\text{SEL}}} \frac{1}{\epsilon_{\mu\mu}^{\text{PID}}} \frac{s^{\text{MB}}}{\epsilon_{\mu\mu}^{\text{TOS/SEL}}} \frac{\mathcal{B}(K_{\text{S}}^{0} \to \pi^{+}\pi^{-})}{N_{K_{\text{S}} \to \pi^{+}\pi^{-}}^{\text{MB}}}$$
(5.5)

are called *normalisation factors* and are defined for each of the BDT bins. For a given number N of $K_s^0 \to \mu^+\mu^-$ signal decays, the corresponding value of $\mathcal{B}(K_s^0 \to \mu^+\mu^-)$ is then $\alpha \times N$. Using the value of $\mathcal{B}(K_s^0 \to \pi^+\pi^-)$ from ref. [4], the normalisation factors are in the range $[6.6, 16.2] \times 10^{-8}$ for the TIS category, and $[0.9, 7.8] \times 10^{-8}$ for the TOS category, depending on the BDT bin. From the normalisation factors, around 2×10^{-4} (6×10^{-5}) SM candidates are expected per BDT bin for the TOS (TIS) analysis.

6 Systematic uncertainties

The quantities considered in the determination of the branching fraction that are affected by systematic uncertainties are listed below.

- The background expectations per bin, obtained by comparing the results with the model described in section 4 to those computed: a) if the combinatorial background is modelled by a linear function; b) if the mass range over which the fit is performed is modified; c) repeating the fit excluding (together with the signal region) the 12 MeV/c² left and right windows neighbouring the search window and comparing the fit prediction to the yields in those regions; no correlation is considered among the different bins for this systematic uncertainty.
- The ratios of reconstruction and selection efficiencies and absolute muon identification efficiencies, for which systematic uncertainties are obtained from the difference between different methods in the data reweighting of the MC computed ratios and from the comparison to simulation respectively (around 20% for the ratios and 5% for muon identification efficiencies); no correlation is considered among the different bins.

- The branching fraction of the normalisation channel $\mathcal{B}(K_s^0 \to \pi^+\pi^-) = (69.20 \pm 0.05)\%$ [4]; its uncertainty affects coherently the signal expectations of the forty bins of the analysis.
- The absolute TOS efficiency, for which the systematic uncertainty is obtained from the comparison to simulation (around 15%, depending on the BDT bin); no correlation is considered among the different bins.
- The effective prescale factor of the MB sample, $s^{\text{MB}} = (2.70 \pm 0.76) \times 10^{-6}$. The uncertainty is evaluated from the difference between the prescale factor as measured in data and the value of the prescale as set in the trigger system. This systematic uncertainty affects coherently the signal expectations of the twenty bins of the TOS analysis.

The leading systematic uncertainties are those coming from the absolute TOS efficiency and $s^{\rm MB}$ factor for the TOS analysis and from the ratio of reconstruction and selection efficiencies for the TIS analysis.

7 Results

The modified frequentist approach (or CL_s method) [7, 8] is used to assess the compatibility of the observation with expectations as a function of $\mathcal{B}(K_s^0 \to \mu^+ \mu^-)$.

Test statistics are built from pseudo-experiments for the signal plus background and background-only hypotheses. For each pseudo-experiment a product of likelihood ratios is computed depending on the expected number of signal events for a given branching fraction, s_i , the expected number of background events, b_i and the observed number of events, d_i for bin i. The CL_{s+b} (CL_b) is defined as the probability for signal plus background (background only) generated pseudo-experiments to have a test-statistic value larger than or equal to that observed in the data. The CL_s is defined as the ratio of confidence levels $\frac{CL_{s+b}}{CL_b}$. This ratio is used to set the exclusion (upper) limit on the branching fraction, whereas $1 - CL_b$ is used as a p-value to claim evidence or observation. A 95(90)% confidence level exclusion corresponds to $CL_s = 0.05(0.1)$.

The values of b_i are obtained from the fit of the mass sidebands, as detailed in section 4. The values of s_i depend on the assumed branching fraction, as well as on the normalisation factors computed in section 5. The uncertainties on the input parameters are taken into account by fluctuating the signal and background expectations when generating the b and s+b ensembles. These fluctuations are performed via asymmetric Gaussian priors, following the formula

$$x_i' = x_i \left(1 + \frac{1}{2} r(s_+ - s_-) + \frac{1}{2} r^2 (s_+ + s_-) \right)$$
 (7.1)

where x_i is the central value of the parameter, r is a random number generated from a normal distribution and s_+ and s_- are the relative (signed) errors of x_i [24]. Correlations are implemented by using the same value of r for the parameters that should fluctuate coherently.

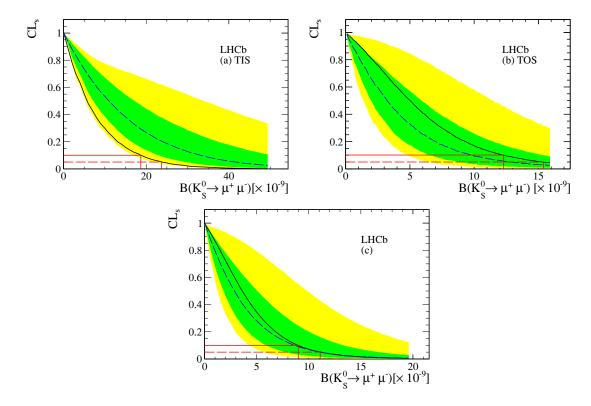


Figure 4. CL_s curves for (a) TIS, (b) TOS categories and for (c) the combined sample. The solid line corresponds to the observed CL_s . The dashed line corresponds to the median of the CL_s for an ensemble of background-alone experiments. In each plot, two bands are shown. The green (dark) band covers 68% (1 σ) of the CL_s curves obtained in the background only pseudo-experiments, while the yellow (light) band covers 95% (2 σ).

Quantity	TIS	TOS	Combined
Expected upper limit at $95 (90)\%$ C.L. $[10^{-9}]$	42 (33)	13 (10)	11 (9)
Observed upper limit at $95 (90)\%$ C.L. $[10^{-9}]$	24 (19)	15(12)	11(9)
<i>p</i> -value	0.95	0.20	0.27

Table 1. Upper limits on $\mathcal{B}(K_s^0 \to \mu^+ \mu^-)$ for the TIS and the TOS categories separately, and for the combined analysis. The last entry in the table is the *p*-value of the background-only hypothesis.

The observed distribution of events is compatible with background expectations, giving a p-value of 27%. In particular, in the last 4 bins of the BDT output, corresponding to the most significant region of the analysis, just one candidate is observed in each of the trigger categories, in agreement with the background expectations. Figure 4 shows the expected and observed CL_s curves for the TIS category and for the TOS category as well as for the combined measurement. The upper limit found is $11 (9) \times 10^{-9}$ at 95 (90)% confidence level and is a factor of thirty below the previous world best limit. Table 1 summarises the limits in the TIS, TOS categories, and the combined result.

8 Conclusions

A search for $K_{\rm S}^0 \to \mu^+ \mu^-$ has been performed using $1.0\,{\rm fb^{-1}}$ of data collected at the LHCb experiment in 2011. This search profits from the $10^{13}~K_{\rm S}^0$ produced inside the LHCb acceptance and the powerful discrimination against the $K_{\rm S}^0 \to \pi^+ \pi^-$ decay in which both pions are misidentified as muons, achieved thanks to the LHCb mass resolution for two body decays of the $K_{\rm S}^0$ meson. The candidates observed are consistent with the expected background, with the p-value for the background only hypothesis being 27%. The measured upper limit

$$\mathcal{B}(K_{\rm S}^0 \to \mu^+ \mu^-) < 11(9) \times 10^{-9}$$

at 95(90)% confidence level is an improvement of a factor of thirty below the previous world best limit [3].

Acknowledgments

We express our gratitude to our colleagues in the CERN accelerator departments for the excellent performance of the LHC. We thank the technical and administrative staff at CERN and at the LHCb institutes, and acknowledge support from the National Agencies: CAPES, CNPq, FAPERJ and FINEP (Brazil); CERN; NSFC (China); CNRS/IN2P3 (France); BMBF, DFG, HGF and MPG (Germany); SFI (Ireland); INFN (Italy); FOM and NWO (The Netherlands); SCSR (Poland); ANCS (Romania); MinES of Russia and Rosatom (Russia); MICINN, XuntaGal and GENCAT (Spain); SNSF and SER (Switzerland); NAS Ukraine (Ukraine); STFC (United Kingdom); NSF (USA). We also acknowledge the support received from the ERC under FP7 and the Region Auvergne.

Open Access. This article is distributed under the terms of the Creative Commons Attribution License which permits any use, distribution and reproduction in any medium, provided the original author(s) and source are credited.

References

- [1] G. Ecker and A. Pich, The longitudinal muon polarization in $K_L \to \mu^+\mu^-$, Nucl. Phys. B **366** (1991) 189 [INSPIRE].
- [2] G. Isidori and R. Unterdorfer, On the short distance constraints from $K_{L,S} \to \mu^+\mu^-$, JHEP 01 (2004) 009 [hep-ph/0311084] [INSPIRE].
- [3] S. Gjesdal et al., Search for the decay $K_s^0 \to 2\mu$, Phys. Lett. **B 44** (1973) 217 [INSPIRE].
- [4] Particle Data Group collaboration, K. Nakamura et al., Review of particle physics, J. Phys. G 37 (2010) 075021 [INSPIRE].
- [5] G. D'Ambrosio, G. Ecker, G. Isidori and H. Neufeld, *Radiative nonleptonic kaon decays*, hep-ph/9411439 [INSPIRE].
- [6] KLOE collaboration, F. Ambrosino et al., Search for the $K_S \to e^+e^-$ decay with the KLOE detector, Phys. Lett. B 672 (2009) 203 [arXiv:0811.1007] [INSPIRE].

- [7] A.L. Read, Presentation of search results: the CL_s technique, J. Phys. **G 28** (2002) 2693 [INSPIRE].
- [8] T. Junk, Confidence level computation for combining searches with small statistics, Nucl. Instrum. Meth. A 434 (1999) 435 [hep-ex/9902006] [INSPIRE].
- [9] LHCb collaboration, The LHCb detector at the LHC, 2008 JINST 3 S08005 [INSPIRE].
- [10] R. Aaij and J. Albrecht, Muon triggers in the high level trigger of LHCb, LHCb-PUB-2011-017 (2012).
- [11] E. Lopez Asamar et al., Measurement of trigger efficiencies and biases, CERN-LHCb-2008-073 (2008).
- [12] T. Sjöstrand, S. Mrenna and P.Z. Skands, *PYTHIA 6.4 physics and manual*, *JHEP* **05** (2006) 026 [hep-ph/0603175] [INSPIRE].
- [13] I. Belyaev et al., Handling of the generation of primary events in GAUSS, the LHCb simulation framework, IEEE Nucl. Sci. Symp. Conf. Rec. (2010) 1155.
- [14] D. Lange, The EvtGen particle decay simulation package, Nucl. Instrum. Meth. A 462 (2001) 152 [INSPIRE].
- [15] P. Golonka and Z. Was, PHOTOS Monte Carlo: a precision tool for QED corrections in Z and W decays, Eur. Phys. J. C 45 (2006) 97 [hep-ph/0506026] [INSPIRE].
- [16] GEANT4 collaboration, J. Allison et al., GEANT4 developments and applications, IEEE Trans. Nucl. Sci. 53 (2006) 270.
- [17] GEANT4 collaboration, S. Agostinelli et al., GEANT4: a simulation toolkit, Nucl. Instrum. Meth. A 506 (2003) 250 [INSPIRE].
- [18] M. Clemencic et al., The LHCb simulation application, GAUSS: design, evolution and experience, J. Phys. Conf. Ser. 331 (2011) 032023.
- [19] G. Lanfranchi et al., The muon identification procedure of the LHCb experiment for the first data, LHCb-PUB-2009-013 (2009).
- [20] J. Podolanski and R. Armenteros, Analysis of V-events, Phil. Mag. 45 (1954) 13.
- [21] L. Breiman, J.H. Friedman, R.A. Olshen and C.J. Stone, *Classification and regression trees*, Wadsworth international group, Belmont, California U.S.A. (1984).
- [22] Y. Freund and R.E. Schapire, A decision-theoretic generalization of on-line learning and an application to boosting, J. Comp. Syst. Sci. 55 (1997) 119.
- [23] LHCb collaboration, R. Aaij et al., Measurement of V^0 production ratios in pp collisions at $\sqrt{s} = 0.9$ and 7 TeV, JHEP **08** (2011) 034 [arXiv:1107.0882] [INSPIRE].
- [24] R. Barlow, Asymmetric errors, eConf C 030908 (2003) WEMT002 [physics/0401042] [INSPIRE].

The LHCb collaboration

```
R. Aaij<sup>38</sup>, C. Abellan Beteta<sup>33,n</sup>, A. Adametz<sup>11</sup>, B. Adeva<sup>34</sup>, M. Adinolfi<sup>43</sup>, C. Adrover<sup>6</sup>,
A. Affolder<sup>49</sup>, Z. Ajaltouni<sup>5</sup>, J. Albrecht<sup>35</sup>, F. Alessio<sup>35</sup>, M. Alexander<sup>48</sup>, S. Ali<sup>38</sup>, G. Alkhazov<sup>27</sup>,
P. Alvarez Cartelle<sup>34</sup>, A.A. Alves Jr<sup>22</sup>, S. Amato<sup>2</sup>, Y. Amhis<sup>36</sup>, L. Anderlini<sup>17,f</sup>, J. Anderson<sup>37</sup>,
R.B. Appleby<sup>51</sup>, O. Aquines Gutierrez<sup>10</sup>, F. Archilli<sup>18,35</sup>, A. Artamonov <sup>32</sup>, M. Artuso<sup>53</sup>,
E. Aslanides<sup>6</sup>, G. Auriemma<sup>22,m</sup>, S. Bachmann<sup>11</sup>, J.J. Back<sup>45</sup>, C. Baesso<sup>54</sup>, W. Baldini<sup>16</sup>,
R.J. Barlow<sup>51</sup>, C. Barschel<sup>35</sup>, S. Barsuk<sup>7</sup>, W. Barter<sup>44</sup>, A. Bates<sup>48</sup>, Th. Bauer<sup>38</sup>, A. Bay<sup>36</sup>,
J. Beddow<sup>48</sup>, I. Bediaga<sup>1</sup>, S. Belogurov<sup>28</sup>, K. Belous<sup>32</sup>, I. Belyaev<sup>28</sup>, E. Ben-Haim<sup>8</sup>,
M. Benayoun<sup>8</sup>, G. Bencivenni<sup>18</sup>, S. Benson<sup>47</sup>, J. Benton<sup>43</sup>, A. Berezhnoy<sup>29</sup>, R. Bernet<sup>37</sup>,
M.-O. Bettler<sup>44</sup>, M. van Beuzekom<sup>38</sup>, A. Bien<sup>11</sup>, S. Bifani<sup>12</sup>, T. Bird<sup>51</sup>, A. Bizzeti<sup>17,h</sup>,
P.M. Bjørnstad<sup>51</sup>, T. Blake<sup>35</sup>, F. Blanc<sup>36</sup>, C. Blanks<sup>50</sup>, J. Blouw<sup>11</sup>, S. Blusk<sup>53</sup>, A. Bobrov<sup>31</sup>,
V. Bocci<sup>22</sup>, A. Bondar<sup>31</sup>, N. Bondar<sup>27</sup>, W. Bonivento<sup>15</sup>, S. Borghi<sup>48,51</sup>, A. Borgia<sup>53</sup>,
T.J.V. Bowcock<sup>49</sup>, C. Bozzi<sup>16</sup>, T. Brambach<sup>9</sup>, J. van den Brand<sup>39</sup>, J. Bressieux<sup>36</sup>, D. Brett<sup>51</sup>
M. Britsch<sup>10</sup>, T. Britton<sup>53</sup>, N.H. Brook<sup>43</sup>, H. Brown<sup>49</sup>, A. Büchler-Germann<sup>37</sup>, I. Burducea<sup>26</sup>,
A. Bursche<sup>37</sup>, J. Buytaert<sup>35</sup>, S. Cadeddu<sup>15</sup>, O. Callot<sup>7</sup>, M. Calvi<sup>20,j</sup>, M. Calvo Gomez<sup>33,n</sup>,
A. Camboni<sup>33</sup>, P. Campana<sup>18,35</sup>, A. Carbone<sup>14,c</sup>, G. Carboni<sup>21,k</sup>, R. Cardinale<sup>19,i</sup>, A. Cardini<sup>15</sup>,
L. Carson<sup>50</sup>, K. Carvalho Akiba<sup>2</sup>, G. Casse<sup>49</sup>, M. Cattaneo<sup>35</sup>, Ch. Cauet<sup>9</sup>, M. Charles<sup>52</sup>,
Ph. Charpentier<sup>35</sup>, P. Chen<sup>3,36</sup>, N. Chiapolini<sup>37</sup>, M. Chrzaszcz <sup>23</sup>, K. Ciba<sup>35</sup>, X. Cid Vidal<sup>34</sup>,
G. Ciezarek<sup>50</sup>, P.E.L. Clarke<sup>47</sup>, M. Clemencic<sup>35</sup>, H.V. Cliff<sup>44</sup>, J. Closier<sup>35</sup>, C. Coca<sup>26</sup>, V. Coco<sup>38</sup>,
J. Cogan<sup>6</sup>, E. Cogneras<sup>5</sup>, P. Collins<sup>35</sup>, A. Comerma-Montells<sup>33</sup>, A. Contu<sup>52,15</sup>, A. Cook<sup>43</sup>,
M. Coombes<sup>43</sup>, G. Corti<sup>35</sup>, B. Couturier<sup>35</sup>, G.A. Cowan<sup>36</sup>, D. Craik<sup>45</sup>, S. Cunliffe<sup>50</sup>, R. Currie<sup>47</sup>,
C. D'Ambrosio<sup>35</sup>, P. David<sup>8</sup>, P.N.Y. David<sup>38</sup>, I. De Bonis<sup>4</sup>, K. De Bruyn<sup>38</sup>, S. De Capua<sup>21,k</sup>,
M. De Cian<sup>37</sup>, J.M. De Miranda<sup>1</sup>, L. De Paula<sup>2</sup>, P. De Simone<sup>18</sup>, D. Decamp<sup>4</sup>, M. Deckenhoff<sup>9</sup>,
H. Degaudenzi<sup>36,35</sup>, L. Del Buono<sup>8</sup>, C. Deplano<sup>15</sup>, D. Derkach<sup>14</sup>, O. Deschamps<sup>5</sup>, F. Dettori<sup>39</sup>,
A. Di Canto<sup>11</sup>, J. Dickens<sup>44</sup>, H. Dijkstra<sup>35</sup>, P. Diniz Batista<sup>1</sup>, F. Domingo Bonal<sup>33,n</sup>,
S. Donleavy<sup>49</sup>, F. Dordei<sup>11</sup>, A. Dosil Suárez<sup>34</sup>, D. Dossett<sup>45</sup>, A. Dovbnya<sup>40</sup>, F. Dupertuis<sup>36</sup>,
R. Dzhelyadin<sup>32</sup>, A. Dziurda<sup>23</sup>, A. Dzyuba<sup>27</sup>, S. Easo<sup>46</sup>, U. Egede<sup>50</sup>, V. Egorychev<sup>28</sup>,
S. Eidelman<sup>31</sup>, D. van Eijk<sup>38</sup>, S. Eisenhardt<sup>47</sup>, R. Ekelhof<sup>9</sup>, L. Eklund<sup>48</sup>, I. El Rifai<sup>5</sup>,
Ch. Elsasser<sup>37</sup>, D. Elsby<sup>42</sup>, D. Esperante Pereira<sup>34</sup>, A. Falabella<sup>14,e</sup>, C. Färber<sup>11</sup>, G. Fardell<sup>47</sup>,
C. Farinelli<sup>38</sup>, S. Farry<sup>12</sup>, V. Fave<sup>36</sup>, V. Fernandez Albor<sup>34</sup>, F. Ferreira Rodrigues<sup>1</sup>,
M. Ferro-Luzzi<sup>35</sup>, S. Filippov<sup>30</sup>, C. Fitzpatrick<sup>35</sup>, M. Fontana<sup>10</sup>, F. Fontanelli<sup>19,i</sup>, R. Forty<sup>35</sup>,
O. Francisco<sup>2</sup>, M. Frank<sup>35</sup>, C. Frei<sup>35</sup>, M. Frosini<sup>17,f</sup>, S. Furcas<sup>20</sup>, A. Gallas Torreira<sup>34</sup>,
D. Galli<sup>14,c</sup>, M. Gandelman<sup>2</sup>, P. Gandini<sup>52</sup>, Y. Gao<sup>3</sup>, J-C. Garnier<sup>35</sup>, J. Garofoli<sup>53</sup>,
J. Garra Tico<sup>44</sup>, L. Garrido<sup>33</sup>, C. Gaspar<sup>35</sup>, R. Gauld<sup>52</sup>, E. Gersabeck<sup>11</sup>, M. Gersabeck<sup>35</sup>,
T. Gershon<sup>45,35</sup>, Ph. Ghez<sup>4</sup>, V. Gibson<sup>44</sup>, V.V. Gligorov<sup>35</sup>, C. Göbel<sup>54</sup>, D. Golubkov<sup>28</sup>,
A. Golutvin<sup>50,28,35</sup>, A. Gomes<sup>2</sup>, H. Gordon<sup>52</sup>, M. Grabalosa Gándara<sup>33</sup>, R. Graciani Diaz<sup>33</sup>,
L.A. Granado Cardoso<sup>35</sup>, E. Graugés<sup>33</sup>, G. Graziani<sup>17</sup>, A. Grecu<sup>26</sup>, E. Greening<sup>52</sup>, S. Gregson<sup>44</sup>,
O. Grünberg<sup>55</sup>, B. Gui<sup>53</sup>, E. Gushchin<sup>30</sup>, Yu. Guz<sup>32</sup>, T. Gys<sup>35</sup>, C. Hadjivasiliou<sup>53</sup>, G. Haefeli<sup>36</sup>,
C. Haen<sup>35</sup>, S.C. Haines<sup>44</sup>, S. Hall<sup>50</sup>, T. Hampson<sup>43</sup>, S. Hansmann-Menzemer<sup>11</sup>, N. Harnew<sup>52</sup>,
S.T. Harnew<sup>43</sup>, J. Harrison<sup>51</sup>, P.F. Harrison<sup>45</sup>, T. Hartmann<sup>55</sup>, J. He<sup>7</sup>, V. Heijne<sup>38</sup>,
K. Hennessy<sup>49</sup>, P. Henrard<sup>5</sup>, J.A. Hernando Morata<sup>34</sup>, E. van Herwijnen<sup>35</sup>, E. Hicks<sup>49</sup>, D. Hill<sup>52</sup>,
M. Hoballah<sup>5</sup>, P. Hopchev<sup>4</sup>, W. Hulsbergen<sup>38</sup>, P. Hunt<sup>52</sup>, T. Huse<sup>49</sup>, N. Hussain<sup>52</sup>, R.S. Huston<sup>12</sup>,
D. Hutchcroft<sup>49</sup>, D. Hynds<sup>48</sup>, V. Iakovenko<sup>41</sup>, P. Ilten<sup>12</sup>, J. Imong<sup>43</sup>, R. Jacobsson<sup>35</sup>, A. Jaeger<sup>11</sup>,
M. Jahjah Hussein<sup>5</sup>, E. Jans<sup>38</sup>, F. Jansen<sup>38</sup>, P. Jaton<sup>36</sup>, B. Jean-Marie<sup>7</sup>, F. Jing<sup>3</sup>, M. John<sup>52</sup>,
D. Johnson<sup>52</sup>, C.R. Jones<sup>44</sup>, B. Jost<sup>35</sup>, M. Kaballo<sup>9</sup>, S. Kandybei<sup>40</sup>, M. Karacson<sup>35</sup>,
T.M. Karbach<sup>9</sup>, J. Keaveney<sup>12</sup>, I.R. Kenyon<sup>42</sup>, U. Kerzel<sup>35</sup>, T. Ketel<sup>39</sup>, A. Keune<sup>36</sup>, B. Khanji<sup>20</sup>,
Y.M. Kim<sup>47</sup>, O. Kochebina<sup>7</sup>, V. Komarov<sup>36,29</sup>, R.F. Koopman<sup>39</sup>, P. Koppenburg<sup>38</sup>, M. Korolev<sup>29</sup>,
```

- A. Kozlinskiy³⁸, L. Kravchuk³⁰, K. Kreplin¹¹, M. Kreps⁴⁵, G. Krocker¹¹, P. Krokovny³¹,
- F. Kruse⁹, M. Kucharczyk^{20,23,j}, V. Kudryavtsev³¹, T. Kvaratskheliya^{28,35}, V.N. La Thi³⁶,
- D. Lacarrere³⁵, G. Lafferty⁵¹, A. Lai¹⁵, D. Lambert⁴⁷, R.W. Lambert³⁹, E. Lanciotti³⁵,
- G. Lanfranchi^{18,35}, C. Langenbruch³⁵, T. Latham⁴⁵, C. Lazzeroni⁴², R. Le Gac⁶,
- J. van Leerdam³⁸, J.-P. Lees⁴, R. Lefèvre⁵, A. Leflat^{29,35}, J. Lefrançois⁷, O. Leroy⁶, T. Lesiak²³,
- Y. Li³, L. Li Gioi⁵, M. Liles⁴⁹, R. Lindner³⁵, C. Linn¹¹, B. Liu³, G. Liu³⁵, J. von Loeben²⁰,
- J.H. Lopes², E. Lopez Asamar³³, N. Lopez-March³⁶, H. Lu³, J. Luisier³⁶, A. Mac Raighne⁴⁸,
- F. Machefert⁷, I.V. Machikhiliyan^{4,28}, F. Maciuc²⁶, O. Maev^{27,35}, J. Magnin¹, M. Maino²⁰,
- S. Malde⁵², G. Manca^{15,d}, G. Mancinelli⁶, N. Mangiafave⁴⁴, U. Marconi¹⁴, R. Märki³⁶,
- J. Marks¹¹, G. Martellotti²², A. Martens⁸, L. Martin⁵², A. Martín Sánchez⁷, M. Martinelli³⁸,
- D. Martinez Santos³⁵, A. Massafferri¹, Z. Mathe³⁵, C. Matteuzzi²⁰, M. Matveev²⁷, E. Maurice⁶,
- A. Mazurov^{16,30,35}, J. McCarthy⁴², G. McGregor⁵¹, R. McNulty¹², M. Meissner¹¹, M. Merk³⁸,
- J. Merkel⁹, D.A. Milanes¹³, M.-N. Minard⁴, J. Molina Rodriguez⁵⁴, S. Monteil⁵, D. Moran⁵¹,
- P. Morawski²³, R. Mountain⁵³, I. Mous³⁸, F. Muheim⁴⁷, K. Müller³⁷, R. Muresan²⁶, B. Muryn²⁴,
- B. Muster³⁶, J. Mylroie-Smith⁴⁹, P. Naik⁴³, T. Nakada³⁶, R. Nandakumar⁴⁶, I. Nasteva¹,
- M. Needham⁴⁷, N. Neufeld³⁵, A.D. Nguyen³⁶, C. Nguyen-Mau^{36,o}, M. Nicol⁷, V. Niess⁵,
- N. Nikitin²⁹, T. Nikodem¹¹, A. Nomerotski^{52,35}, A. Novoselov³², A. Oblakowska-Mucha²⁴,
- V. Obraztsov³², S. Oggero³⁸, S. Ogilvy⁴⁸, O. Okhrimenko⁴¹, R. Oldeman^{15,d,35}, M. Orlandea²⁶,
- J.M. Otalora Goicochea², P. Owen⁵⁰, B.K. Pal⁵³, A. Palano^{13,b}, M. Palutan¹⁸, J. Panman³⁵,
- A. Papanestis⁴⁶, M. Pappagallo⁴⁸, C. Parkes⁵¹, C.J. Parkinson⁵⁰, G. Passaleva¹⁷, G.D. Patel⁴⁹,
- M. Patel⁵⁰, G.N. Patrick⁴⁶, C. Patrignani^{19,i}, C. Pavel-Nicorescu²⁶, A. Pazos Alvarez³⁴,
- A. Pellegrino³⁸, G. Penso^{22,l}, M. Pepe Altarelli³⁵, S. Perazzini^{14,c}, D.L. Perego^{20,j},
- E. Perez Trigo³⁴, A. Pérez-Calero Yzquierdo³³, P. Perret⁵, M. Perrin-Terrin⁶, G. Pessina²⁰,
- K. Petridis⁵⁰, A. Petrolini^{19,i}, A. Phan⁵³, E. Picatoste Olloqui³³, B. Pie Valls³³, B. Pietrzyk⁴,
- T. Pilař⁴⁵, D. Pinci²², S. Playfer⁴⁷, M. Plo Casasus³⁴, F. Polci⁸, G. Polok²³, A. Poluektov^{45,31},
- E. Polycarpo², D. Popov¹⁰, B. Popovici²⁶, C. Potterat³³, A. Powell⁵², J. Prisciandaro³⁶,
- V. Pugatch⁴¹, A. Puig Navarro³⁶, W. Qian³, J.H. Rademacker⁴³, B. Rakotomiaramanana³⁶,
- $\rm M.S.~Rangel^2,\,I.~Raniuk^{40},\,N.~Rauschmayr^{35},\,G.~Raven^{39},\,S.~Redford^{52},\,M.M.~Reid^{45},$
- A.C. dos Reis¹, S. Ricciardi⁴⁶, A. Richards⁵⁰, K. Rinnert⁴⁹, V. Rives Molina³³,
- D.A. Ro
a Romero⁵, P. Robbe⁷, E. Rodrigues^{48,51}, P. Rodriguez Perez³⁴, G.J. Rogers⁴⁴,
- S. Roiser³⁵, V. Romanovsky³², A. Romero Vidal³⁴, J. Rouvinet³⁶, T. Ruf³⁵, H. Ruiz³³,
- G. Sabatino^{21,k}, J.J. Saborido Silva³⁴, N. Sagidova²⁷, P. Sail⁴⁸, B. Saitta^{15,d}, C. Salzmann³⁷,
- B. Sanmartin Sedes³⁴, M. Sannino^{19,i}, R. Santacesaria²², C. Santamarina Rios³⁴, R. Santinelli³⁵,
- E. Santovetti^{21,k}, M. Sapunov⁶, A. Sarti^{18,l}, C. Satriano^{22,m}, A. Satta²¹, M. Savrie^{16,e},
- P. Schaack⁵⁰, M. Schiller³⁹, H. Schindler³⁵, S. Schleich⁹, M. Schlupp⁹, M. Schmelling¹⁰,
- B. Schmidt³⁵, O. Schneider³⁶, A. Schopper³⁵, M.-H. Schune⁷, R. Schwemmer³⁵, B. Sciascia¹⁸,
- A. Sciubba^{18,l}, M. Seco³⁴, A. Semennikov²⁸, K. Senderowska²⁴, I. Sepp⁵⁰, N. Serra³⁷, J. Serrano⁶,
- P. Seyfert¹¹, M. Shapkin³², I. Shapoval^{40,35}, P. Shatalov²⁸, Y. Shcheglov²⁷, T. Shears^{49,35},
- L. Shekhtman³¹, O. Shevchenko⁴⁰, V. Shevchenko²⁸, A. Shires⁵⁰, R. Silva Coutinho⁴⁵,
- T. Skwarnicki⁵³, N.A. Smith⁴⁹, E. Smith^{52,46}, M. Smith⁵¹, K. Sobczak⁵, F.J.P. Soler⁴⁸,
- A. Solomin⁴³, F. Soomro^{18,35}, D. Souza⁴³, B. Souza De Paula², B. Spaan⁹, A. Sparkes⁴⁷,
- P. Spradlin⁴⁸, F. Stagni³⁵, S. Stahl¹¹, O. Steinkamp³⁷, S. Stoica²⁶, S. Stone⁵³, B. Storaci³⁸,
- M. Straticiuc²⁶, U. Straumann³⁷, V.K. Subbiah³⁵, S. Swientek⁹, M. Szczekowski²⁵,
- P. Szczypka^{36,35}, T. Szumlak²⁴, S. T'Jampens⁴, M. Teklishyn⁷, E. Teodorescu²⁶, F. Teubert³⁵,
- C. Thomas⁵², E. Thomas³⁵, J. van Tilburg¹¹, V. Tisserand⁴, M. Tobin³⁷, S. Tolk³⁹,
- S. Topp-Joergensen⁵², N. Torr⁵², E. Tournefier^{4,50}, S. Tourneur³⁶, M.T. Tran³⁶,
- A. Tsaregorodtsev⁶, N. Tuning³⁸, M. Ubeda Garcia³⁵, A. Ukleja²⁵, D. Urner⁵¹, U. Uwer¹¹,
- V. Vagnoni¹⁴, G. Valenti¹⁴, R. Vazquez Gomez³³, P. Vazquez Regueiro³⁴, S. Vecchi¹⁶,

- J.J. Velthuis⁴³, M. Veltri^{17,g}, G. Veneziano³⁶, M. Vesterinen³⁵, B. Viaud⁷, I. Videau⁷, D. Vieira²,
- X. Vilasis-Cardona 33,n, J. Visniakov 4, A. Vollhardt 7, D. Volyanskyy 10, D. Voong 43,
- A. Vorobyev²⁷, V. Vorobyev³¹, H. Voss¹⁰, C. Voß⁵⁵, R. Waldi⁵⁵, R. Wallace¹², S. Wandernoth¹¹,
- J. Wang⁵³, D.R. Ward⁴⁴, N.K. Watson⁴², A.D. Webber⁵¹, D. Websdale⁵⁰, M. Whitehead⁴⁵,
- J. Wicht³⁵, D. Wiedner¹¹, L. Wiggers³⁸, G. Wilkinson⁵², M.P. Williams^{45,46}, M. Williams^{50,p},
- F.F. Wilson⁴⁶, J. Wishahi⁹, M. Witek^{23,35}, W. Witzeling³⁵, S.A. Wotton⁴⁴, S. Wright⁴⁴, S. Wu³,
- K. Wyllie³⁵, Y. Xie⁴⁷, F. Xing⁵², Z. Xing⁵³, Z. Yang³, R. Young⁴⁷, X. Yuan³, O. Yushchenko³²,
- M. Zangoli¹⁴, M. Zavertyaev^{10,a}, F. Zhang³, L. Zhang⁵³, W.C. Zhang¹², Y. Zhang³,
- A. Zhelezov¹¹, L. Zhong³, A. Zvyagin³⁵
 - 1 Centro Brasileiro de Pesquisas Físicas (CBPF), Rio de Janeiro, Brazil
 - ² Universidade Federal do Rio de Janeiro (UFRJ), Rio de Janeiro, Brazil
 - ³ Center for High Energy Physics, Tsinghua University, Beijing, China
 - ⁴ LAPP, Université de Savoie, CNRS/IN2P3, Annecy-Le-Vieux, France
 - ⁵ Clermont Université, Université Blaise Pascal, CNRS/IN2P3, LPC, Clermont-Ferrand, France
 - ⁶ CPPM, Aix-Marseille Université, CNRS/IN2P3, Marseille, France
 - ⁷ LAL, Université Paris-Sud, CNRS/IN2P3, Orsay, France
 - ⁸ LPNHE, Université Pierre et Marie Curie, Université Paris Diderot, CNRS/IN2P3, Paris, France
 - ⁹ Fakultät Physik, Technische Universität Dortmund, Dortmund, Germany
 - ¹⁰ Max-Planck-Institut für Kernphysik (MPIK), Heidelberg, Germany
 - ¹¹ Physikalisches Institut, Ruprecht-Karls-Universität Heidelberg, Heidelberg, Germany
 - ¹² School of Physics, University College Dublin, Dublin, Ireland
 - ¹³ Sezione INFN di Bari, Bari, Italy
 - ¹⁴ Sezione INFN di Bologna, Bologna, Italy
 - ¹⁵ Sezione INFN di Cagliari, Cagliari, Italy
 - ¹⁶ Sezione INFN di Ferrara, Ferrara, Italy
 - ¹⁷ Sezione INFN di Firenze, Firenze, Italy
 - ¹⁸ Laboratori Nazionali dell'INFN di Frascati, Frascati, Italy
 - ¹⁹ Sezione INFN di Genova, Genova, Italy
 - ²⁰ Sezione INFN di Milano Bicocca, Milano, Italy
 - ²¹ Sezione INFN di Roma Tor Vergata, Roma, Italy
 - ²² Sezione INFN di Roma La Sapienza, Roma, Italy
 - ²³ Henryk Niewodniczanski Institute of Nuclear Physics Polish Academy of Sciences, Kraków, Poland
 - ²⁴ AGH University of Science and Technology, Kraków, Poland
 - ²⁵ National Center for Nuclear Research (NCBJ), Warsaw, Poland
 - Horia Hulubei National Institute of Physics and Nuclear Engineering, Bucharest-Magurele, Romania
 - ²⁷ Petersburg Nuclear Physics Institute (PNPI), Gatchina, Russia
 - ²⁸ Institute of Theoretical and Experimental Physics (ITEP), Moscow, Russia
 - ²⁹ Institute of Nuclear Physics, Moscow State University (SINP MSU), Moscow, Russia
 - ³⁰ Institute for Nuclear Research of the Russian Academy of Sciences (INR RAN), Moscow, Russia
 - Budker Institute of Nuclear Physics (SB RAS) and Novosibirsk State University, Novosibirsk, Russia
 - ³² Institute for High Energy Physics (IHEP), Protvino, Russia
 - ³³ Universitat de Barcelona, Barcelona, Spain
 - ³⁴ Universidad de Santiago de Compostela, Santiago de Compostela, Spain
 - ³⁵ European Organization for Nuclear Research (CERN), Geneva, Switzerland
 - Ecole Polytechnique Fédérale de Lausanne (EPFL), Lausanne, Switzerland
 - ³⁷ Physik-Institut, Universität Zürich, Zürich, Switzerland
 - ³⁸ Nikhef National Institute for Subatomic Physics, Amsterdam, The Netherlands
 - Nikhef National Institute for Subatomic Physics and VU University Amsterdam, Amsterdam, The Netherlands

- ⁴⁰ NSC Kharkiv Institute of Physics and Technology (NSC KIPT), Kharkiv, Ukraine
- ⁴¹ Institute for Nuclear Research of the National Academy of Sciences (KINR), Kyiv, Ukraine
- ⁴² University of Birmingham, Birmingham, United Kingdom
- ⁴³ H.H. Wills Physics Laboratory, University of Bristol, Bristol, United Kingdom
- 44 Cavendish Laboratory, University of Cambridge, Cambridge, United Kingdom
- ⁴⁵ Department of Physics, University of Warwick, Coventry, United Kingdom
- ⁴⁶ STFC Rutherford Appleton Laboratory, Didcot, United Kingdom
- ⁴⁷ School of Physics and Astronomy, University of Edinburgh, Edinburgh, United Kingdom
- ⁴⁸ School of Physics and Astronomy, University of Glasgow, Glasgow, United Kingdom
- ⁴⁹ Oliver Lodge Laboratory, University of Liverpool, Liverpool, United Kingdom
- ⁵⁰ Imperial College London, London, United Kingdom
- ⁵¹ School of Physics and Astronomy, University of Manchester, Manchester, United Kingdom
- ⁵² Department of Physics, University of Oxford, Oxford, United Kingdom
- ⁵³ Syracuse University, Syracuse, NY, United States
- Pontifícia Universidade Católica do Rio de Janeiro (PUC-Rio), Rio de Janeiro, Brazil, associated to²
- ⁵⁵ Institut für Physik, Universität Rostock, Rostock, Germany, associated to ¹¹
- ^a P.N. Lebedev Physical Institute, Russian Academy of Science (LPI RAS), Moscow, Russia
- ^b Università di Bari, Bari, Italy
- ^c Università di Bologna, Bologna, Italy
- ^d Università di Cagliari, Cagliari, Italy
- ^e Università di Ferrara, Ferrara, Italy
- f Università di Firenze, Firenze, Italy
- ^g Università di Urbino, Urbino, Italy
- ^h Università di Modena e Reggio Emilia, Modena, Italy
- ⁱ Università di Genova, Genova, Italy
- ^j Università di Milano Bicocca, Milano, Italy
- ^k Università di Roma Tor Vergata, Roma, Italy
- ¹ Università di Roma La Sapienza, Roma, Italy
- m Università della Basilicata, Potenza, Italy
- ⁿ LIFAELS, La Salle, Universitat Ramon Llull, Barcelona, Spain
- O Hanoi University of Science, Hanoi, Viet Nam
- ^p Massachusetts Institute of Technology, Cambridge, MA, United States